STATE OF UTAH DIVISION OF WATER QUALITY DEPARTMENT OF ENVIRONMENTAL QUALITY SALT LAKE CITY, UTAH

UTAH POLLUTANT DISCHARGE ELIMINATION SYSTEM (UPDES) PERMITS

Major Municipal Permit No. UT0020222 Biosolids Permit No. UTL020222 Storm Water Permit No. UTR000000

In compliance with provisions of the Utah Water Quality Act, Title 19, Chapter 5, Utah Code Annotated ("UCA") 1953, as amended (the "Act"),

PITMAN FAMILY FARMS, INC

is hereby authorized to discharge from its wastewater treatment facility to receiving waters named San Pitch River

to dispose of biosolids,

and to discharge storm water,

in accordance with specific limitations, outfalls, and other conditions set forth herein.

This modified permit became effective on January 6, 2020

This permit expires at midnight on September 30, 2022.

Signed this 6th day of January, 2020.

Erica Brown Gaddis, PhD

Director

DWQ-2019-019721

Table of Contents

Outline	Page Number
I. DISCHARGE LIMITATIONS AND REPORTING REQUIREMENTS	
A. Description of Discharge Points	
B. Narrative Standard	
C. Specific Limitations and Self-Monitoring Requirements	
D. Reporting of Monitoring Results	
II. INDUSTRIAL PRETREATMENT PROGRAM	
A. Definitions	
B. Self-Monitoring and Reporting Requirements	9
C. Industrial Wastes	
D. General and Specific Prohibitions	
E. Significant Industrial Users Discharging to the POTW	12
F. Change of Conditions	
G. Legal Action	13
H. Local Limits	
III. BIOSOLIDS REQUIREMENTS	14
A. Biosolids Treatment and Disposal	14
B. Specific Limitations and Monitoring Requirements	
C. Management Practices of Biosolids	
D. Special Conditions on Biosolids Storage	
E. Representative Sampling	
F. Reporting of Monitoring Results	
G. Additional Record Keeping Requirements Specific to Biosolids	
IV. STORM WATER REQUIREMENTS	
A. Coverage of This Section	
B. Prohibition of Non-Storm Water Discharges	
C. Storm Water Pollution Prevention Plan Requirements	
D. Monitoring and Reporting Requirements	
V. MONITORING, RECORDING & GENERAL REPORTING REQUIRE	
A. Representative Sampling	
B. Monitoring Procedures	
C. Penalties for Tampering	
D. Compliance Schedules	
E. Additional Monitoring by the Permittee	
F. Records Contents	29
H. Twenty-four Hour Notice of Noncompliance Reporting	
• • • • • • • • • • • • • • • • • • • •	
I. Other Noncompliance Reporting	
VI. COMPLIANCE RESPONSIBILITIES	
A. Duty to Comply	
B. Penalties for Violations of Permit Conditions	
C. Need to Halt or Reduce Activity not a Defense	
D. Duty to Mitigate	
E. Proper Operation and Maintenance	
F. Removed Substances	
G. Bypass of Treatment Facilities	
H. Upset Conditions	
VII. GENERAL REQUIREMENTS	
A Planned Changes	

DISCHARGE PERMIT NO. UT0020222 BIOSOLIDS PERMIT NO. UTL-0020222

В.	Anticipated Noncompliance	35
	Permit Actions	
D.	Duty to Reapply	35
	Duty to Provide Information	
	Other Information	
G.	Signatory Requirements	35
	Penalties for Falsification of Reports	
	Availability of Reports	
	Oil and Hazardous Substance Liability	
	Property Rights	
	Severability	
	Transfers	
N.	State or Federal Laws	37
O.	Water Quality - Reopener Provision	37
	Biosolids – Reopener Provision	
Q.	Toxicity Limitation - Reopener Provision	37
R.	Storm Water-Reopener Provision	38
	DEFINITIONS	
A.	Wastewater	39
	Biosolids	
C.	Storm Water	42

I. DISCHARGE LIMITATIONS AND REPORTING REQUIREMENTS

A. <u>Description of Discharge Points</u>. The authorization to discharge wastewater provided under this part is limited to those outfalls specifically designated below as discharge locations. Discharges at any location not authorized under a UPDES permit are violations of the *Act* and may be subject to penalties under the *Act*. Knowingly discharging from an unauthorized location or failing to report an unauthorized discharge may be subject to criminal penalties as provided under the *Act*.

Outfall Number 001 Location of Discharge Outfall

An 18" underground pipe runs southeast from the treatment plant and discharges through a diffuser into the San Pitch River at latitude 39°30'52" and longitude 111°35'10".

B. Narrative Standard. It shall be unlawful, and a violation of this permit, for the permittee to discharge or place any waste or other substance in such a way as will be or may become offensive such as unnatural deposits, floating debris, oil, scum, or other nuisances such as color, odor or taste, or cause conditions which produce undesirable aquatic life or which produce objectionable tastes in edible aquatic organisms; or result in concentrations or combinations of substances which produce undesirable physiological responses in desirable resident fish, or other desirable aquatic life, or undesirable human health effects, as determined by a bioassay or other tests performed in accordance with standard procedures.

C. Specific Limitations and Self-Monitoring Requirements.

- 1. Effective immediately, and lasting through the life of this permit, there shall be no acute toxicity in the non-irrigation season and no chronic toxicity in the irrigation season at Outfall 001 as defined in *Part VIII*, and determined by test procedures described in *Part I. C.3 a & b* of this permit.
- 2. Effective immediately and lasting the duration of this permit, the permittee is authorized to discharge from Outfall 001. Such discharges shall be limited and monitored by the permittee as specified below:

PART I DISCHARGE PERMIT NO. UT0020222 WASTEWATER

	Effluent Limitations *a				
Parameter	Maximum	Maximum	Yearly	Daily	D 11 34 1
	Monthly	Weekly	Average	Minimum	Daily Maximum
Total Flow	Avg 1.1	Avg 			
BOD ₅ , mg/L					
BOD ₅ , Mig/E	25	35			
Removal	85				
TSS, mg/L	25	35			
TSS Min. % Removal	85				
Dissolved Oxygen,				5.5	
mg/L				3.3	
Total Ammonia (as					
N), mg/L	4.0				22.7
Summer (Jul-Sep)	4.2				23.7
Fall (Oct-Dec)	12.5 24.2				35.0 75.2
Winter (Jan-Mar) Spring (Apr-Jun)	5.3				26.0
1	3.3				20.0
TRC, mg/L	0.017				0.030
Spring Summer	0.017 0.016				0.030
Fall	0.016				0.029
Winter	0.115				0.206
E. coli, No./100mL	126	157			0.200
WET, Acute	120	137			
Biomonitoring					LC ₅₀ > 100%
(Non-irrigation					effluent
season)					
WET, Chronic					
Biomonitoring					IC ₂₅ > 63% effluent
(Irrigation season)					
Oil & Grease, mg/L					10.0
pH, Standard Units				6.5	9
Arsenic	0.299				0.439
Copper	0.038				0.052
Nickel	0.213				1.57
TDS, mg/L					1200
Interim Total					
Phosphorous, mg/L					
(Effective January 1,			10.0		
2020 – December					
31, 2020)					
Final Total					
Phosphorous, mg/L,			1.0		
(Effective January 1,			1.0		
2021)					

Self-Monitoring and Reporting Requirements *a				
Parameter	Frequency	Sample Type	Units	
Total Flow *b, *c	Continuous	Recorder	MGD	
BOD ₅ , Influent *d	2 X weekly	Composite	mg/L	
Effluent	2 X weekly	Composite	mg/L	
TSS, Influent *d	2 X weekly	Composite	mg/L	
Effluent	2 X weekly	Composite	mg/L	
E. Coli	2 X weekly	Grab	No./100mL	
рН	2 X weekly	Grab	SU	
Total Ammonia (as N)	2 X weekly	Composite	mg/L	
DO	2 X weekly	Grab	mg/L	
WET – Biomonitoring *f Ceriodaphnia - Acute Ceriodaphnia - Chronic Fathead Minnows - Acute	2 X per irrigation and non- irrigation season, once per quarter in each season Oct, Nov, Dec, Jan, Feb, Mar Apr, May, June, Jul, Aug, Sept Oct, Nov, Dec, Jan, Feb, Mar	Composite Composite Composite	Pass/Fail Pass/Fail Pass/Fail	
Fathead Minnows - Chronic	Apr, May, June, Jul, Aug, Sept	Composite	Pass/Fail	
TRC, mg/L,	2 X weekly	Grab	mg/L	
Oil & Grease *e	Monthly	Grab	mg/L	
Orthophosphate, (as P) Effluent	Monthly	Composite	mg/L	
Phosphorus, Total Influent Effluent	Monthly Monthly	Composite Composite	mg/L mg/L	
Total Kjeldahl Nitrogen, TKN (as N) Influent Effluent	Monthly Monthly	Composite Composite	mg/L mg/L	
Nitrate, NO3	Monthly	Composite	mg/L	
Nitrite, NO2	Monthly	Composite	mg/L	
TDS, mg/L	Monthly	Composite	mg/L	
Temperature	Monthly	Composite	degrees F	
Metals, Influent Effluent	Quarterly Monthly	Composite Composite	mg/L mg/L	
Phosphorus, Total	Annually	Calculated	mg/L	

^{*}a See Definitions, *Part VIII*, for definition of terms.

^{*}b Flow measurements of influent/effluent volume shall be made in such a manner that the permittee can affirmatively demonstrate that representative values are being obtained.

^{*}c If the rate of discharge is controlled, the rate and duration of discharge shall be reported.

^{*}d In addition to monitoring the final discharge, influent samples shall be taken and analyzed for this constituent at the same frequency as required for this constituent in the discharge.

- *e Oil & Grease sampled when sheen is present or visible. If no sheen is present or visible, report NA.
- *f WET testing shall occur four times a year. Two times during the irrigation season and twice during the non-irrigation season with a sample being taken once per quarter in each season. Acute WET testing shall be conducted during the non-irrigation season and chronic WET testing biomonitoring during the irrigation season. Both species shall be used during each biomonitoring event.

3. Acute/Chronic Whole Effluent Toxicity (WET) Testing.

a. Whole Effluent Testing – Acute Toxicity. Effective immediately the permittee shall conduct quarterly acute static renewal toxicity tests on a composite sample of the final effluent during the non-irrigation season (October through March). The sample shall be collected at outfall 001.

The monitoring frequency for acute tests shall be seasonal unless a sample is found to be acutely toxic during a routine test. If that occurs, the monitoring frequency shall become weekly (See *Part I.C.3.b Accelerated Testing*). Samples shall be collected on a two day progression; i.e., if the first sample is on a Monday, during the next sampling period, the sampling shall begin on a Wednesday, etc.

The static renewal acute toxicity tests shall be conducted in general accordance with the procedures set out in the latest revision of *Methods for Measuring the Acute Toxicity of Effluents and Receiving Waters to Freshwater and Marine Organisms*, 5th *Edition*, (EPA 821/R/02/012), October 2002, as per 40 CFR 136.3(a) TABLE 1A-LIST OF APPROVED BIOLOGICAL METHODS. The permittee shall conduct the 48-hour static renewal toxicity test using Ceriodaphnia dubia and the acute 96-hour static renewal toxicity test using Pimephales promelas (fathead minnow).

Acute toxicity occurs when 50 percent or more mortality is observed for either species at any effluent concentration (lethal concentration or LC_{50}). Mortality in the control must simultaneously be 10 percent or less for the results to be considered valid. If more than 10 percent control mortality occurs, the test shall be repeated until satisfactory control mortality is achieved.

If the permit contains a total residual chlorine limitation greater than 0.20 mg/L, the permittee may request from the Director approval to de-chlorinate the sample, or collect the sample prior to chlorination.

Quarterly test results shall be reported along with the Discharge Monitoring Report (DMR) submitted for the end of the reporting calendar quarter during the non-irrigation season e.g., biomonitoring results for the calendar quarter ending December 31 shall be reported with the DMR due January 28, and the quarter ending March 31 shall be reported with the DMR due April 28. All test results shall be reported along with the DMR submitted for that reporting period. The format for the report shall be consistent with the latest revision of the *Region VIII Guidance for Acute Whole Effluent Reporting* and shall include all chemical and physical data as specified.

If the results for a minimum of ten consecutive tests indicate no acute toxicity, the permittee may request a reduction to one species. The Director may approve,

PART I DISCHARGE PERMIT NO. UT0020222 WASTEWATER

partially approve, or deny the request based on results and other available information. If approval is given, the modification will take place without a public notice.

b. Whole Effluent Testing – Chronic Toxicity. Effective immediately, the permittee shall quarterly, conduct chronic short-term toxicity tests on a composite sample of the final effluent during the irrigation season. The sample shall be collected at outfall 001.

The monitoring frequency shall be seasonally. Samples shall be collected on a two-day progression; i.e., if the first sample is on a Monday, during the next sampling period, sampling shall be on a Wednesday. If chronic toxicity is detected, the test shall be repeated in less than four weeks from the date the initial sample was taken. The need for any additional samples, and/or a Toxicity Reduction Evaluation (TRE), see *Part I.C.4.c*, shall be determined by the Director. If the second test shows no chronic toxicity, routine monitoring shall be resumed.

The chronic toxicity tests shall be conducted in general accordance with the procedures set out in the latest revision of *Short-Term Methods for Estimating the Chronic Toxicity of Effluents and Receiving Water to Freshwater Organisms, 4th Edition, (EPA 821/R-02-13), October 2002 as per 40 CFR 136.3(a) TABLE 1A-LIST OF APPROVED BIOLOGICAL METHODS. Test species shall consist of Ceriodaphnia dubia and Pimephales promelas (fathead minnow).*

Chronic toxicity occurs when the IC_{25} is less than 63 percent effluent. A five dilution test is required to determine the IC_{25} . If any of the acceptable control performance criteria are not met, the test shall be considered invalid. IC_{25} is the inhibition concentration of toxicant (given in % effluent) that would cause a 25% reduction in mean young per female, or a 25% reduction in overall growth for the test population.

Quarterly test results shall be reported along with the Discharge Monitoring Report (DMR) submitted for the end of the reporting calendar quarter during the irrigation season (April through September). The biomonitoring results for the calendar quarter ending June 30 shall be reported with the DMR due July 28, and the quarter ending September 31 shall be reported with the DMR due October 28. All test results shall be reported along with the DMR submitted for that reporting period. The format for the report shall be consistent with the latest revision of the *Region VIII Guidance for Chronic Whole Effluent Reporting* and shall include all the physical testing as specified.

If the results for a minimum of ten consecutive tests indicate no chronic toxicity, the permittee may request a reduction to one species. The Director may approve, partially approve, or deny the request based on results and other available information. If approval is given, the modification will take place without a public notice.

The current Utah whole effluent toxicity (WET) policy is in the process of being updated and revised to assure its consistency with the Environmental Protection Agency's national and regional WET policy. When said revised WET policy has been finalized and officially adopted, this permit will be reopened and modified to incorporate satisfactory follow-up chronic toxicity language (chronic pattern of

toxicity, PTI and/or TIE/TRE, etc.) without a public notice, as warranted and appropriate.

- c. Accelerated Testing. When <u>acute</u> toxicity is indicated during routine biomonitoring as specified in this permit, the permittee shall notify the Director in writing within five (5) days after becoming aware of the test result. The permittee shall perform an accelerated schedule of biomonitoring to establish whether a pattern of toxicity exists. Accelerated testing will begin within seven (7) days after the permittee becomes aware of the test result. Accelerated testing shall be conducted as specified under *Part I.C.3.c*, *Pattern of Toxicity*. If the accelerated testing demonstrates no pattern of toxicity, routine monitoring shall be resumed.
- d. *Pattern of Toxicity*. A pattern of toxicity is defined by the results of a series of up to five (5) biomonitoring tests pursuant to the accelerated testing requirements using 100 percent effluent on the single species found to be more sensitive, once every week for up to five (5) consecutive weeks.

If two (2) consecutive tests (not including the scheduled quarterly or monthly test which triggered the search for a pattern of toxicity) do not result in acute toxicity, no further accelerated testing will be required and no pattern of toxicity will be found to exist. The permittee will provide written verification to the Director within five (5) days, and resume routine monitoring.

A pattern of toxicity is established if one of the following occurs:

- (1) If two (2) consecutive test results (not including the scheduled quarterly or monthly test, which triggered the search for a pattern of toxicity) indicate acute toxicity, this constitutes an established pattern of toxicity.
- (2) If consecutive tests continue to yield differing results each time, the permittee will be required to conduct up to a maximum of five (5) acute tests (not including the scheduled quarterly or monthly test which triggered the search for a pattern of toxicity). If three out of five test results indicate acute toxicity, this will constitute an established pattern of toxicity.
- e. Preliminary Toxicity Investigation.
 - (1) When a pattern of toxicity is detected the permittee will notify the Director in writing within five (5) days and begin an evaluation of the possible causes of the toxicity. The permittee will have fifteen (15) working days from demonstration of the pattern to complete a Preliminary Toxicity Investigation (PTI) and submit a written report of the results to the Director. The PTI may include, but is not limited to, additional chemical and biological monitoring, examination of pretreatment program records, examination of discharge monitoring reports, a thorough review of the testing protocol, evaluation of treatment processes and chemical use, inspection of material storage and transfer areas to determine if a spill may have occurred, and similar procedures.
 - (2) If the PTI identifies a probable toxicant and/or a probable source of toxicity the permittee shall submit, as part of its final results written notification of that effect to the Director. Within thirty (30) days of completing the PTI the permittee shall submit for approval a control program to control effluent toxicity and shall proceed to implement such a plan within seven (7) days

following approval. The control program, as submitted to or revised by the Director, may be incorporated into the permit.

- (3) If no probable explanation for toxicity is identified in the PTI, the permittee shall notify the Director as part of its final report, along with a schedule for conducting a Phase I Toxicity Reduction Evaluation (TRE) (See *Part I.C.*, *Toxicity Reduction Evaluation*).
- (4) If toxicity spontaneously disappears during the PTI, the permittee shall submit written notification to that effect to the Director.
- f. Toxicity Reduction Evaluation (TRE). If toxicity is detected during the life of this permit and it is determined by the Director that a TRE is necessary, the permittee shall be so notified and shall initiate a TRE immediately thereafter. The purpose of the TRE will be to establish the cause of toxicity, locate the source(s) of the toxicity, and control or provide treatment for the toxicity.

A TRE may include but is not limited to one, all, or a combination of the following:

- (1) Phase I Toxicity Characterization
- (2) Phase II Toxicity Identification Procedures
- (3) Phase III Toxicity Control Procedures
- (4) Any other appropriate procedures for toxicity source elimination and control.

If the TRE establishes that the toxicity cannot be immediately eliminated, the permittee shall submit a proposed compliance plan to the Director. The plan shall include the proposed approach to control toxicity and a proposed compliance schedule for achieving control. If the approach and schedule are acceptable to the Director, this permit may be reopened and modified.

If the TRE shows that the toxicity is caused by a toxicant(s) that may be controlled with specific numerical limitations, the permittee may:

- (a) Submit an alternative control program for compliance with the numerical requirements.
- (b) If necessary, provide a modified biomonitoring protocol, which compensates for the pollutant(s) being controlled numerically.

If acceptable to the Director, this permit may be reopened and modified to incorporate any additional numerical limitations, a modified compliance schedule if judged necessary by the Director, and/or a modified biomonitoring protocol.

Failure to conduct an adequate TRE, or failure to submit a plan or program as described above, or the submittal of a plan or program judged inadequate by the Director, shall be considered a violation of this permit.

D. Reporting of Monitoring Results.

PART I DISCHARGE PERMIT NO. UT0020222 WASTEWATER

1. Reporting of Wastewater Monitoring Results Monitoring results obtained during the previous month shall be summarized for each month and reported on a Discharge Monitoring Report Form (EPA No. 3320-1)* or by NetDMR, post-marked or entered into NetDMR no later than the 28th day of the month following the completed reporting period. The first report is due on August 28, 2017. If no discharge occurs during the reporting period, "no discharge" shall be reported. Legible copies of these, and all other reports including whole effluent toxicity (WET) test reports required herein, shall be signed and certified in accordance with the requirements of *Signatory Requirements* (see Part VII.G), and submitted by NetDMR, or to the Division of Water Quality at the following address:

Department of Environmental Quality Division of Water Quality PO Box 144870 Salt Lake City, Utah 84114-4870

- 8 -

^{*} Starting January 1, 2017 monitoring results must be submitted using NetDMR unless the permittee has successfully petitioned for an exception.

II. INDUSTRIAL PRETREATMENT PROGRAM

A. Definitions.

For this section the following definitions shall apply:

- 1. Indirect Discharge means the introduction of pollutants into a POTW from any non-domestic source regulated under section 307 (b), (c) or (d) of the Act.
- 2. Local Limit is defined as a limit designed to prevent pass through and/or interference. And is developed in accordance with 40 CFR 403.5(c).
- 3. Significant industrial user (SIU) is defined as an industrial user discharging to a publicly-owned treatment works (POTW) that satisfies any of the following:
 - a. Has a process wastewater flow of 25,000 gallons or more per average work day;
 - b. Has a flow greater than five percent of the flow carried by the municipal system receiving the waste;
 - c. Is subject to Categorical Pretreatment Standards, or
 - d. Has a reasonable potential for adversely affecting the POTW's operation or for violating any pretreatment standard or requirement.
- 4. User or Industrial User means a source of Indirect Discharge

B. Self-Monitoring and Reporting Requirements.

1. Because the design capacity of this municipal wastewater treatment facility is less than 5 MGD, the permittee will not be required to develop a State-approved industrial pretreatment program at this time. However, in order to determine if development of an industrial pretreatment program is warranted, the permittee shall conduct an **industrial waste survey**, as described in *Part II.B.1*, and submit it to the Division of Water Quality within **sixty (60) calendar days** of the effective date of this permit. The permittee shall sample and analyze, the influent quarterly and the effluent monthly, for the following parameters.

Parameter	MDL a*	Sample Type	Units
Total Arsenic	0.158		
Total Cadmium	0.0087		
Total Chromium	0.016	Commonito	
Total Copper	0.038	Composite	
Total Cyanide	0.008		
Total Lead	0.021		
Total Mercury	0.000019	Composite/Grab	mg/L
Total Molybdenum	NA		
Total Nickel	0.214		
Total Selenium	0.007	Composite	
Total Silver	0.034		
Total Zinc	0.400		
TTOs, b*	NA	Composite/Grab	

- a* The minimum detection limit (MDL) of the test method used for analysis must be below this limit, if a test method is not available the permittee must submit documentation to the Director regarding the method that will be used.
- b* In addition, the permittee shall analyze the treatment facility influent and effluent for the presence of the toxic pollutants listed in 40 CFR 122 Appendix D Table II (Organic Toxic Pollutants). The pesticides fraction of Appendix D, Table II is suspended unless pesticides are expected to be present.

The results of these analyses shall be submitted along with the Discharge Monitoring Report (DMR) at the end of that reporting period.

Organic Toxics must be sampled in the 1st, 3rd, and 5th year of the permit cycle. The sampling must analyze both the influent and effluent for the organic toxics.

C. Industrial Wastes.

- 1. The "Industrial Waste Survey" as required by Part II.B.1. consists of;
 - a. Identifying each industrial user (IU) and determining if the IU is a signification industrial user (SIU),
 - b. Determination of the qualitative and quantitative characteristics of each discharge, and
 - c. Appropriate production data.
- 2. The IWS must be maintained and updated with IU information as necessary, to ensure that all IUs are properly permitted and/or controlled at all times. Updates must be submitted to the Director sixty (60) days following a change to the IWS.

- 3. Evaluate all significant industrial users at least once every two years to determine if they need to develop a slug prevention plan. If a slug prevention plan is required, the permittee shall notify the Director.
- 4. Notify all significant industrial users of their obligation to comply with applicable requirements under *Subtitles C and D* of the *Resource* Conservation and Recovery Act (RCRA).
- 5. The permittee must notify the Director of any new introductions by new or existing SIUs or any substantial change in pollutants from any major industrial source. Such notice must contain the information described in 1. in this section, and be forwarded no later than sixty (60) days following the introduction or change.

D. General and Specific Prohibitions.

The general prohibitions and the specific prohibitions apply to each User introducing pollutants into a POTW whether or not the User is subject to other Pretreatment Standards or any national, State or local Pretreatment Requirements.

- 1. <u>General prohibition Standards</u> A User may not introduce into a POTW any pollutant(s) which cause Pass Through or Interference, *UAC R317-8-8.5* (1).
- 2. Specific Prohibited Standards Developed pursuant to Section 307 of The Water Quality Act of 1987and UAC R317-8-8.5 (3) requires that under no circumstances shall the permittee allow introduction of the following pollutants into the waste treatment system from any User:
 - a. Pollutants which create a fire or explosion hazard in the publicly owned treatment works (POTW), including, but not limited to, wastestreams with a closed cup flashpoint of less than 140°F (60°C);
 - b. Pollutants, which will cause corrosive structural damage to the POTW, but in no case, discharges with a pH lower than 5.0;
 - c. Solid or viscous pollutants in amounts which will cause obstruction to the flow in the POTW resulting in interference;
 - d. Any pollutant, including oxygen demanding pollutants (BOD, etc.) released in a discharge at such volume or strength as to cause interference in the POTW;
 - e. Heat in amounts, which will inhibit biological activity in the POTW, resulting in interference, but in no case, heat in such quantities that the influent to the sewage treatment works exceeds 104°F (40°C);
 - f. Petroleum oil, nonbiodegradable cutting oil, or products of mineral oil origin in amounts that will cause interference or pass through;

- g. Pollutants which result in the presence of toxic gases, vapor, or fumes within the POTW in a quantity that may cause worker health or safety problems; or,
- h. Any trucked or hauled pollutants, except at discharge points designated by the POTW.
- 3. In addition to the general and specific limitations expressed above, more specific pretreatment limitations have been and will be promulgated for specific industrial categories under Section 307 of the Water Quality Act of 1987 as amended (WQA). (See 40 CFR, Subchapter N, Parts 400 through 500, for specific information).

E. Significant Industrial Users Discharging to the POTW.

The permittee shall provide adequate notice to the Director and the Division of Water Quality Industrial Pretreatment Coordinator of;

- 1. Any new introduction of pollutants into the treatment works from an indirect discharger (i.e., industrial user) which would be subject to *Sections 301* or *306* of the *WQA* if it were directly discharging those pollutants;
- 2. Any substantial change in the volume or character of pollutants being introduced into the treatment works by a source introducing pollutants into the treatment works at the time of issuance of the permit; and
- 3. For the purposes of this section, adequate notice shall include information on:
 - a. The quality and quantity of effluent to be introduced into such treatment works; and,
 - b. Any anticipated impact of the change on the quantity or quality of effluent to be discharged from such publicly owned treatment works.
- 4. Any SIU that must comply with applicable requirements under Subtitles C and D of the Resource Conservation and Recovery Act (RCRA).

F. Change of Conditions.

At such time as a specific pretreatment limitation becomes applicable to an industrial user of the permittee, the Director may, as appropriate, do the following:

- 1. Amend the permittee's UPDES discharge permit to specify the additional pollutant(s) and corresponding effluent limitation(s) consistent with the applicable national pretreatment limitation;
- 2. Require the permittee to specify, by ordinance, contract, or other enforceable means, the type of pollutant(s) and the maximum amount which may be discharged to the permittee's facility for treatment. Such requirement shall be imposed in a manner consistent with the POTW program development requirements of the *General Pretreatment Regulations* at 40 CFR 403; and/or,

- 3. Require the permittee to monitor its discharge for any pollutant, which may likely be discharged from the permittee's facility, should the industrial user fail to properly pretreat its waste.
- 4. Require the permittee to develop an approved pretreatment program.

G. Legal Action.

The Director retains, at all times, the right to take legal action against the industrial user and/or the treatment works, in those cases where a permit violation has occurred because of the failure of an industrial user to discharge at an acceptable level. If the permittee has failed to properly delineate maximum acceptable industrial contributor levels, the Director will look primarily to the permittee as the responsible party.

H. Local Limits.

If local limits are developed per $UAC\ R317-8-8.5(4)(b)$ to protect the POTW from passthrough or interference, then the POTW must submit limits to DWQ for review and public notice, as required by $UAC\ R317-8-8.5(4)(c)$.

III. BIOSOLIDS REQUIREMENTS

A. <u>Biosolids Treatment and Disposal</u>. The authorization to dispose of biosolids provided under this permit is limited to those biosolids produced from the treatment works owned and operated by the permittee. The treatment methods and disposal practices are designated below.

1. Treatment

a. Composting (Windrow Method) - Using the windrow method of composting, the temperature needs to be maintained at 55 °C (131 °F) or higher for fifteen days, with a minimum of five turnings during those fifteen days. (40 CFR 503.32(a)(8)(ii))

2. Description of Biosolids Disposal Method

- a. Class A biosolids may be sold or given away to the public for lawn and garden use or land application.
- b. Class B biosolids may be land applied for agriculture use or at reclamation sites at agronomic rates.
- c. Biosolids may be disposed of in a landfill, or transferred to another facility for treatment/disposal.

3. Changes in Treatment Systems and Disposal Practices.

a. Should the permittee change their disposal methods or the biosolids generation and handling processes of the plant, the permittee must notify the Director at least 30 days in advance if the process/method is specified in 40 CFR 503. This includes, but is not limited to, the permanent addition or removal of any biosolids treatment units (i.e., digesters, drying beds, belt presses, etc.) and/or any other change.

For any biosolids that are land filled, the requirements in Section 2.12 of the latest version of the EPA Region VIII Biosolids Management Handbook must be followed

- B. <u>Specific Limitations and Monitoring Requirements.</u> All biosolids generated by this facility to be sold or given away to the public shall meet the requirements of *Part III.B.1*, 2, 3 and 4 listed below.
 - 1. <u>Metals Limitations</u>. All biosolids sold or given away in a bag or similar container for application to lawns and home gardens must meet the metals limitations as described below. If these metals limitations are not met, the biosolids must be landfilled.

Pollutant Limits, (40 CFR Part 503.13(b)) Dry Mass Basis				
Heavy Metals	Table 1	Table 2	Table 3	Table 4
	Ceiling Conc. Limits, (mg/kg)	CPLR [†] , (mg/ha)	Pollutant Conc. Limits, (mg/kg)	APLR [‡] , (mg/ha-yr)
Total Arsenic	75	41	41	41
Total Cadmium	85	39	39	39

[†] CPLR -- Cumulative Pollutant Loading Rate

[‡] APLR – Annual Pollutant Loading Rate

PART III BIOSOLIDS PERMIT NO. UTL-020222

Pollutant Limits, (40 CFR Part 503.13(b)) Dry Mass Basis				
Heavy Metals	Table 1	Table 2	Table 3	Table 4
	Ceiling Conc. Limits, (mg/kg)	CPLR [†] , (mg/ha)	Pollutant Conc. Limits, (mg/kg)	APLR [‡] , (mg/ha-yr)
Total Copper	4300	1500	1500	1500
Total Lead	840	300	300	300
Total Mercury	57	17	17	17
Total Molybdenum	75	N/A	N/A	N/A
Total Nickel	420	420	420	420
Total Selenium	100	100	100	100
Total Zinc	7500	2800	2800	2800

- 2. <u>Pathogen Limitations</u>. All biosolids sold or given away in a bag or a similar container for application to lawns and home gardens must meet the pathogen limitations for Class A. Land applied biosolids must meet the pathogen limitations for Class B as described below. If the pathogen limitations are not met, the biosolids must be landfilled.
 - a. Class A biosolids shall meet one of the pathogen measurement requirements in the following Pathogen Control Class table or shall meet the requirements for a Process to Further Reduce Pathogens as defined in 40 CFR Part 503.32(a) Sewage Sludge Class A.
 - b. Class B biosolids shall meet the pathogen measurement requirements in the following Pathogen Control Class table or shall meet the requirements for a Process to Significantly Reduce Pathogens as defined in 40 CFR Part 503.32(b) Sewage Sludge Class B. In addition, the permittee shall comply with all applicable site restrictions listed below (40 CFR Part 503.32,(b),(5)):
 - (1) Food crops with harvested parts that touch the biosolids/soil mixture and are totally above the land surface shall not be harvested for 14 months after application.
 - (2) Food crops with harvested parts below the land surface shall not be harvested for 20 months after application if the biosolids remains on the land surface for four months or more prior to incorporation into the soil.
 - (3) Food crops with harvested parts below the surface of the land shall not be harvested for 38 months after application of sewage sludge when the sewage sludge remains on the land surface for less than four months prior to incorporation into the soil.
 - (4) Food crops, feed crops, and fiber crops shall not be harvested from the land for 30 days after application.
 - (5) Animals shall not be allowed to graze on the land for 30 days after application.
 - (6) Turf grown on land where biosolids is applied shall not be harvested for one year after application if the harvested turf is placed on either land with a high potential for public exposure or a lawn.
 - (7) Public access to land with a high potential for public exposure shall be restricted for one year after application.

- (8) Public access to land with a low potential for public exposure shall be restricted for 30 days after application.
- (9) The sludge or the application of the sludge shall not cause or contribute to the harm of a threatened or endangered species or result in the destruction or adverse modification of critical habitat of a threatened or endangered species after application.

Pathogen Control Class				
Class A	Class B			
B Salmonella species –less than three (3) MPN [§]	Fecal Coliforms –less than 2,000,000 colony			
per four (4) grams total solids (or less than	forming units (CFU) per gram total solids			
1,000 fecal coliforms per gram total solids)				
Enteric viruses –less than one (1) MPN (or				
plaque forming unit) per four (4) grams total				
solids				
Viable helminth ova –less than one (1) MPN				
per four (4) grams total solids				

3. Vector Attraction Reduction Requirements.

- a. The permittee will meet vector attraction reduction through use of one of the methods listed in 40 CFR 503.33. Facility is meeting the requirements though the following methods.
 - (1) Norbest is meeting vector attraction reduction through Composting. Under 40 CFR 503.33(b)(5) the solids need treated through composting with a temperature of 40° C (104° F) or higher for at least 14 days with an average temperature of over 45° C (113° F).

If the permittee intends to use another one of the alternatives, the Director and the EPA must be informed at least thirty (30) days prior to its use. This change may be made without additional public comment.

4. <u>Self-Monitoring Requirements.</u>

a. At a minimum, upon the effective date of this permit, all chemical pollutants, pathogens and applicable vector attraction reduction requirements shall be monitored according to $40 \ CFR \ 503.16(1)(a)$.

Minimum Frequency of Monitoring (40 CFR Part 503.16, 503.26. and 503.46)			
Amount of Biosolid	Monitoring Frequency		
Dry US Tons Dry Metric Tons		Per Year or Batch	
$> 0 \text{ to} < 320$ $> 0 \text{ to} < 290^{**}$		Once Per Year or Batch	
> 320 to < 1650 > 290 to < 1,500		Once a Quarter or Four Times	
> 1,650 to < 16,500	> 1,500 to < 15,000	Bi-Monthly or Six Times	

[§] MPN –Most Probable Number

_

^{**}Norbest has on average disposed of 240 DMT of biosolids a year, therefore they need to sample at least one time a year. The operators at the facility recently changed, and for 2015 and 2016 Norbest failed to provide an annual biosolids report. Norbest will need to develop and submit a Biosolids Management Plan to the Division for review within six (6) months of issuing the permit.

Minimum Frequency of Monitoring (40 CFR Part 503.16, 503.26. and 503.46)				
Amount of Biosolid	s Disposed Per Year	Monitoring Frequency		
> 16,500	> 15,000	Monthly or Twelve Times		

- b. Sample collection, preservation and analysis shall be performed in a manner consistent with the requirements of 40 CRF 503 and/or other criteria specific to this permit. A metals analysis is to be performed using Method SW 846 with Method 3050 used for digestion. For the digestion procedure, an amount of biosolids equivalent to a dry weight of one gram shall be used. The methods are also described in the latest version of the Region VIII Biosolids Management Handbook.
- c. The Director may request additional monitoring for specific pollutants derived from biosolids if the data shows a potential for concern.
- d. After two (2) years of monitoring at the frequency specified, the permittee may request that the Director reduce the sampling frequency for the heavy metals. The frequency cannot be reduced to less than once per year for biosolids that are sold or given away to the public for any parameter. The frequency also cannot be reduced for any of the pathogen or vector attraction reduction requirements listed in this permit.

C. Management Practices of Biosolids.

1. Biosolids Distribution Information

- a. For biosolids that are sold or given away, an information sheet shall be provided to the person who receives the biosolids. The label or information sheet shall contain:
 - (1) The name and address of the person who prepared the biosolids for a sale or to be given away.
 - (2) A statement that prohibits the application of the biosolids to the land except in accordance with the instructions on the label or information sheet.

2. Biosolids Application Site Storage

a. For biosolids or material derived from biosolids that are stored in piles for one year or longer, measures shall be taken to ensure that erosion (whether by wind or water) does not occur. However, best management practices should also be used for piles used for biosolids treatment. If a treatment pile is considered to have caused a problem, best management practices could be added as a requirement in the next permit renewal

3. Land Application Practices

- a. The permittee shall operate and maintain the land application site operations in accordance with the following requirements:
 - (1) The permittee shall provide to the Director and the EPA within 90 days of the effective date of this permit a land application plan.
 - (2) Application of biosolids shall be conducted in a manner that will not contaminate the groundwater or impair the use classification for that water underlying the sites.

- (3) Application of biosolids shall be conducted in a manner that will not cause a violation of any receiving water quality standard from discharges of surface runoff from the land application sites. Biosolids shall not be applied to land 10 meters or less from waters of the United States (as defined in 40 CFR 122.2).
- (4) No person shall apply biosolids for beneficial use to frozen, ice-covered, or snow-covered land where the slope of such land is greater than three percent and is less than or equal to six percent unless one of the following requirements is met:
 - (a) there is 80 percent vegetative ground cover; or,
 - (b) approval has been obtained based upon a plan demonstrating adequate runoff containment measures.
- (5) Application of biosolids is prohibited to frozen, ice-covered, or snow covered sites where the slope of the site exceeds six percent.
- (6) Agronomic Rate
 - (a) Application of biosolids shall be conducted in a manner that does not exceed the agronomic rate for available nitrogen of the crops grown on the site. At a minimum, the permittee is required to follow the methods for calculating agronomic rate outlined in the latest version of the *Region VIII Biosolids Management Handbook* (other methods may be approved by the Director). The treatment plant shall provide written notification to the applier of the biosolids of the concentration of total nitrogen (as N on a dry weight basis) in the biosolids. Written permission from the Director is required to exceed the agronomic rate.
 - (b) The permittee may request the limits of *Part III*, *C*, *6* be modified if different limits would be justified based on local conditions. The limits are required to be developed in cooperation with the local agricultural extension office or university.
 - (c) Deep soil monitoring for nitrate-nitrogen is required for all land application sites (does not apply to sites where biosolids are applied less than once every five years). A minimum of six samples for each 320 (or less) acre area is to be collected. These samples are to be collected down to either a 5 foot depth, or the confining layer, whichever is shallower (sample at 1 foot, 2 foot, 3 foot, 4 foot and 5 foot intervals). Each of these one-foot interval samples shall be analyzed for nitrate-nitrogen. In addition to the one-foot interval samples, a composite sample of the 5 foot intervals shall be taken, and analyzed for nitrate-nitrogen as well. Samples are required to be taken once every five years for non-irrigated sites that receive more than 18 inches of precipitation annually or for irrigated sites
- (7) Biosolids shall not be applied to any site area with standing surface water. If the annual high groundwater level is known or suspected to be within five feet of the surface, additional deep soil monitoring for nitrate-nitrogen as described in $Part\ III.C.(6),(c)$. is to be performed. At a minimum, this additional monitoring will involve a collection of more samples in the affected area and possibly more frequent sampling. The exact number of samples to be collected

- will be outlined in a deep soil monitoring plan to be submitted to the Director and the EPA within 90 days of the effective date of this permit. The plan is subject to approval by the Director.
- (8) The specified cover crop shall be planted during the next available planting season. If this does not occur, the permittee shall notify the Director in writing. Additional restrictions may be placed on the application of the biosolids on that site on a case-by-case basis to control nitrate movement. Deep soil monitoring may be increased under the discretion of the Director.
- (9) When weather and or soil conditions prevent adherence to the biosolids application procedure, biosolids shall not be applied on the site.
- (10) For biosolids that are sold or given away, an information sheet shall be provided to the person who receives the biosolids. The label or information sheet shall contain:
 - (a) The name and address of the person who prepared the biosolids for sale or give away for application to the land.
 - (b) A statement that prohibits the application of the biosolids to the land except in accordance with the instructions on the label or information sheet.
 - (c) The annual whole biosolids application rate for the biosolids that do not cause the metals loading rates in Tables 1, 2, and 3 (*Part III.B.1.*) to be exceeded.
- (11) Biosolids subject to the cumulative pollutant loading rates in Table 2 (*Part III.B.1.*) shall not be applied to agricultural land, forest, a public contact site, or a reclamation site if any of the cumulative pollutant loading rates in Table 2 have been reached.
- (12) If the treatment plant applies the biosolids, it shall provide the owner or leaseholder of the land on which the biosolids are applied notice and necessary information to comply with the requirements in this permit.
- (13) The permittee shall inspect the application of the biosolids to active sites to prevent malfunctions and deterioration, operator errors and discharges, which may cause or lead to the release of biosolids to the environment or a threat to human health. The permittee must conduct these inspections often enough to identify problems in time to correct them before they harm human health or the environment. The permittee shall keep an inspection log or summary including at least the date and time of inspection, the printed name and the handwritten signature of the inspector, a notation of observations made and the date and nature of any repairs or corrective action.
- D. <u>Special Conditions on Biosolids Storage</u>. Permanent storage of biosolids is prohibited. Biosolids shall not be temporarily stored for more than two (2) years. Written permission to store biosolids for more than two years must be obtained from the Director. Storage of biosolids for more than two years will be allowed only if it is determined that significant treatment is occurring.

E. <u>Representative Sampling</u>. Biosolids samples used to measure compliance with *Part III* of this Permit shall be collected at locations representative of the quality of biosolids generated at the treatment works and immediately prior to land application.

F. Reporting of Monitoring Results.

1. <u>Biosolids Annual Report</u>. The permittee shall provide the results of all monitoring performed in accordance with *Part III.B*, and information on management practices, biosolids treatment, site restrictions and certifications shall be provided no later than February 19 of each year. Each report is for the previous calendar year. If no biosolids were sold or given away during the reporting period, "no biosolids were sold or given away" shall be reported. Legible copies of these, and all other reports required herein, shall be signed and certified in accordance with the *Signatory Requirements* (*see Part VII.G*), and submitted to the Utah Division of Water Quality by NetDMR^{††} or at the following address:

Original to: Biosolids Coordinator

Utah Division of Water Quality

PO Box 144870

Salt Lake City Utah, 84114-4870

- 2. <u>Biosolids Management Plan</u>. The operators at the facility recently changed, and for 2015 and 2016 Norbest failed to provide an annual biosolids report. Norbest will need to develop and submit a Biosolids Management Plan^{‡‡} to the Division for review within six (6) months of issuing the permit.
- G. Additional Record Keeping Requirements Specific to Biosolids.
 - 1. Unless otherwise required by the Director, the permittee is not required to keep records on compost products if the permittee prepared them from biosolids that meet the limits in Table 3 (*Part III.B.1*), the Class A pathogen requirements in *Part III.B.2* and the vector attraction reduction requirements in *Part III.B.3*. The Director may notify the permittee that additional record keeping is required if it is determined to be significant to protecting public health and the environment.
 - 2. The permittee is required to keep the following information for at least 5 years:
 - a. Concentration of each heavy metal in Table 3 (Part III.B.1).
 - b. A description of how the pathogen reduction requirements in *Part III.B.2* were met.
 - c. A description of how the vector attraction reduction requirements in *Part III.B.3* were met.
 - d. A description of how the management practices in *Part III.C* were met (if necessary).
 - e. The following certification statement:

"I certify under the penalty of law, that the heavy metals requirements in *Part III.B.1*, the pathogen requirements in *Part III.B.2*, the vector attraction requirements in *Part*

^{††} Starting January 1, 2017 monitoring results must be submitted using NetDMR unless the permittee has successfully petitioned for an exception. Annual Biosolids Reports should also be submitted through this system.

^{‡‡} Draft/Template Biosolids Management Plan can be obtained from the Division.

PART III BIOSOLIDS PERMIT NO. UTL-020222

- *III.B.3*, the management practices in *Part III.C*. This determination has been made under my direction and supervision in accordance with the system designed to assure that qualified personnel properly gather and evaluate the information used to determine that the pathogen requirements, the vector attraction reduction requirements and the management practices have been met. I am aware that there are significant penalties for false certification including the possibility of imprisonment."
- 3. The permittee shall retain records of all monitoring information, including all calibration and maintenance records and all original strip chart recordings for continuous monitoring instrumentation, copies of all reports required by this permit and records of all data used to complete the application for this permit for the life of the permit. Data collected on site, copies of Biosolids Report forms, and a copy of this UPDES biosolids-only permit must be maintained on site during the duration of activity at the permitted location.

IV. STORM WATER REQUIREMENTS.

- A. Coverage of This Section. The requirements listed under this section shall apply to storm water discharges. Storm water discharges from the following portions of the facility may be eligible for coverage under this permit: biosolids drying beds, haul or access roads on which transportation of biosolids may occur, grit screen cleaning areas, chemical loading, unloading and storage areas, salt or sand storage areas, vehicle or equipment storage and maintenance areas, or any other wastewater treatment device or system, used in the storage, treatment, recycling, and reclamation of municipal or domestic sewage, including lands dedicated to the disposal of sewage sludge that are located within the confines of the facility that may have a reasonable expectation to contribute to pollutants in a storm water discharge.
- B. Prohibition of Non-Storm Water Discharges. Except for discharges identified in *Part I.*, and discharges described below in this paragraph, non-storm water discharges are prohibited. The following non-storm water discharges may be authorized under this permit provided the non-storm water component of the discharge is in compliance with this section; discharges from firefighting activities; fire hydrant flushing; potable water sources including waterline flushing; drinking fountain water; irrigation drainage and lawn watering; routine external building wash down water where detergents or other compounds have not been used in the process; pavement wash waters where spills or leaks of toxic or hazardous materials (including oils and fuels) have not occurred (unless all spilled material has been removed) and where detergents are not used; air conditioning condensate; uncontaminated compressor condensate; uncontaminated springs; uncontaminated ground water; and foundation or footing drains where flows are not contaminated with process materials such as solvents.
- C. <u>Storm Water Pollution Prevention Plan Requirements</u>. The permittee must have (on site) or develop and implement a storm water pollution prevention plan as a condition of this permit.
 - 1. Contents of the Plan. The plan shall include, at a minimum, the following items:
 - a. *Pollution Prevention Team*. Each plan shall identify a specific individual or individuals within the facility organization as members of storm water Pollution Prevention Team who are responsible for developing the storm water pollution prevention plan and assisting the facility or plant manager in its implementation, maintenance, and revision. The plan shall clearly identify the responsibilities of each team member. The activities and responsibilities of the team shall address all aspects of the facility's storm water pollution prevention plan.
 - b. Description of Potential Pollutant Sources. Each plan shall provide a description of potential sources which may reasonably be expected to add significant amounts of pollutants to storm water discharges or which may result in the discharge of pollutants during dry weather from separate storm sewers draining the facility. Each plan shall identify all activities and significant materials, which may be reasonably expected to have the potential as a significant pollutant source. Each plan shall include, at a minimum:
 - (1) Drainage. A site map indicating drainage areas and storm water outfalls. For each area of the facility that generates storm water discharges associated with the waste water treatment related activity with a reasonable potential for containing significant amounts of pollutants, a prediction of the direction of flow and an identification of the types of pollutants that are likely to be present in storm water discharges associated with the activity. Factors to consider include the toxicity of the pollutant; quantity of chemicals used, produced or discharged; the likelihood of contact with storm water; and history of

PART IV STORM WATER PERMIT NO. UT000000

significant leaks or spills of toxic or hazardous pollutants. Flows with a significant potential for causing erosion shall be identified. The site map shall include but not be limited to:

- (a) Drainage direction and discharge points from all wastewater associated activities including but not limited to grit screen cleaning, bio-solids drying beds and transport, chemical/material loading, unloading and storage areas, vehicle maintenance areas, salt or sand storage areas.
- (b) Location of any erosion and sediment control structure or other control measures utilized for reducing pollutants in storm water runoff.
- (c) Location of bio-solids drying beds where exposed to precipitation or where the transportation of bio-solids may be spilled onto internal roadways or tracked off site.
- (d) Location where grit screen cleaning or other routinely performed industrial activities are located and are exposed to precipitation.
- (e) Location of any handling, loading, unloading or storage of chemicals or potential pollutants such as caustics, hydraulic fluids, lubricants, solvents or other petroleum products, or hazardous wastes and where these may be exposed to precipitation.
- (f) Locations where any major spills or leaks of toxic or hazardous materials have occurred.
- (g) Location of any sand or salt piles.
- (h) Location of fueling stations or vehicle and equipment maintenance and cleaning areas that are exposed to precipitation.
- (i) Location of receiving streams or other surface water bodies.
- (j) Locations of outfalls and the types of discharges contained in the drainage areas of the outfalls.
- (2) Inventory of Exposed Materials. An inventory of the types of materials handled at the site that potentially may be exposed to precipitation. Such inventory shall include a narrative description of significant materials that have been handled, treated, stored or disposed in a manner to allow exposure to storm water between the time of 3 years prior to the effective date of this permit and the present; method and location of onsite storage or disposal; materials management practices employed to minimize contact of materials with storm water runoff between the time of 3 years prior to the effective date of this permit and the present; the location and a description of existing structural and nonstructural control measures to reduce pollutants in storm water runoff; and a description of any treatment the storm water receives.
- (3) Spills and Leaks. A list of significant spills and significant leaks of toxic or hazardous pollutants that occurred at areas that are exposed to precipitation or that otherwise drain to a storm water conveyance at the facility after the date of 3 years prior to the effective date of this permit. Such list shall be updated as appropriate during the term of the permit.

STORM WATER PERMIT NO. UT000000

- (4) Sampling Data. A summary of existing discharge sampling data describing pollutants in storm water discharges from the facility, including a summary of sampling data collected during the term of this permit.
- (5) Summary of Potential Pollutant Sources and Risk Assessment. A narrative description of the potential pollutant sources from the following activities associated with treatment works: access roads/rail lines; loading and unloading operations; outdoor storage activities; material handling sites; outdoor vehicle storage or maintenance sites; significant dust or particulate generating processes; and onsite waste disposal practices. Specific potential pollutants shall be identified where known.
- (6) Measures and Controls. The permittee shall develop a description of storm water management controls appropriate for the facility, and implement such controls. The appropriateness and priorities of controls in a plan shall reflect identified potential sources of pollutants at the facility. The description of storm water management controls shall address the following minimum components, including a schedule for implementing such controls:
- (7) Good Housekeeping. All areas that may contribute pollutants to storm waters discharges shall be maintained in a clean, orderly manner. These are practices that would minimize the generation of pollutants at the source or before it would be necessary to employ sediment ponds or other control measures at the discharge outlets. Where applicable, such measures or other equivalent measures would include the following: sweepers and covered storage to minimize dust generation and storm runoff; conservation of vegetation where possible to minimize erosion; sweeping of haul roads, bio-solids access points, and exits to reduce or eliminate off site tracking; sweeping of sand or salt storage areas to minimize entrainment in storm water runoff; collection, removal, and proper disposal of waste oils and other fluids resulting from vehicle and equipment maintenance; other equivalent measures to address identified potential sources of pollution.
- (8) Preventive Maintenance. A preventive maintenance program shall involve timely inspection and maintenance of storm water management devices (e.g., cleaning oil/water separators, catch basins) as well as inspecting and testing facility equipment and systems to uncover conditions that could cause breakdowns or failures resulting in discharges of pollutants to surface waters, and ensuring appropriate maintenance of such equipment and systems.
- (9) Spill Prevention and Response Procedures. Areas where potential spills that can contribute pollutants to storm water discharges can occur, and their accompanying drainage points, shall be identified clearly in the storm water pollution prevention plan. Where appropriate, specifying material handling procedures, storage requirements, and use of equipment such as diversion valves in the plan should be considered. Procedures and equipment for cleaning up spills shall be identified in the plan and made available to the appropriate personnel.
- (10) *Inspections*. In addition to the comprehensive site evaluation required under paragraph (*Part IV.C.1.b.(16)*) of this section, qualified facility personnel shall be identified to inspect designated equipment and areas of the facility on a periodic basis. The following areas shall be included in all inspections: access

PART IV STORM WATER PERMIT NO. UT000000

roads/rail lines, equipment storage and maintenance areas (both indoor and outdoor areas); fueling; material handling areas, residual treatment, storage, and disposal areas; and wastewater treatment areas. A set of tracking or follow-up procedures shall be used to ensure that appropriate actions are taken in response to the inspections. Records of inspections shall be maintained. The use of a checklist developed by the facility is encouraged.

- (11) Employee Training. Employee training programs shall inform personnel responsible for implementing activities identified in the storm water pollution prevention plan or otherwise responsible for storm water management at all levels of responsibility of the components and goals of the storm water pollution prevention plan. Training should address topics such as spill response, good housekeeping and material management practices. The pollution prevention plan shall identify how often training will take place, but training should be held at least annually (once per calendar year). Employee training must, at a minimum, address the following areas when applicable to a facility: petroleum product management; process chemical management; spill prevention and control; fueling procedures; general good housekeeping practices; proper procedures for using fertilizers, herbicides and pesticides.
- (12) Record keeping and Internal Reporting Procedures. A description of incidents (such as spills, or other discharges), along with other information describing the quality and quantity of storm water discharges shall be included in the plan required under this part. Inspections and maintenance activities shall be documented and records of such activities shall be incorporated into the plan.
- (13) Non-storm Water Discharges.
 - (a) *Certification*. The plan shall include a certification that the discharge has been tested or evaluated for the presence of non-storm water discharges. The certification shall include the identification of potential significant sources of non-storm water at the site, a description of the results of any test and/or evaluation for the presence of non-storm water discharges, the evaluation criteria or testing method used, the date of any testing and/or evaluation, and the onsite drainage points that were directly observed during the test. Certifications shall be signed in accordance with *Part VI.G* of this permit.
 - (b) *Exceptions*. Except for flows from firefighting activities, sources of non-storm water listed in *Part IV.B.* (Prohibition of Non-storm Water Discharges) of this permit that are combined with storm water discharges associated with industrial activity must be identified in the plan. The plan shall identify and ensure the implementation of appropriate pollution prevention measures for the non-storm water component(s) of the discharge.
 - (c) Failure to Certify. Any facility that is unable to provide the certification required (testing for non-storm water discharges), must notify the Director within 180 days after the effective date of this permit. If the failure to certify is caused by the inability to perform adequate tests or evaluations, such notification shall describe: the procedure of any test conducted for the presence of non-storm water discharges; the results of such test or other relevant observations; potential sources of non-storm water discharges to the storm sewer; and why adequate tests for such storm sewers were not

feasible. Non-storm water discharges to waters of the State, which are not, authorized by a *UPDES* permit are unlawful, and must be terminated.

- (14) Sediment and Erosion Control. The plan shall identify areas, which, due to topography, activities, or other factors, have a high potential for significant soil erosion, and identify structural, vegetative, and/or stabilization measures to be used to limit erosion.
- (15) Management of Runoff. The plan shall contain a narrative consideration of the appropriateness of traditional storm water management practices (practices other than those which control the generation or source(s) of pollutants) used to divert, infiltrate, reuse, or otherwise manage storm water runoff in a manner that reduces pollutants in storm water discharges from the site. The plan shall provide that measures that the permittee determines to be reasonable and appropriate shall be implemented and maintained. The potential of various sources at the facility to contribute pollutants to storm water discharges associated with industrial activity Part IV.C.1.b (Description of Potential Pollutant Sources) of this permit] shall be considered when determining reasonable and appropriate measures. Appropriate measures or other equivalent measures may include: vegetative swales and practices, reuse of collected storm water (such as for a process or as an irrigation source), inlet controls (such as oil/water separators), snow management activities, infiltration devices, wet detention/retention devices and discharging storm water through the waste water facility for treatment.
- (16) *Comprehensive Site Compliance Evaluation*. Qualified personnel shall conduct site compliance evaluations at appropriate intervals specified in the plan, but in no case less than once a year. Such evaluations shall provide:
 - (a) Areas contributing to a storm water discharge associated with industrial activity shall be visually inspected for evidence of, or the potential for, pollutants entering the drainage system. Measures to reduce pollutant loadings shall be evaluated to determine whether they are adequate and properly implemented in accordance with the terms of the permit or whether additional control measures are needed. Structural storm water management measures, sediment and erosion control measures, and other structural pollution prevention measures identified in the plan shall be observed to ensure that they are operating correctly. A visual inspection of equipment needed to implement the plan, such as spill response equipment, shall be made.
 - (b) Based on the results of the evaluation, the description of potential pollutant sources identified in the plan in accordance with *Part IV.C.1.b* (Description of Potential Pollutant Sources) of this section and pollution prevention measures and controls identified in the plan in accordance with *Part IV.C.1.b.*(6) (Measures and Controls) of this section shall be revised as appropriate within 2 weeks of such evaluation and shall provide for implementation of any changes to the plan in a timely manner, but in no case more than 12 weeks after the evaluation.
 - (c) A report summarizing the scope of the evaluation, personnel making the evaluation, the date(s) of the evaluation, major observations relating to the implementation of the storm water pollution prevention plan, and actions taken in accordance with paragraph *i*. (above) shall be made and retained

as part of the storm water pollution prevention plan for at least 3 years after the date of the evaluation. The report shall identify any incidents of noncompliance. Where a report does not identify any incidents of noncompliance, the report shall contain a certification that the facility is in compliance with the storm water pollution prevention plan and this permit. The report shall be signed in accordance with *Part VII.G* (Signatory Requirements) of this permit.

- (17) Deadlines for Plan Preparation and Compliance. The permittee shall prepare and implement a plan in compliance with the provisions of this section within 270 days of the effective date of this permit. If the permittee already has a plan, it shall be revised according to Part IV.C.1.b.(16), Comprehensive Site Evaluation.
- (18) *Keeping Plans Current*. The permittee shall amend the plan whenever there is a change in design, construction, operation, or maintenance, that has a significant effect on the potential for the discharge of pollutants to the waters of the state or if the storm water pollution prevention plan proves to be ineffective in eliminating or significantly minimizing pollutants from sources identified by the plan, or in otherwise achieving the general objective of controlling pollutants in storm water discharges associated with the activities at the facility.

D. Monitoring and Reporting Requirements.

- 1. Quarterly Visual Examination of Storm Water Quality. Facilities shall perform and document a visual examination of a storm water discharge associated with industrial activity from each outfall, except discharges exempted below. The examination must be made at least once in each of the following designated periods during daylight hours unless there is insufficient rainfall or snow melt to produce a runoff event: January through March; April through June; July through September; and October through December.
 - a. Sample and Data Collection. Examinations shall be made of samples collected within the first 30 minutes (or as soon thereafter as practical, but not to exceed 1 hour) of when the runoff or snowmelt begins discharging. The examinations shall document observations of color, odor, clarity, floating solids, settled solids, suspended solids, foam, oil sheen, and other obvious indicators of storm water pollution. The examination must be conducted in a well-lit area. No analytical tests are required to be performed on the samples. All such samples shall be collected from the discharge resulting from a storm event that is greater than 0.1 inches in magnitude and that occurs at least 72 hours from the previously measurable (greater than 0.1 inch rainfall) storm event. Where practicable, the same individual should carry out the collection and examination of discharges for entire permit term.
 - b. Visual Storm Water Discharge Examination Reports. Visual examination reports must be maintained onsite in the pollution prevention plan. The report shall include the examination date and time, examination personnel, the nature of the discharge (i.e., runoff or snow melt), visual quality of the storm water discharge (including observations of color, odor, clarity, floating solids, settled solids, suspended solids, foam, oil sheen, and other obvious indicators of storm water pollution), and probable sources of any observed storm water contamination.
 - c. Representative Discharge. When the permittee has two or more outfalls that, based on a consideration of industrial activity, significant materials, and management

PART IV STORM WATER PERMIT NO. UT000000

practices and activities within the area drained by the outfall, the permittee reasonably believes discharge substantially identical effluents, the permittee may collect a sample of effluent of one of such outfalls and report that the observation data also applies to the substantially identical outfall(s) provided that the permittee includes in the storm water pollution prevention plan a description of the location of the outfalls and explains in detail why the outfalls are expected to discharge substantially identical effluents. In addition, for each outfall that the permittee believes is representative, an estimate of the size of the drainage area (in square feet) and an estimate of the runoff coefficient of the drainage area [e.g., low (under 40 percent), medium (40 to 65 percent), or high (above 65 percent)] shall be provided in the plan.

- d. Adverse Conditions. When a discharger is unable to collect samples over the course of the visual examination period as a result of adverse climatic conditions, the discharger must document the reason for not performing the visual examination and retain this documentation onsite with the results of the visual examination. Adverse weather conditions, which may prohibit the collection of samples, include weather conditions that create dangerous conditions for personnel (such as local flooding, high winds, hurricane, tornadoes, electrical storms, etc.) or otherwise make the collection of a sample impracticable (drought, extended frozen conditions, etc.).
- e. *Inactive and Unstaffed Site*. When a discharger is unable to conduct visual storm water examinations at an inactive and unstaffed site, the operator of the facility may exercise a waiver of the monitoring requirement as long as the facility remains inactive and unstaffed. The facility must maintain a certification with the pollution prevention plan stating that the site is inactive and unstaffed so that performing visual examinations during a qualifying event is not feasible.

V. MONITORING, RECORDING & GENERAL REPORTING REQUIREMENTS

- A. <u>Representative Sampling.</u> Samples taken in compliance with the monitoring requirements established under *Part I* shall be collected from the effluent stream prior to discharge into the receiving waters. Samples and measurements shall be representative of the volume and nature of the monitored discharge. Samples of biosolids shall be collected at a location representative of the quality of biosolids immediately prior to the use-disposal practice.
- B. <u>Monitoring Procedures.</u> Monitoring must be conducted according to test procedures approved under *Utah Administrative Code* ("UAC") R317-2-10 and 40CFR Part 503, unless other test procedures have been specified in this permit.
- C. <u>Penalties for Tampering.</u> The *Act* provides that any person who falsifies, tampers with, or knowingly renders inaccurate, any monitoring device or method required to be maintained under this permit shall, upon conviction, be punished by a fine of not more than \$10,000 per violation, or by imprisonment for not more than six months per violation, or by both.
- D. <u>Compliance Schedules.</u> Reports of compliance or noncompliance with, or any progress reports on, interim and final requirements contained in any Compliance Schedule of this permit shall be submitted no later than 14 days following each schedule date.
- E. Additional Monitoring by the Permittee. If the permittee monitors any parameter more frequently than required by this permit, using test procedures approved under *UAC R317-2-10* and *40 CFR 503* or as specified in this permit, the results of this monitoring shall be included in the calculation and reporting of the data submitted in the DMR or the Biosolids Report Form. Such increased frequency shall also be indicated. Only those parameters required by the permit need to be reported.
- F. Records Contents. Records of monitoring information shall include:
 - 1. The date, exact place, and time of sampling or measurements:
 - 2. The individual(s) who performed the sampling or measurements;
 - 3. The date(s) and time(s) analyses were performed;
 - 4. The individual(s) who performed the analyses;
 - 5. The analytical techniques or methods used; and,
 - 6. The results of such analyses.
- G. Retention of Records. The permittee shall retain records of all monitoring information, including all calibration and maintenance records and all original strip chart recordings for continuous monitoring instrumentation, copies of all reports required by this permit, and records of all data used to complete the application for this permit, for a period of at least five years from the date of the sample, measurement, report or application. This period may be extended by request of the Director at any time. A copy of this UPDES permit must be maintained on site during the duration of activity at the permitted location

H. Twenty-four Hour Notice of Noncompliance Reporting.

1. The permittee shall (orally) report any noncompliance including transportation accidents, spills, and uncontrolled runoff from biosolids transfer or land application sites which may seriously endanger health or environment, as soon as possible, but no later than twenty-four (24) hours from the time the permittee first became aware of circumstances. The

PART V DISCHARGE PERMIT NO. UT00 BIOSOLIDS PERMIT NO. UTL-0 STORM WATER PERMIT NO. UT00000

report shall be made to the Division of Water Quality, (801) 231-1769, or 24-hour answering service (801) 536-4123.

- 2. The following occurrences of noncompliance shall be reported by telephone (801) 536-4300 as soon as possible but no later than 24 hours from the time the permittee becomes aware of the circumstances:
 - a. Any noncompliance which may endanger health or the environment;
 - b. Any unanticipated bypass, which exceeds any effluent limitation in the permit (See *Part VI.G, Bypass of Treatment Facilities.*);
 - c. Any upset which exceeds any effluent limitation in the permit (See *Part VI.H*, *Upset Conditions.*);
 - d. Violation of a maximum daily discharge limitation for any of the pollutants listed in the permit; or,
 - e. Violation of any of the Table 3 metals limits, the pathogen limits, the vector attraction reduction limits or the management practices for biosolids that have been sold or given away.
- 3. A written submission shall also be provided within five days of the time that the permittee becomes aware of the circumstances. The written submission shall contain:
 - a. A description of the noncompliance and its cause;
 - b. The period of noncompliance, including exact dates and times;
 - c. The estimated time noncompliance is expected to continue if it has not been corrected;
 - d. Steps taken or planned to reduce, eliminate, and prevent reoccurrence of the noncompliance; and,
 - e. Steps taken, if any, to mitigate the adverse impacts on the environment and human health during the noncompliance period.
- 4. The Director may waive the written report on a case-by-case basis if the oral report has been received within 24 hours by the Division of Water Quality, (801) 536-4300.
- 5. Reports shall be submitted to the addresses in *Part I.D*, *Reporting of Monitoring Results*.
- I. Other Noncompliance Reporting. Instances of noncompliance not required to be reported within 24 hours shall be reported at the time that monitoring reports for *Part I.D* are submitted. The reports shall contain the information listed in *Part V.H.3*
- J. <u>Inspection and Entry</u> The permittee shall allow the Director, or an authorized representative, upon the presentation of credentials and other documents as may be required by law, to:
 - 1. Enter upon the permittee's premises where a regulated facility or activity is located or conducted, or where records must be kept under the conditions of the permit;

PART V DISCHARGE PERMIT NO. UT00 BIOSOLIDS PERMIT NO. UTL-0 STORM WATER PERMIT NO. UT00000

- 2. Have access to and copy, at reasonable times, any records that must be kept under the conditions of this permit;
- 3. Inspect at reasonable times any facilities, equipment (including monitoring and control equipment), practices, or operations regulated or required under this permit, including but not limited to, biosolids treatment, collection, storage facilities or area, transport vehicles and containers, and land application sites;
- 4. Sample or monitor at reasonable times, for the purpose of assuring permit compliance or as otherwise authorized by the *Act*, any substances or parameters at any location, including, but not limited to, digested biosolids before dewatering, dewatered biosolids, biosolids transfer or staging areas, any ground or surface waters at the land application sites or biosolids, soils, or vegetation on the land application sites; and,
- 5. The permittee shall make the necessary arrangements with the landowner or leaseholder to obtain permission or clearance, the Director, or authorized representative, upon the presentation of credentials and other documents as may be required by law, will be permitted to enter without delay for the purposes of performing their responsibilities.

VI. COMPLIANCE RESPONSIBILITIES

- A. <u>Duty to Comply</u>. The permittee must comply with all conditions of this permit. Any permit noncompliance constitutes a violation of the Act and is grounds for enforcement action; for permit termination, revocation and reissuance, or modification; or for denial of a permit renewal application. The permittee shall give advance notice to the Director of any planned changes in the permitted facility or activity, which may result in noncompliance with permit requirements.
- B. Penalties for Violations of Permit Conditions. The *Act* provides that any person who violates a permit condition implementing provisions of the *Act* is subject to a civil penalty not to exceed \$10,000 per day of such violation. Any person who willfully or negligently violates permit conditions or the Act is subject to a fine not exceeding \$25,000 per day of violation. Any person convicted under *UCA 19-5-115(2)* a second time shall be punished by a fine not exceeding \$50,000 per day. Except as provided at *Part VI.G*, *Bypass of Treatment Facilities* and *Part VI.H*, *Upset Conditions*, nothing in this permit shall be construed to relieve the permittee of the civil or criminal penalties for noncompliance.
- C. <u>Need to Halt or Reduce Activity not a Defense</u>. It shall not be a defense for a permittee in an enforcement action that it would have been necessary to halt or reduce the permitted activity in order to maintain compliance with the conditions of this permit.
- D. <u>Duty to Mitigate</u>. The permittee shall take all reasonable steps to minimize or prevent any discharge in violation of this permit, which has a reasonable likelihood of adversely affecting human health or the environment. The permittee shall also take all reasonable steps to minimize or prevent any land application in violation of this permit.
- E. <u>Proper Operation and Maintenance</u>. The permittee shall at all times properly operate and maintain all facilities and systems of treatment and control (and related appurtenances) which are installed or used by the permittee to achieve compliance with the conditions of this permit. Proper operation and maintenance also includes adequate laboratory controls and quality assurance procedures. This provision requires the operation of back-up or auxiliary facilities or similar systems, which are installed by a permittee only when the operation is necessary to achieve compliance with the conditions of the permit.
- F. <u>Removed Substances</u>. Collected screening, grit, solids, sludge, or other pollutants removed in the course of treatment shall be disposed of in such a manner so as to prevent any pollutant from entering any waters of the state or creating a health hazard. Sludge/digester supernatant and filter backwash shall not directly enter either the final effluent or waters of the state by any other direct route.

G. Bypass of Treatment Facilities.

- 1. <u>Bypass Not Exceeding Limitations</u>. The permittee may allow any bypass to occur which does not cause effluent limitations to be exceeded, but only if it also is for essential maintenance to assure efficient operation. These bypasses are not subject to paragraph 2 and 3 of this section.
- 2. Prohibition of Bypass.

- a. Bypass is prohibited, and the Director may take enforcement action against a permittee for bypass, unless:
 - (1) Bypass was unavoidable to prevent loss of human life, personal injury, or severe property damage;
 - (2) There were no feasible alternatives to bypass, such as the use of auxiliary treatment facilities, retention of untreated wastes, or maintenance during normal periods of equipment downtime. This condition is not satisfied if adequate backup equipment should have been installed in the exercise of reasonable engineering judgement to prevent a bypass which occurred during normal periods of equipment downtime or preventive maintenance, and
 - (3) The permittee submitted notices as required under section VI.G.3.
- b. The Director may approve an anticipated bypass, after considering its adverse effects, if the Director determines that it will meet the three conditions listed in *sections VI.G.2.a* (1), (2) and (3).

3. Notice.

- a. Anticipated bypass. Except as provided above in section VI.G.2 and below in section VI.G.3.b, if the permittee knows in advance of the need for a bypass, it shall submit prior notice, at least ninety days before the date of bypass. The prior notice shall include the following unless otherwise waived by the Director:
 - (1) Evaluation of alternative to bypass, including cost-benefit analysis containing an assessment of anticipated resource damages:
 - (2) A specific bypass plan describing the work to be performed including scheduled dates and times. The permittee must notify the Director in advance of any changes to the bypass schedule;
 - (3) Description of specific measures to be taken to minimize environmental and public health impacts;
 - (4) A notification plan sufficient to alert all downstream users, the public and others reasonably expected to be impacted by the bypass;
 - (5) A water quality assessment plan to include sufficient monitoring of the receiving water before, during and following the bypass to enable evaluation of public health risks and environmental impacts; and,
 - (6) Any additional information requested by the Director.
- b. *Emergency Bypass*. Where ninety days advance notice is not possible, the permittee must notify the Director, and the Director of the Department of Natural Resources, as soon as it becomes aware of the need to bypass and provide to the Director the information in *section VI.G.3.a.(1) through (6)* to the extent practicable.

c. *Unanticipated bypass*. The permittee shall submit notice of an unanticipated bypass to the Director as required under *Part IV.H*, Twenty Four Hour Reporting. The permittee shall also immediately notify the Director of the Department of Natural Resources, the public and downstream users and shall implement measures to minimize impacts to public health and environment to the extent practicable.

H. Upset Conditions.

- 1. <u>Effect of an upset</u>. An upset constitutes an affirmative defense to an action brought for noncompliance with technology based permit effluent limitations if the requirements of paragraph 2 of this section are met. Director's administrative determination regarding a claim of upset cannot be judiciously challenged by the permittee until such time as an action is initiated for noncompliance.
- 2. Conditions necessary for a demonstration of upset. A permittee who wishes to establish the affirmative defense of upset shall demonstrate, through properly signed, contemporaneous operating logs, or other relevant evidence that:
 - a. An upset occurred and that the permittee can identify the cause(s) of the upset;
 - b. The permitted facility was at the time being properly operated;
 - c. The permittee submitted notice of the upset as required under *Part V.H*, *Twenty-four Hour Notice of Noncompliance Reporting*; and,
 - d. The permittee complied with any remedial measures required under *Part VI.D*, *Duty to Mitigate*.
- 3. Burden of proof. In any enforcement proceeding, the permittee seeking to establish the occurrence of an upset has the burden of proof.

VII. GENERAL REQUIREMENTS

- A. <u>Planned Changes</u>. The permittee shall give notice to the Director as soon as possible of any planned physical alterations or additions to the permitted facility. Notice is required only when the alteration or addition could significantly change the nature or increase the quantity of parameters discharged or pollutant sold or given away. This notification applies to pollutants, which are not subject to effluent limitations in the permit. In addition, if there are any planned substantial changes to the permittee's existing sludge facilities or their manner of operation or to current sludge management practices of storage and disposal, the permittee shall give notice to the Director of any planned changes at least 30 days prior to their implementation.
- B. <u>Anticipated Noncompliance</u>. The permittee shall give advance notice to the Director of any planned changes in the permitted facility or activity, which may result in noncompliance with permit requirements.
- C. <u>Permit Actions.</u> This permit may be modified, revoked and reissued, or terminated for cause. The filing of a request by the permittee for a permit modification, revocation and reissuance, or termination, or a notification of planned changes or anticipated noncompliance, does not stay any permit condition.
- D. <u>Duty to Reapply</u>. If the permittee wishes to continue an activity regulated by this permit after the expiration date of this permit, the permittee shall apply for and obtain a new permit. The application shall be submitted at least 180 days before the expiration date of this permit.
- E. <u>Duty to Provide Information</u>. The permittee shall furnish to the Director, within a reasonable time, any information which the Director may request to determine whether cause exists for modifying, revoking and reissuing, or terminating this permit, or to determine compliance with this permit. The permittee shall also furnish to the Director, upon request, copies of records required to be kept by this permit.
- F. Other Information. When the permittee becomes aware that it failed to submit any relevant facts in a permit application, or submitted incorrect information in a permit application or any report to the Director, it shall promptly submit such facts or information.
- G. <u>Signatory Requirements</u>. All applications, reports or information submitted to the Director shall be signed and certified.
 - 1. All permit applications shall be signed by either a principal executive officer or ranking elected official.
 - 2. All reports required by the permit and other information requested by the Director shall be signed by a person described above or by a duly authorized representative of that person. A person is a duly authorized representative only if:
 - a. The authorization is made in writing by a person described above and submitted to the Director, and,

- b. The authorization specifies either an individual or a position having responsibility for the overall operation of the regulated facility, such as the position of plant manager, superintendent, position of equivalent responsibility, or an individual or position having overall responsibility for environmental matters. A duly authorized representative may thus be either a named individual or any individual occupying a named position.
- 3. <u>Changes to authorization</u>. If an authorization under *paragraph VII.G.2* is no longer accurate because a different individual or position has responsibility for the overall operation of the facility, a new authorization satisfying the requirements of *paragraph VII.G.2*. must be submitted to the Director prior to or together with any reports, information, or applications to be signed by an authorized representative.
- 4. <u>Certification</u>. Any person signing a document under this section shall make the following certification:
 - "I certify under penalty of law that this document and all attachments were prepared under my direction or supervision in accordance with a system designed to assure that qualified personnel properly gather and evaluate the information submitted. Based on my inquiry of the person or persons who manage the system, or those persons directly responsible for gathering the information, the information submitted is, to the best of my knowledge and belief, true, accurate, and complete. I am aware that there are significant penalties for submitting false information, including the possibility of fine and imprisonment for knowing violations."
- H. Penalties for Falsification of Reports. The *Act* provides that any person who knowingly makes any false statement, representation, or certification in any record or other document submitted or required to be maintained under this permit, including monitoring reports or reports of compliance or noncompliance shall, upon conviction be punished by a fine of not more than \$10,000.00 per violation, or by imprisonment for not more than six months per violation, or by both.
- I. <u>Availability of Reports</u>. Except for data determined to be confidential under *UAC R317-8-3.2*, all reports prepared in accordance with the terms of this permit shall be available for public inspection at the office of Director. As required by the *Act*, permit applications, permits and effluent data shall not be considered confidential.
- J. Oil and Hazardous Substance Liability. Nothing in this permit shall be construed to preclude the permittee of any legal action or relieve the permittee from any responsibilities, liabilities, or penalties to which the permittee is or may be subject under the *Act*.
- K. <u>Property Rights</u>. The issuance of this permit does not convey any property rights of any sort, or any exclusive privileges, nor does it authorize any injury to private property or any invasion of personal rights, nor any infringement of federal, state or local laws or regulations.
- L. <u>Severability</u>. The provisions of this permit are severable, and if any provisions of this permit, or the application of any provision of this permit to any circumstance, is held invalid, the application of such provision to other circumstances, and the remainder of this permit, shall not be affected thereby.

- M. <u>Transfers</u>. This permit may be automatically transferred to a new permittee if:
 - 1. The current permittee notifies the Director at least 20 days in advance of the proposed transfer date;
 - 2. The notice includes a written agreement between the existing and new permittee's containing a specific date for transfer of permit responsibility, coverage, and liability between them; and,
 - 3. The Director does not notify the existing permittee and the proposed new permittee of his or her intent to modify, or revoke and reissue the permit. If this notice is not received, the transfer is effective on the date specified in the agreement mentioned in paragraph 2 above.
- N. <u>State or Federal Laws</u>. Nothing in this permit shall be construed to preclude the institution of any legal action or relieve the permittee from any responsibilities, liabilities, or penalties established pursuant to any applicable state law or regulation under authority preserved by *UCA 19-5-117* and *Section 510* of the *Act* or any applicable Federal or State transportation regulations, such as but not limited to the Department of Transportation regulations.
- O. <u>Water Quality Reopener Provision</u>. This permit may be reopened and modified (following proper administrative procedures) to include the appropriate effluent limitations and compliance schedule, if necessary, if one or more of the following events occurs:
 - 1. Water Quality Standards for the receiving water(s) to which the permittee discharges are modified in such a manner as to require different effluent limits than contained in this permit.
 - 2. A final wasteload allocation is developed and approved by the State and/or EPA for incorporation in this permit.
 - 3. Revisions to the current CWA § 208 areawide treatment management plans or promulgations/revisions to TMDLs (40 CFR 130.7) approved by the EPA and adopted by DWQ which calls for different effluent limitations than contained in this permit.
- P. <u>Biosolids Reopener Provision</u>. This permit may be reopened and modified (following proper administrative procedures) to include the appropriate biosolids limitations (and compliance schedule, if necessary), management practices, other appropriate requirements to protect public health and the environment, or if there have been substantial changes (or such changes are planned) in biosolids use or disposal practices; applicable management practices or numerical limitations for pollutants in biosolids have been promulgated which are more stringent than the requirements in this permit; and/or it has been determined that the permittees biosolids use or land application practices do not comply with existing applicable state of federal regulations.
- Q. Toxicity Limitation Reopener Provision:

This permit may be reopened and modified (following proper administrative procedures) to include, whole effluent toxicity (WET) limitations, a compliance date, a compliance schedule, a change in the whole effluent toxicity (biomonitoring) protocol, additional or modified numerical limitations, or any other conditions related to the control of toxicants if one or more of the following events occur;

- 1. Toxicity is detected, as per *Part I.C.4.a* and b of this permit, during the duration of this permit.
- 2. The TRE results indicate that the toxicant(s) represent pollutant(s) that may be controlled with specific numerical limits, and the Director agrees that numerical controls are the most appropriate course of action.
- 3. Following the implementation of numerical control(s) of toxicant(s), the Director agrees that a modified biomonitoring protocol is necessary to compensate for those toxicants that are controlled numerically.
- 4. The TRE reveals other unique conditions or characteristics, which in the opinion of the permit issuing authority justify the incorporation of unanticipated special conditions in the permit.
- R. Storm Water-Reopener Provision. At any time during the duration (life) of this permit, this permit may be reopened and modified (following proper administrative procedures) as per *UAC R317.8*, to include, any applicable storm water provisions and requirements, a storm water pollution prevention plan, a compliance schedule, a compliance date, monitoring and/or reporting requirements, or any other conditions related to the control of storm water discharges to "waters-of-State".

VIII. DEFINITIONS

A. Wastewater.

- 1. The "7-day (and weekly) average", other than for *E. coli* bacteria, fecal coliform bacteria, and total coliform bacteria, is the arithmetic average of all samples collected during a consecutive 7-day period or calendar week, whichever is applicable. Geometric means shall be calculated for *E. coli* bacteria, fecal coliform bacteria, and total coliform bacteria. The 7-day and weekly averages are applicable only to those effluent characteristics for which there are 7-day average effluent limitations. The calendar week, which begins on Sunday and ends on Saturday, shall be used for purposes of reporting self-monitoring data on discharge monitoring report forms. Weekly averages shall be calculated for all calendar weeks with Saturdays in the month. If a calendar week overlaps two months (i.e., the Sunday is in one month and the Saturday in the following month), the weekly average calculated for that calendar week shall be included in the data for the month that contains Saturday.
- 2. The "30-day (and monthly) average," other than for *E. coli* bacteria, fecal coliform bacteria and total coliform bacteria, is the arithmetic average of all samples collected during a consecutive 30-day period or calendar month, whichever is applicable. Geometric means shall be calculated for *E. coli* bacteria, fecal coliform bacteria and total coliform bacteria. The calendar month shall be used for purposes of reporting selfmonitoring data on discharge monitoring report forms.
- 3. "Act," means the *Utah Water Quality Act*.
- 4. "Acute toxicity" occurs when 50 percent or more mortality is observed for either test species at any effluent concentration (lethal concentration or "LC₅₀").
- 5. "Bypass," means the diversion of waste streams from any portion of a treatment facility.
- 6. "Chronic toxicity" occurs when the IC_{25} < 63% effluent. The 63% effluent is the concentration of the effluent in the receiving water, at the end of the mixing zone expressed as per cent effluent.
- 7. " IC_{25} " is the concentration of toxicant (given in % effluent) that would cause a 25% reduction in mean young per female, or a 25% reduction in overall growth for the test populations.
- 8. "Composite Samples" shall be flow proportioned. The composite sample shall, as a minimum, contain at least four (4) samples collected over the compositing period. Unless otherwise specified, the time between the collection of the first sample and the last sample shall not be less than six (6) hours nor more than 24 hours. Acceptable methods for preparation of composite samples are as follows:
 - a. Constant time interval between samples, sample volume proportional to flow rate at time of sampling;

- b. Constant time interval between samples, sample volume proportional to total flow (volume) since last sample. For the first sample, the flow rate at the time the sample was collected may be used;
- c. Constant sample volume, time interval between samples proportional to flow (i.e., sample taken every "X" gallons of flow); and,
- d. Continuous sample volume, with sample collection rate proportional to flow rate.
- 9. "CWA," means *The Federal Water Pollution Control Act*, as amended, by *The Clean Water Act of 1987*.
- 10. "Daily Maximum" (Daily Max.) is the maximum value allowable in any single sample or instantaneous measurement.
- 11. "EPA," means the United States Environmental Protection Agency.
- 12. "Director," means Director of the Division of Water Quality.
- 13. A "grab" sample, for monitoring requirements, is defined as a single "dip and take" sample collected at a representative point in the discharge stream.
- 14. An "instantaneous" measurement, for monitoring requirements, is defined as a single reading, observation, or measurement.
- 15. "Severe Property Damage," means substantial physical damage to property, damage to the treatment facilities which causes them to become inoperable, or substantial and permanent loss of natural resources which can reasonably be expected to occur in the absence of a bypass. Severe property damage does not mean economic loss caused by delays in production.
- 16. "Upset," means an exceptional incident in which there is unintentional and temporary noncompliance with technology-based permit effluent limitations because of factors beyond the reasonable control of the permittee. An upset does not include noncompliance to the extent caused by operational error, improperly designed treatment facilities, inadequate treatment facilities, lack of preventative maintenance, or careless or improper operation.

B. Biosolids.

- 1. "Biosolids," means any material or material derived from sewage solids that have been biologically treated.
- 2. "Dry Weight-Basis," means 100 percent solids (i.e. zero percent moisture).
- 3. "Land Application" is the spraying or spreading of biosolids onto the land surface; the injection of biosolids below the land surface; or the incorporation of biosolids into the land so that the biosolids can either condition the soil or fertilize crops or vegetation

grown in the soil. Land application includes distribution and marketing (i.e. the selling or giving away of the biosolids).

- 4. "Pathogen," means an organism that is capable of producing an infection or disease in a susceptible host.
- 5. "Pollutant" for the purposes of this permit is an organic substance, an inorganic substance, a combination of organic and inorganic substances, or pathogenic organisms that after discharge and upon exposure, ingestion, inhalation, or assimilation into an organism either directly from the environment or indirectly by ingestion through the food-chain, could on the basis of information available to the Administrator of EPA, cause death, disease, behavioral abnormalities, cancer, genetic mutations, physiological malfunctions (including malfunction in reproduction), or physical deformations in either organisms or offspring of the organisms.
- 6. "Runoff" is rainwater, leachate, or other liquid that drains over any part of a land surface and runs off the land surface.
- 7. "Similar Container" is either an open or closed receptacle. This includes, but is not limited to, a bucket, a box, a carton, and a vehicle or trailer with a load capacity of one metric ton or less.
- 8. "Total Solids" are the materials in the biosolids that remain as a residue if the biosolids are dried at 103° or 105° Celsius.
- 9. "Treatment Works" are either Federally owned, publicly owned, or privately owned devices or systems used to treat (including recycling and reclamation) either domestic sewage or a combination of domestic sewage and industrial waste or liquid manure.
- 10. "Vector Attraction" is the characteristic of biosolids that attracts rodents, flies mosquitos or other organisms capable of transporting infectious agents.
- 11. "Animals" for the purpose of this permit are domestic livestock.
- 12. "Annual Whole Sludge Application Rate" is the amount of sewage sludge (dry-weight basis) that can be applied to a unit area of land during a cropping cycle.
- 13. "Agronomic Rate is the whole sludge application rate (dry-weight basis) designed to: (1) provide the amount of nitrogen needed by the crop or vegetation grown on the land; and (2) minimize the amount of nitrogen in the sewage sludge that passes below the root zone of the crop or vegetation grown on the land to the ground water.
- 14. "Annual Pollutant Loading Rate" is the maximum amount of a pollutant (dry-weight basis) that can be applied to a unit area of land during a 365-day period.
- 15. "Application Site or Land Application Site" means all contiguous areas of a users' property intended for sludge application.

- 16. "Cumulative Pollutant Loading Rate" is the maximum amount of an inorganic pollutant (dry-weight basis) that can be applied to a unit area of land.
- 17. "Grit and Screenings" are sand, gravel, cinders, other materials with a high specific gravity and relatively large materials such as rags generated during preliminary treatment of domestic sewage at a treatment works and shall be disposed of according to 40 CFR 258.
- 18. "High Potential for Public Contact Site" is land with a high potential for contact by the public. This includes, but is not limited to, public parks, ball fields, cemeteries, plant nurseries, turf farms, and golf courses.
- 19. "Low Potential for Public Contact Site" is the land with a low potential for contact by the public. This includes, but is not limited to, farms, ranches, reclamation areas, and other lands which are private lands, restricted public lands, or lands which are not generally accessible to or used by the public.
- 20. "Monthly Average" is the arithmetic mean of all measurements taken during the month.
- 21. "Volatile Solids" is the amount of the total solids in sewage sludge lost when the sludge is combusted at 550 degrees Celsius for 15-20 minutes in the presence of excess air.

C. Storm Water.

- 1. "Best Management Practices" ("BMPs") means schedules of activities, prohibitions of practices, maintenance procedures, and other management practices to prevent or reduce the pollution of waters of the State. BMPs also include treatment requirements, operating procedures, and practices to control facility site runoff, spillage or leaks, sludge or waste disposal, or drainage from raw material storage.
- 2. "Coal pile runoff" means the rainfall runoff from or through any coal storage pile.
- 3. "Co-located industrial activity" means when a facility has industrial activities being conducted onsite that are described under more than one of the coverage sections of *Appendix II* in the General Multi-Sector Permit for Storm Water Discharges Associated with Industrial Activity. Facilities with co-located industrial activities shall comply with all applicable monitoring and pollution prevention plan requirements of each section in which a co-located industrial activity is described.
- 4. "Commercial Treatment and Disposal Facilities" means facilities that receive, on a commercial basis, any produced hazardous waste (not their own) and treat or dispose of those wastes as a service to the generators. Such facilities treating and/or disposing exclusively residential hazardous wastes are not included in this definition.
- 5. "Landfill" means an area of land or an excavation in which wastes are placed for permanent disposal, and that is not a land application unit, surface impoundment, injection well, or waste pile.

- 6. "Land application unit" means an area where wastes are applied onto or incorporated into the soil surface (excluding manure spreading operations) for treatment or disposal.
- 7. "Municipal separate storm sewer system" (large and/or medium) means all municipal separate storm sewers that are either:
 - a. Located in an incorporated place (city) with a population of 100,000 or more as determined by the latest Decennial Census by the Bureau of Census (at the issuance date of this permit, Salt Lake City is the only city in Utah that falls in this category); or
 - b. Located in the counties with unincorporated urbanized populations of 100,000 or more, except municipal separate storm sewers that are located in the incorporated places, townships or towns within such counties (at the issuance date of this permit Salt Lake County is the only county that falls in this category); or
 - c. Owned or operated by a municipality other than those described in paragraph *a*. or *b*. (above) and that are designated by the *Director* as part of the large or medium municipal separate storm sewer system.
- 8. "NOI" means "notice of intent", it is an application form that is used to obtain coverage under the General Multi-Sector Permit for Storm Water Discharges Associated with Industrial Activity.
- 9. "NOT" means "notice of termination", it is a form used to terminate coverage under the General Multi-Sector Permit for Storm Water Discharges Associated with Industrial Activity.
- 10. "Point source" means any discernible, confined, and discrete conveyance, including but not limited to, any pipe, ditch, channel, tunnel, conduit, well, discrete fissure, container, rolling stock, concentrated animal feeding operation, landfill leachate collection system, vessel or other floating craft from which pollutants are or may be discharged. This term does not include return flows from irrigated agriculture or agricultural storm water runoff.
- 11. "Section 313 water priority chemical" means a chemical or chemical categories that:
 - a. Are listed at 40 CFR 372.65 pursuant to Section 313 of the Emergency Planning and Community Right-to-Know Act (EPCRA) (also known as Title III of the Superfund Amendments and Reauthorization Act (SARA) of 1986);
 - b. Are present at or above threshold levels at a facility subject to *EPCRA Section 313* reporting requirements; and
 - c. Meet at least one of the following criteria:
 - (1) Are listed in *Appendix D* of 40 CFR Part 122 on either Table II (organic priority pollutants), Table III (certain metals, cyanides, and phenols) or Table V (certain toxic pollutants and hazardous substances);

- (2) Are listed as a hazardous substance pursuant to Section 311(b)(2)(A) of the CWA at 40 CFR 116.4; or
- (3) Are pollutants for which EPA has published acute or chronic water quality criteria. See *Appendix III* of this permit. This appendix was revised based on final rulemaking EPA published in the *Federal Register* November 30, 1994.
- 12. "Significant materials" includes, but is not limited to: raw materials; fuels; materials such as solvents, detergents, and plastic pellets; finished materials such as metallic products; raw materials used in food processing or production; hazardous substances designated under *Section 101(14)* of *CERCLA*; any chemical the facility is required to report pursuant to *EPCRA Section 313*; fertilizers; pesticides; and waste products such as ashes, slag and sludge that have the potential to be released with storm water discharges.
- 13. "Significant spills" includes, but is not limited to: releases of oil or hazardous substances in excess of reportable quantities under *Section 311 of the Clean Water Act* (see 40 CFR 110.10 and CFR 117.21) or Section 102 of CERCLA (see 40 CFR 302.4).
- 14. "Storm water" means storm water runoff, snowmelt runoff, and surface runoff and drainage.
- 15. "SWDMR" means "storm water discharge monitoring report", a report of the results of storm water monitoring required by the permit. The Division of Water Quality provides the storm water discharge monitoring report form.
- 16. "Storm water associated with industrial activity" (UAC R317-8-3.8(6)(c) & (d)) means the discharge from any conveyance that is used for collecting and conveying storm water and that is directly related to manufacturing, processing or raw materials storage areas at an industrial plant. The term does not include discharges from facilities or activities excluded from the UPDES program. For the categories of industries identified in paragraphs (a) through (j) of this definition, the term includes, but is not limited to, storm water discharges from industrial plant yards; immediate access roads and rail lines used or traveled by carriers of raw materials, manufactured products, waste material, or byproducts used or created by the facility; material handling sites; refuse sites; sites used for the application or disposal of process waste waters (as defined in 40 CFR Part 401); sites used for the storage and maintenance of material handling equipment; sites used for residual treatment, storage, or disposal; shipping and receiving areas; manufacturing buildings; storage areas (including tank farms) for raw materials, and intermediate and finished products; and areas where industrial activity has taken place in the past and significant materials remain and are exposed to storm water. For the categories of industries identified in paragraph (k) of this definition, the term includes only storm water discharges from all areas (except access roads and rail lines) listed in the previous sentence where material handling equipment or activities, raw materials, intermediate products, final products, waste materials, by-products, or industrial machinery are exposed to storm water. For the purposes of this paragraph, material handling activities include the storage, loading and unloading, transportation, or conveyance of any raw material, intermediate product, finished product, by-product or waste product. The term excludes areas located on plant lands separate from the plant's industrial activities, such

as office buildings and accompanying parking lots as long as the drainage from the excluded areas is not mixed with storm water drained from the above described areas. Industrial facilities (including industrial facilities that are Federally, State, or municipally owned or operated that meet the description of the facilities listed in paragraphs (a) to (k) of this definition) include those facilities designated under *UAC R317-8-3.8(1)(a)5*. The following categories of facilities are considered to be engaging in "industrial activity" for purposes of this subsection:

- a. Facilities subject to storm water effluent limitations guidelines, new source performance standards, or toxic pollutant effluent standards under 40 CFR Subchapter N (except facilities with toxic pollutant effluent standards that are exempted under category (k) of this definition);
- b. Facilities classified as Standard Industrial Classifications 24 (except 2434), 26 (except 265 and 267), 28 (except 283 and 285), 29, 311, 32 (except 323), 33, 3441, 373;
- c. Facilities classified as Standard Industrial Classifications 10 through 14 (mineral industry) including active or inactive mining operations (except for areas of coal mining operations no longer meeting the definition of a reclamation area under 40 CFR 434.11(1) because the performance bond issued to the facility by the appropriate SMCRA authority has been released, or except for areas of non-coal mining operations that have been released from applicable State or Federal reclamation requirements after December 17, 1990) and oil and gas exploration, production, processing, or treatment operations, or transmission facilities that discharge storm water contaminated by contact with or that has come into contact with, any overburden, raw material, intermediate products, finished products, byproducts or waste products located on the site of such operations; inactive mining operations are mining sites that are not being actively mined, but that have an identifiable owner/operator;
- d. Hazardous waste treatment, storage, or disposal facilities, including those that are operating under interim status or a permit under Subtitle C of RCRA;
- e. Landfills, land application sites, and open dumps that have received any industrial wastes (waste that is received from any of the facilities described under this subsection) including those that are subject to regulation under *Subtitle D* of *RCRA*;
- f. Facilities involved in the recycling of materials, including metal scrapyards, battery reclaimers, salvage yards, and automobile junkyards, including but limited to those classified as Standard Industrial Classification 5015 and 5093;
- g. Steam electric power generating facilities, including coal handling sites;
- h. Transportation facilities classified as Standard Industrial Classifications 40, 41, 42 (except 4221-25), 43, 44, 45 and 5171 that have vehicle maintenance shops, equipment cleaning operations, or airport deicing operations. Only those portions of the facility that are either involved in vehicle maintenance (including vehicle rehabilitation, mechanical repairs, painting, fueling, and lubrication), equipment

cleaning operations, airport deicing operations, or that are otherwise identified under paragraphs (a) to (g) or (I) to (k) of this subsection are associated with industrial activity;

- i. Treatment works treating domestic sewage or any other sewage sludge or wastewater treatment device or system, used in the storage treatment, recycling, and reclamation of municipal or domestic sewage, including land dedicated to the disposal of sewage sludge that are located within the confines of the facility, with a design flow of 1.0 mgd or more, or required to have an approved pretreatment program under 40 CFR Part 403. Not included are farm lands, domestic gardens or lands used for sludge management where sludge is beneficially reused and that are not physically located in the confines of the facility, or areas that are in compliance with 40 CFR Part 503;
- j. Construction activity including clearing, grading and excavation activities except: operations that result in the disturbance of less than 5 acres of total land area that are not part of a larger common plan of development or sale;
- k. Facilities under Standard Industrial Classifications 20, 21, 22, 23, 2434, 25, 265, 267, 27, 283, 285, 30, 31 (except 311), 323, 34 (except 3441), 35, 36, 37 (except 373), 38, 39, 4221-25, (and that are not otherwise included within categories (a) to (j))
- 17. "Waste pile" means any non-containerized accumulation of solid, non-flowing waste that is used for treatment or storage.

DWQ-2016-015722

FACT SHEET STATEMENT OF BASIS PITMAN FAMILY FARMS PERMIT MODIFICATION UPDES PERMIT NUMBER: UT0020222 MAJOR MUNICIPAL

FACILITY CONTACTS

Mike Vance Pitman Family Farms, Inc. PO Box 308 Moroni, Utah 84646

DESCRIPTION OF PERMIT MODIFICATIONS

On December 16, 2014, the Utah Water Quality Board adopted *Utah Administrative Code (UAC) R317-1-3.3, Technology-Based Limits for Controlling Phosphorous Pollution.* The Technology-Based Phosphorous Effluent Limits (TBPEL) establishes new regulations for the discharge of phosphorus to surface waters and is self-implementing. The TBPEL rule includes the following requirements for non-lagoon wastewater treatment plants:

The TBPEL requires that all non-lagoon wastewater treatment works discharging wastewater to surface waters of the state shall provide treatment processes which will produce effluent less than or equal to an annual mean of 1.0 mg/L for total phosphorus. This TBPEL shall be achieved by January 1, 2020 unless a variance has been granted by DWQ. On December 30, 2019, DWQ approved the **PITMAN FAMILY FARMS** variance request not to extend beyond **January 1**, **2021** and with an interim total phosphorous annual average limit of **10.0** mg/L beginning January 1, 2020. This permit modification is incorporating the approved variance with the interim limits and dates that were previously public noticed in the local newspaper, in which no comments were received.

The permit effluent limits will incorporate the following changes:

Effluent Limitations Changes			
Parameter	Current	New	
Farameter	Annual Average	Annual Average	
Interim Total Phosphorous, mg/L (Effective		10.0 (Interim	
January 1, 2020 – December 31, 2020)	No Limit	Limit)	
Final Total Phosphorous, mg/L, (Effective		1.0	
January 1, 2021)	No Limit	1.0	

PERMIT DURATION

It is recommended that this permit modification be effective through the current permit expiration date, **September 30, 2022.**

Drafted by
Sarah Leavitt Ward
Environmental Scientist
Utah Division of Water Quality
Permit Modification Drafted December 17, 2019

DWQ-2019-019719

FACT SHEET AND STATEMENT OF BASIS NORBEST LLC WASTEWATER TREATMENT PLANT RENEWAL PERMIT: DISCHARGE, BIOSOLIDS & STORM WATER UPDES PERMIT NUMBER: UT0020222 UPDES BIOSOLIDS PERMIT NUMBER: UTL-020222 UPDES MULTI-SECTOR STORM WATER GENERAL PERMIT NUMBER: UTR0000000 MAJOR MUNICIPAL

FACILITY CONTACTS

Person Name: Matt Cook
Position: President/CEO
Phone Number: (435) 627-4268

Person Name: Natalie Fevold
Position: EH&S Director
Phone Number: (435) 436-8211

Facility Name: Norbest LLC Wastewater Treatment Plant

Mailing and Facility Address: PO Box 308

Moroni, Utah 84646

Telephone: (435) 436-8211

Actual Address: 350 South 300 West, Moroni, Utah 84646

DESCRIPTION OF FACILITY

The Norbest LLC Water Reclamation Facility (Norbest) consists of the following unit processes: mechanical screen, primary clarifier, pre-aeration basin then to the membrane bioreactor system with UV disinfection. The sludge is pumped to two aerobic digesters and then to the solids handling facility for dewatering. The facility has been in service since 1974 with a design capacity of 1.1 MGD. The plant is owned by Moroni City; Norbest LLC operates the plant, and contributes most of the plants influent. The facility is located at 350 West 300 South in Moroni, Sanpete County, Utah.

SUMMARY OF CHANGES FROM PREVIOUS PERMIT

Water quality based effluent limits have been implemented from a waste load analysis developed for this permit renewal. Changes include stricter effluent limits for total residual chlorine, ammonia (as N) as well as chronic WET monitoring during the irrigation season. These changes are due to the development of an updated Waste Load Analysis for Norbest WWTP.

Monthly metals monitoring is required due to the reasonable potential (RP) analysis from previous quarterly metals data.

Outfall 002 has been removed from this permit, as it is no longer in use.

Water Quality adopted UAC R317-1-3.3, Technology-Based Phosphorus Effluent Limit (TBPEL) Rule in 2014. The TBPEL rule as it relates to "non-lagoon" wastewater treatment plants establishes new regulations for the discharge of phosphorus to surface waters and is self-implementing. The TBPEL rule includes the following requirements for non-lagoon wastewater treatment plants:

The TBPEL requires that all non-lagoon wastewater treatment works discharging wastewater to surface waters of the state shall provide treatment processes which will produce effluent less than or equal to an annual mean of 1.0 mg/L for total phosphorus. This TBPEL shall be achieved by January 1, 2020.

The TBPEL discharging treatment works are required to implement, at a minimum, monthly monitoring of the following beginning July 1, 2015:

R317-1-3.3, D, 1	Influent for total	phosphorus	(as]	P) and	total	Kjeldahl	nitrogen	(as	N)
	concentrations;								

R317-1-3.3, D, 2. Effluent for total phosphorus and orthophosphate (as P), ammonia, nitrate-nitrite and total Kjeldahl nitrogen (an N);

In R317-1-3.3, D, 3 the rule states that all monitoring shall be based on 24-hour composite samples by use of an automatic sampler or a minimum of four grab samples collected a minimum of two hours apart.

DISCHARGE

DESCRIPTION OF DISCHARGE

Norbest has reported self-monitoring results on Discharge Monitoring Reports (DMRs) on a monthly basis.

Outfall	Description of Discharge Point

An 18" underground pipe runs southeast from the

treatment plant and discharges through a diffuser into the San Pitch River at latitude 39°30'52" and longitude

111°35'10".

RECEIVING WATERS AND STREAM CLASSIFICATION

The discharge from Outfall 001 flows into the San Pitch River and thence into the Sevier River. The irrigation canal is Class 4; the San Pitch River is Class 2B, 3C, 3D and 4, according to Utah Administrative Code (UAC) R317-2-12.7:

Class 2B -Protected for infrequent primary contact recreation. Also protected for secondary contact recreation where there is a low likelihood of ingestion of water or a low degree of bodily

contact with the water. Examples include, but are not limited to, wading, hunting, and

fishing.

Class 3C -protected for nongame fish and other aquatic life, including the necessary aquatic

organisms in their food chain.

Class 3D -protected for waterfowl, shore birds and other water-oriented wildlife not included in

Classes 3A, 3B, or 3C, including the necessary aquatic organisms in their food chain.

Class 4 -protected for agricultural uses including irrigation of crops and stock watering.

BASIS FOR EFFLUENT LIMITATIONS

Limitations on total suspended solids (TSS), biochemical oxygen demand (BOD5), *E. coli*, pH and percent removal for BOD5 and TSS are based on current Utah Secondary Treatment Standards, UAC R317-1-3.2. The oil and grease limit is based on best professional judgment (BPJ). The permit limit for total dissolved solids is based on the state-wide standard for all class 4 waters, which are protective of agricultural uses, UAC R317-2-14.

Permit limits for ammonia, total residual chlorine (TRC), dissolved oxygen and the chronic WET effluent limit are based upon water quality standards obtained from the waste load analysis (WLA). The WLA indicates that these limitations should be sufficiently protective of water quality, in order to meet State water quality standards in the receiving waters. An Antidegradation Level II review was not required since the Level I review shows no change in plant operation or flow.

Reasonable Potential Analysis

Since January 1, 2016, DWQ has conducted reasonable potential analysis (RP) on all new and renewal applications received after that date. RP for this permit renewal was conducted following DWQ's September 10, 2015 Reasonable Potential Analysis Guidance (RP Guidance). There are four outcomes defined in the RP Guidance: Outcome A, B, C, or D. These Outcomes provide a frame work for what routine monitoring or effluent limitations are required.

Based on the initial RP screening of the past 4 years of reported metals data from Norbest, the following will now have effluent limits: arsenic, copper and nickel. These parameters exceeded the most stringent end of pipe chronic water quality standards at least once, which require an effluent limit to be included. In addition, the initial RP screening for cadmium, lead, selenium and mercury indicates increase monitoring is required. The past 4 years of quarterly data for Cadmium, Lead Selenium and Mercury included mostly non-detect values, with a minimum reporting limit (MRL) near or above the most restrictive water quality standards. Based on the lack of sufficiently accurate metals concentration effluent data for Norbest, monthly monitoring of all metals, utilizing appropriate methods, is required with this permit renewal. A copy of the initial RP screening is included at the end of this Fact Sheet.

The permit limitations are:

	Effluent Limitations *a				
Parameter	Maximum Monthly Avg	Maximum Weekly Avg	Yearly Average	Daily Minimum	Daily Maximum
Total Flow	1.1				
BOD ₅ , mg/L BOD ₅ Min. % Removal	25 85	35 			
TSS, mg/L TSS Min. % Removal	25 85	35 			
Dissolved Oxygen, mg/L				5.5	
Total Ammonia (as N), mg/L Summer (Jul-Sep)	4.2				23.7
Fall (Oct-Dec)	12.5				35.0
Winter (Jan-Mar)	24.2				75.2
Spring (Apr-Jun)	5.3				26.0
TRC, mg/L Spring Summer	0.017 0.016	 	 	 	0.030 0.029
Fall	0.115				0.206
Winter	0.115				0.206
E-Coli, No./100mL	126	157			
WET, Acute Biomonitoring					$\begin{array}{c} \text{LC}_{50}> \\ 100\% \\ \text{effluent} \end{array}$
WET, Chronic Biomonitoring	1			-	IC ₂₅ > 63% effluent
Oil & Grease, mg/L					10.0
pH, Standard Units				6.5	9
Arsenic	0.299			-	0.439
Copper	0.038				0.052
Nickel	0.213				1.57
TDS, mg/L					1200

NA – Not Applicable.

SELF-MONITORING AND REPORTING REQUIREMENTS

The following self-monitoring requirements are different from the previous permit. The permit will require reports to be submitted monthly and annually, as applicable, on the NetDMR system, due 28 days after the end of the monitoring period. Lab sheets for biomonitoring must be attached to the biomonitoring NetDMR submittal. Lab sheets for metals and toxic organics must be attached to the NetDMR submittal.

Self-Monitoring and Reporting Requirements *a				
Parameter	Frequency	Sample Type	Units	
Total Flow *b, *c	Continuous	Recorder	MGD	
BOD ₅ , Influent *d	2 X weekly	Composite	mg/L	
Effluent	2 X weekly	Composite	mg/L	
TSS, Influent *d	2 X weekly	Composite	mg/L	
Effluent	2 X weekly	Composite	mg/L	
E. Coli	2 X weekly	Grab	No./100mL	
рН	2 X weekly	Grab	SU	
Total Ammonia (as N)	2 X weekly	Composite	mg/L	
DO	2 X weekly	Grab	mg/L	
	2 X per irrigation and non-			
	irrigation season, once per			
WET – Biomonitoring *f	quarter in each season			
Ceriodaphnia - Acute	Oct, Nov, Dec, Jan, Feb, Mar	Composite	Pass/Fail	
Ceriodaphnia - Chronic	Apr, May, June, Jul, Aug, Sept	Composite	Pass/Fail	
Fathead Minnows - Acute	Oct, Nov, Dec, Jan, Feb, Mar	Composite	Pass/Fail	
Fathead Minnows - Chronic	Apr, May, June, Jul, Aug, Sept	Composite	Pass/Fail	
TRC, mg/L,	2 X weekly	Grab	mg/L	
Oil & Grease *e	Monthly	Grab	mg/L	
Orthophosphate, (as P)				
Effluent	Monthly	Composite	mg/L	
Phosphorus, Total				
Influent	Monthly	Composite	mg/L	
Effluent	Monthly	Composite	mg/L	
Total Kjeldahl Nitrogen,				
TKN (as N)				
Influent	Monthly	Composite	mg/L	
Effluent	Monthly	Composite	mg/L	
Nitrate, NO3	Monthly	Composite	mg/L	
Nitrite, NO2	Monthly	Composite	mg/L	
TDS, mg/L	Monthly	Composite	mg/L	
Temperature	Monthly	Composite	degrees F	
Metals, Influent	Quarterly	Composite	mg/L	
Effluent	Monthly	Composite	mg/L	

^{*}a See Definitions, *Part VIII*, for definition of terms.

^{*}b Flow measurements of influent/effluent volume shall be made in such a manner that the permittee can affirmatively demonstrate that representative values are being obtained.

^{*}c If the rate of discharge is controlled, the rate and duration of discharge shall be reported.

^{*}d In addition to monitoring the final discharge, influent samples shall be taken and analyzed for this constituent at the same frequency as required for this constituent in the discharge.

- *e Oil & Grease sampled when sheen is present or visible. If no sheen is present or visible, report NA.
- *f WET testing shall occur four times a year, two times during the irrigation season, and two times during the non-irrigation season. WET tests shall be at least 45 days apart. Acute WET testing shall be conducted during non-irrigation season, and chronic Toxicity testing during the irrigation season. Both species will be tested each quarter.

BIOSOLIDS

For clarification purposes, sewage sludge is considered solids, until treatment or testing shows that the solids are safe, and meet beneficial use standards. After the solids are tested or treated, the solids are then known as biosolids. Class A biosolids, may be used for high public contact sites, such as home lawns and gardens, parks, or playing fields, etc. Class B biosolids may be used for low public contact sites, such as farms, rangeland, or reclamation sites, etc.

SUBSTANTIAL BIOSOLIDS TREATMENT CHANGES

None

DESCRIPTION OF TREATMENT AND DISPOSAL

After the influent is screened the solids are stabilized in the membrane bioreactor plant, and de-watered with a belt press to about 15 percent solids. After the solids are dewatered with the belt press, The MWRF hauls the solids off site and composts the solids to achieve Class A biosolids standards. To achieve Class A requirements, the windrows need to maintain a temperature of at least 131° F (55° C), for at least 15 days, and be turned a minimum of five times during those fifteen days. If the product fails to meet Class A standards, the product cannot be sold or given away to the public and must be disposed in a sanitary landfill and be covered daily with soil or another approved material for vector attraction reduction.

SELF-MONITORING REQUIREMENTS

Under 40 CFR 503.16(a) (1), the self-monitoring requirements are based upon the amount of biosolids disposed per year and shall be monitored according to the chart below.

Minimum Frequency of Monitoring (40 CFR Part 503.16, 503.26. and 503.46)			
Amount of Biosolid	s Disposed Per Year	Monitoring Frequency	
Dry US Tons	Dry Metric Tons	Per Year or Batch	
> 0 to < 320	> 0 to < 290	Once Per Year or Batch	
> 320 to < 1650	> 290 to < 1,500	Once a Quarter or Four Times	
> 1,650 to < 16,500	> 1,500 to < 15,000	Bi-Monthly or Six Times	
> 16,500	> 15,000	Monthly or Twelve Times	

In the past, Norbest has on average disposed of 240 DMT of biosolids a year, therefore they need to sample at least one time a year. The operators at the facility recently changed, and for 2015 and 2016 Norbest failed to provide an annual biosolids report. Norbest will need to develop and submit a Biosolids Management Plan to the Division for review within six (6) months of issuing the permit.

Landfill Monitoring

Under 40 CFR 258, the landfill monitoring requirements include a paint filter test. If the biosolids do not pass a paint filter test, the biosolids cannot be disposed in the sanitary landfill (40 CFR 258.28(c) (1).

BIOSOLIDS LIMITATIONS

Heavy Metals

Class A Biosolids for Home Lawn and Garden Use

The intent of the heavy metals regulations of Table 3, 40 CFR 503.13 is to ensure the heavy metals do not build up in the soil in home lawn and gardens to the point where the heavy metals become phytotoxic to plants. The permittee will be required to produce an information sheet (see Part III. C. of the permit) to made available to all people who are receiving and land applying Class A biosolids to their lawns and gardens. If the instructions of the information sheet are followed to any reasonable degree, the Class A biosolids will be able to be land applied year after year, to the same lawns and garden plots without any deleterious effects to the environment. The information sheet must be provided to the public, because the permittee is not required, nor able to track the quantity of Class A biosolids that are land applied to home lawns and gardens.

Class A Requirements With Regards to Heavy Metals

If the biosolids are to be applied to a lawn or home garden, the biosolids shall not exceed the maximum heavy metals in Table 1 and the monthly average pollutant concentrations in Table 3 (see Table 1 and Table 3 below). If the biosolids do not meet these requirements, the biosolids cannot be sold or given away for applications to home lawns and gardens.

Class B Requirements for Agriculture and Reclamation Sites

The intent of the heavy metals regulations of Tables 1, 2 and 3, of 40 CFR 503.13 is to ensure that heavy metals do not build up in the soil at farms, forest land, and land reclamation sites to the point where the heavy metals become phytotoxic to plants. The permittee will be required to produce an information sheet (see Part III. C. of the permit) to be handed out to all people who are receiving and land applying Class B biosolids to farms, ranches, and land reclamation sites (if biosolids are only applied to land owned by the permittee, the information sheet requirements are waived). If the biosolids are land applied according to the regulations of 40 CFR 503.13, to any reasonable degree, the Class B biosolids will be able to be land applied year after year, to the same farms, ranches, and land reclamation sites without any deleterious effects to the environment.

Class B Requirements With Regards to Heavy Metals

If the biosolids are to be land applied to agricultural land, forest land, a public contact site or a reclamation site it must meet at all times:

The maximum heavy metals listed in Table 1 and the heavy metals loading rates in Table 2; or

The maximum heavy metals in Table 1 and the monthly heavy metals concentrations in Table 3.

Tables 1, 2, and 3 of Heavy Metal Limitations

Polluta	Pollutant Limits, (40 CFR Part 503.13(b)) Dry Mass Basis				
Heavy Metals	Table 1	Table 2	Table 3	Table 4	
	Ceiling Conc. Limits, (mg/kg)	CPLR ¹ , (mg/ha)	Pollutant Conc. Limits, (mg/kg)	APLR ² , (mg/ha-yr)	
Total Arsenic	75	41	41	41	
Total Cadmium	85	39	39	39	
Total Copper	4300	1500	1500	1500	
Total Lead	840	300	300	300	
Total Mercury	57	17	17	17	
Total Molybdenum	75	N/A	N/A	N/A	
Total Nickel	420	420	420	420	
Total Selenium	100	100	100	100	
Total Zinc	7500	2800	2800	2800	

Any violation of these limitations shall be reported in accordance with the requirements of Part III.F.1. of the permit .If the biosolids do not meet these requirements they cannot be land applied.

Pathogens

The Pathogen Control class listed in the table below must be met;

Pathogen Control Class		
Class A	Class B	
B Salmonella species –less than three (3) MPN ³ per four (4) grams total solids (or less than 1,000 fecal coliforms per gram total solids)	Fecal Coliforms –less than 2,000,000 colony forming units (CFU) per gram total solids	
Enteric viruses –less than one (1) MPN (or plaque forming unit) per four (4) grams total solids		
Viable helminth ova –less than one (1) MPN per four (4) grams total solids		

Class A Requirements for Home Lawn and Garden Use

If biosolids are land applied to home lawns and gardens, the biosolids need to be treated by a specific process to further reduce pathogens (PFRP), and meet a microbiological limit of less than less than 3 most probable number (MPN) of *Salmonella* per 4 grams of total solids (or less than 1,000 most probable

¹ CPLR -- Cumulative Pollutant Loading Rate

² APLR – Annual Pollutant Loading Rate

³ MPN –Most Probable Number

number (MPN/g) of fecal coliform per gram of total solids) to be considered Class A biosolids. Norbest will achieve PFRP through a method of Composting.

1. Windrow Method-

Using the windrow method of composting, the temperature needs to be maintained at 55 °C (131 °F) or higher for fifteen days, with a minimum of five turnings during those fifteen days,

The composting method is found under (40 CFR 503.32(a) (8) (ii)).

The practice of sale or giveaway to the public is an acceptable use of biosolids of this quality as long as the biosolids continue to meet Class A standards with respect to pathogens. If the biosolids do not meet Class A pathogen standards the biosolids cannot be sold or given away to the public, and the permittee will need find another method of beneficial use or disposal.

Pathogens Class B

If biosolids are to be land applied for agriculture or land reclamation the solids need to be treated by a specific process to significantly reduce pathogens (PSRP). The PSRP may be accomplished through composting:

- 1. Under 40 CFR 503.32 (b)(2), Norbest may test the biosolids and must meet a microbiological limit of less than 2,000,000 MPN of fecal coliform per gram for the biosolids to be considered Class B biosolids with respect to pathogens.
- 2. Under 40 CFR 503.32 (b) (3) the PSRP may be accomplished through composting. To achieve this, the temperature must be above 40° C (104° F) or higher, and remain at 40° C or higher for a minimum of five days. For four hours, during the five days, the temperature needs to exceed 55° C (113° F).

Vector Attraction Reduction (VAR)

If the biosolids are land applied Norbest will be required to meet VAR through the use of a method of listed under 40 CFR 503.33. Norbest intends to meet the vector attraction reduction requirements through one of the methods listed below.

- 1. Under 40 CFR 503.33(b)(1), the solids need to be treated through anaerobic digestion for at least 15 days at a temperature of a least 35° C (95° F) with a 38% reduction of volatile solids.
- 2. Under 40 CFR 503.33(b)(5) the solids need treated through composting with a temperature of 40° C (104° F) or higher for at least 14 days with an average temperature of over 45° C (113° F).

If the biosolids do not meet a method of VAR, the biosolids cannot be land applied.

If the permittee intends to use another one of the listed alternatives in 40 CFR 503.33, the Director and the EPA must be informed at least thirty (30) days prior to its use. This change may be made without additional public notice

Landfill Monitoring

Under 40 CFR 258, the landfill monitoring requirements include a paint filter test to determine if the biosolids exhibit free liquid. If the biosolids do not pass a paint filter test, the biosolids cannot be

disposed in the sanitary landfill (40 CFR 258.28(c) (1).

Record Keeping

The record keeping requirements from 40 CFR 503.17 is included under Part III.G. of the permit. The amount of time the records must be maintained are dependent on the quality of the biosolids in regards to the metals concentrations. If the biosolids continue to meet the metals limits of Table 3 of 40 CFR 503.13, and are sold or given away the records must be retained for a minimum of five years. If the biosolids are disposed in a landfill the records must retained for a minimum of five years.

Reporting

Norbest must report annually as required in 40 CFR 503.18. This report is to include the results of all monitoring performed in accordance with Part III.B of the permit, information on management practices, biosolids treatment, and certifications. This report is due no later than February 19 of each year. Each report is for the previous calendar year.

MONITORING DATA

METALS MONITORING DATA

Norbest is required to sample for metals at least once (1 time) a year. Norbest sampled the Class A compost 0 times. All biosolids distributed for land application in 2016 met *Table 3* of 40 CFR 503.13; therefore the Norbest biosolids qualify as EQ with regards to metals. The monitoring data is below.

Moroni Metals Monitoring Data 2016

	Norbest Metals N	Monitoring Data	
Parameter	Table 3, mg/kg (Exceptional Quality)	Average, mg/kg	Maximum, mg/kg
Arsenic	41.0	8.5	14.5
Cadmium	39.0	1.1	2
Copper	1,500.0	301	369
Lead	300.0	5.6	6.2
Mercury	17.0	0.04	0.08
Molybdenum	75.0	4.4	5.4
Nickel	400.0	12.1	13.3
Selenium	36.0	3.9	5
Zinc	2,800.0	397	440

PATHOGEN MONITORING DATA (Aerobic Compost)

Norbest is required to monitor the composted biosolids for pathogens at least once (1 time) a year. Norbest has the choice to sample for *fecal* coliform or *salmonella*, and the Norbest chose *fecal coliform*. Each monitoring episode needs to consist of seven samples, for a total 7 samples. The monitoring data is below.

Norbest fecal coliform Monitoring Data (Compost)

Geometric Mean of 7 Samples, MPN/gm	Maximum of 7 Samples, MPN/gm
18.8	441

STORM WATER

STORMWATER REQUIREMENTS

Storm water provisions are included in this combined UPDES permit.

The storm water requirements are based on the UPDES Multi-Sector General Permit for Storm Water Discharges for Industrial Activity, General Permit No. UTR000000 (MSGP). All sections of the MSGP that pertain to discharges from wastewater treatment plants have been included and sections which are redundant or do not pertain have been deleted.

The permit requires the preparation and implementation of a storm water pollution prevention plan for all areas within the confines of the plant. Elements of this plan are required to include:

- 1. The development of a pollution prevention team:
- 2. Development of drainage maps and materials stockpiles:
- 3. An inventory of exposed materials:
- 4. Spill reporting and response procedures:
- 5. A preventative maintenance program:
- 6. Employee training:
- 7. Certification that storm water discharges are not mixed with non-storm water discharges:
- 8. Compliance site evaluations and potential pollutant source identification, and:
- 9. Visual examinations of storm water discharges.

Norbest is currently covered under the UPDES Multi Sector General Permit for Industrial Activities.

PRETREATMENT REQUIREMENTS

The permittee has not been designated for pretreatment program development because it does not meet conditions which necessitate a full program. The flow through the plant is less than five (5) MGD, and although the plant is owned by Moroni City, Norbest LLC operates the plant, and contributes most of the plants influent.

Although the permittee does not have to develop a State-approved pretreatment program, any wastewater discharges to the sanitary sewer are subject to Federal, State and local regulations. Pursuant to Section 307 of the Clean Water Act, the permittee shall comply with all applicable Federal General Pretreatment Regulations promulgated, found in 40 CFR 403 and the State Pretreatment Requirements found in UAC R317-8-8.

An industrial waste survey (IWS) is required of the permittee as stated in Part II of the permit. The IWS is to assess the needs of the permittee regarding pretreatment assistance. The IWS is required to be submitted within sixty (60) days after the issuance of the permit. If an Industrial User begins to discharge or an existing Industrial User changes their discharge the permittee must resubmit an IWS no later than sixty days following the introduction or change as stated in Part II of the permit.

It is required that the permittee submit for review any local limits that are developed to the Division of Water Quality for review. If local limits are developed it is required that the permittee perform an annual evaluation of the need to revise or develop technically based local limits for pollutants of concern, to implement the general and specific prohibitions 40 CFR, Part 403.5(a) and Part 403.5(b). This evaluation may indicate that present local limits are sufficiently protective, need to be revised or should be developed.

BIOMONITORING REQUIREMENTS

A nationwide effort to control toxic discharges where effluent toxicity is an existing or potential concern is regulated in accordance with the State of Utah Permitting and Enforcement Guidance Document for Whole Effluent Toxicity Control (biomonitoring). Authority to require effluent biomonitoring is provided in Permit Conditions, UAC R317-8-4.2, Permit Provisions, UAC R317-8-5.3 and Water Quality Standards, UAC R317-2-5 and R317 -2-7.2.

Norbest LLC has conducted quarterly acute biomonitoring during the previous permit cycle utilizing both *Ceriodaphnia* and *Pimephales* each quarter. Results of this biomonitoring showed that toxicity occurred in 5 *pimephales* acute tests, and once when using *ceriodaphnia*. These tests were all repeated, with passing results, therefore no TIE studies were conducted. No WET limits have been included previously. During a review of compliance effluent testing, high concentrations of metals have been demonstrated at least once during the previous permit cycle. Additionally, in June and August of 2016, acute testing showed acute toxicity which correlated to low dissolved oxygen exceedances.

Further, current UDWQ WET guidance indicates chronic toxicity testing should be implemented when effluent makes up more than 5% of receiving water flows. In the case of Norbest, the season has been split between irrigation and non-irrigation seasons. Non-irrigation months include October, November, December, January, February and March. During these months, effluent from the Norbest plant makes up approximately 5% of the receiving water flows, which only requires acute toxicity testing. The irrigation season will be the months of April, May, June, July, August and September. During these months, effluent from the Norbest plant makes up approximately 60% of the receiving water flows, which requires only chronic toxicity testing. Both *Ceriodaphnia* and *Pimephales* will be tested each biomonitoring event.

Since the Permittee is a major municipal discharger, and has had a pattern of sporadic WET failures, this renewal permit will contain WET limits and require seasonal acute and chronic whole effluent (WET) testing depending on the irrigation season. In the non-irrigation season acute testing with two species will be required and in the irrigation season chronic testing using two species will be required. The permit will contain standard requirements for accelerated testing upon failure of a WET test and a PTI (Preliminary Toxicity Investigation) and TRE (Toxicity Reduction Evaluation) as necessary.

PERMIT DURATION

It is recommended that this permit be effective for a duration of five (5) years.

Drafted by
Nate Nichols, Discharge
Jennifer Robinson, Pretreatment
Michael George, Storm Water
Ken Hoffman, Reasonable Potential Analysis
Dave Wham, Wasteload Analysis
Daniel Griffin, Biosolids
Utah Division of Water Quality, (801) 536-4300

PUBLIC NOTICE

Began: June 14, 2017 Ended: July 14, 2017

Comments will be received at: 195 North 1950 West

PO Box 144870

Salt Lake City, UT 84114-4870

The Public Noticed of the draft permit was published in the San Pete Messenger.

During the public comment period provided under R317-8-6.5, any interested person may submit written comments on the draft permit and may request a public hearing, if no hearing has already been scheduled. A request for a public hearing shall be in writing and shall state the nature of the issues proposed to be raised in the hearing. All comments will be considered in making the final decision and shall be answered as provided in R317-8-6.12.

ADDENDUM TO FSSOB

During finalization of the Permit certain dates, spelling edits and minor language corrections were completed. Due to the nature of these changes they were not considered Major and the permit is not required to be re-Public Noticed.

Responsiveness Summary

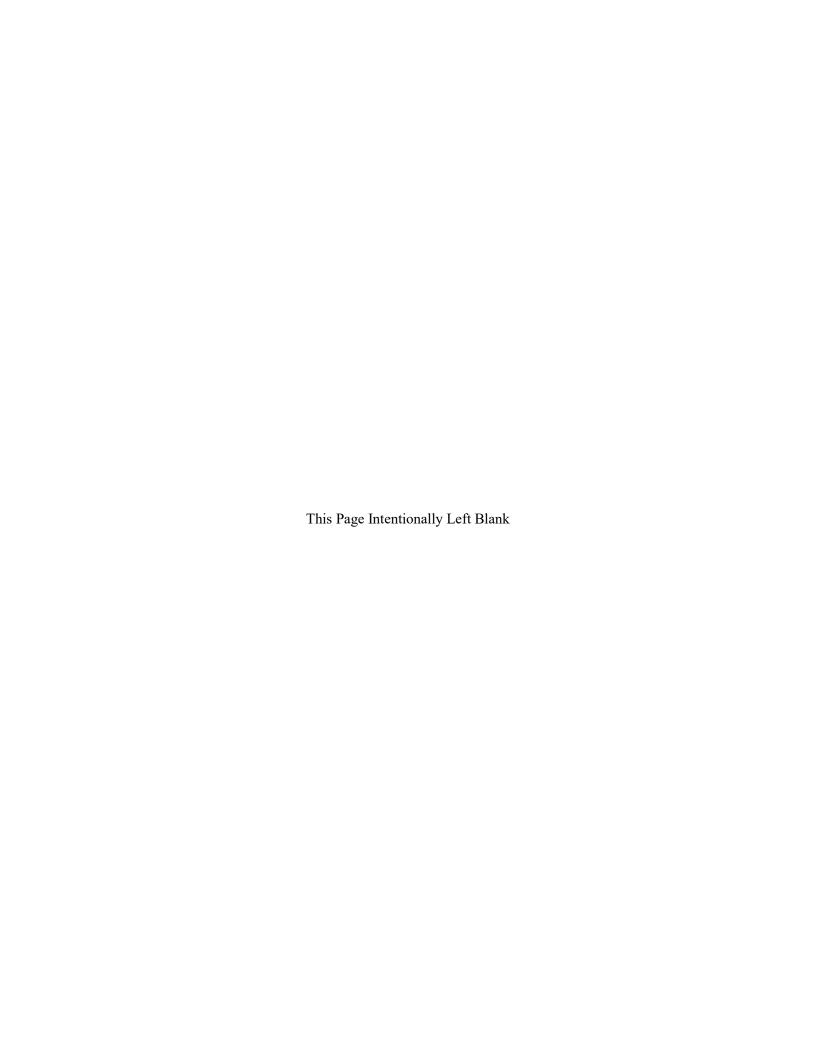
During the public comment period for this permit renewal, 4 individuals submitted 10 comments. Based on our review of the comments received in accordance with *UAC R317-8-6.10(5)*, none of the comments were found to warrant a major modification of the draft permit. Copies of these comments and Division responses can be obtained by contacting Nate Nichols at 801-536-4320 or nnichols@utah.gov.

Norbest LLC, FSSOB UT0020222 Page 14

This Page Intentionally Left Blank

ATTACHMENT 1

Industrial Waste Survey



Industrial Pretreatment Wastewater Survey

Do you periodically experience any of the following treatment works problems? foam, floaties or unusual colors

plugged collection lines caused by grease, sand, flour, etc.

discharging excessive suspended solids, even in the winter

smells unusually bad

waste treatment facility doesn't seem to be treating the waste right



Perhaps the solution to a problem like one of these may lie in investigating the types and amounts of wastewater entering the sewer system from industrial users.

An industrial user (IU) is defined as a non-domestic user discharging to the waste treatment facility which meets any of the following criteria:

1. has a lot of process wastewater (5% of the flow at the waste treatment facility or more than 25,000 gallons per work day.)

Examples: Food processor, dairy, slaughterhouse, industrial laundry.

2. is subject to Federal Categorical Pretreatment Standards;

Examples: metal plating, cleaning or coating of metals, blueing of metals, aluminum extruding,

circuit board manufacturing, tanning animal skins, pesticide formulating or

packaging, and pharmaceutical manufacturing or packaging,

3. is a concern to the POTW.

Examples: septage hauler, restaurant and food service, car wash, hospital, photo lab, carpet

cleaner, commercial laundry.

All users of the water treatment facility are **prohibited** from making the following types of discharges:

- 1. A discharge which creates a fire or explosion hazard in the collection system.
- 2. A discharge which creates toxic gases, vapor or fumes in the collection system.
- 3. A discharge of solids or thick liquids which creates flow obstructions in the collection system.
- 4. An acidic discharge (low pH) which causes corrosive damage to the collection system.
- 5. Petroleum oil, nonbiodegradable cutting oil, or products of mineral oil origin in amounts that will cause problems in the collection system or at the waste treatment facility.
- 6. Waste haulers are prohibited from discharging without permission. (No midnight dumping!)

When the solution to a sewer system problem may be found by investigating the types and amounts of wastewater entering the sewer system discharged from IUs, it's appropriate to conduct an Industrial Waste Survey.

An Industrial Waste Survey consists of:

Step 1: Identify Industrial Users

Make a list of all the commercial and industrial sewer connections.

Sources for the list:

business license, building permits, water and wastewater billing, Chamber of Commerce, newspaper, telephone book, yellow pages.

Split the list into two groups:

domestic wastewater only--no further information needed everyone else (IUs)

Step 2: Preliminary Inspection

Go visit each IU identified on the "everybody else" list.

Fill out the **Preliminary Inspection Form** during the site visit.

Step 3: Informing the State

Please fax or send a copy of the Preliminary inspection form (both sides) to:

Jennifer Robinson

Division of Water Quality 288 North 1460 West P.O. Box 144870 Salt Lake City, UT 84114-4870

Phone: (801) 536-4383 Fax: (801) 536-4301

E-mail: jenrobinson@utah.gov

PRELIMINARY INSPECTION FORM INSPECTION DATE ____/

Name of Business Address	Person ContactedPhone Number
Description of Business	
Principal product or service:	
Raw Materials used:	
Production process is: [] Batch []	Continuous [] Both
Is production subject to seasonal variations, briefly describe seasonal productions.	
This facility generates the following type	es of wastes (check all that apply):
 Domestic wastes Cooling water, non-contact Cooling water, contact Equipment/Facility wash-down Storm water runoff to sewer 	(Restrooms, employee showers, etc.) 3. [] Boiler/Tower blowdown 5. [] Process 7. [] Air Pollution Control Unit 9. [] Other describe
Wastes are discharged to (check all that	apply):
 Sanitary sewer Surface water Waste haulers Other (describe) Name of waste hauler(s), if used 	[] Storm sewer[] Ground water[] Evaporation
Is a grease trap installed? Yes No Is it operational? Yes No	
 Does the business discharge a lot of proc More than 5% of the flow to the v More than 25,000 gallons per work 	waste treatment facility? Yes No

Does the business do any of the following:	
 Adhesives Aluminum Forming Battery Manufacturing Copper Forming Electric & Electronic Components Explosives Manufacturing Foundries Inorganic Chemicals Mfg. or Packaging Industrial Porcelain Ceramic Manufacturing Iron & Steel Metal Finishing, Coating or Cleaning Mining Nonferrous Metals Manufacturing Organic Chemicals Manufacturing or Packaging Paint & Ink Manufacturing Pesticides Formulating or Packaging Petroleum Refining Pharmaceuticals Manufacturing or Packaging Plastics Manufacturing Rubber Manufacturing Soaps & Detergents Manufacturing Steam Electric Generation Tanning Animal Skins Textile Mills 	 Car Wash Carpet Cleaner Dairy Food Processor Hospital Laundries Photo Lab Restaurant & Food Service Septage Hauler Slaughter House
Are any process changes or expansions planned during the second of the s	·
	Inspector
Please send a copy of the preliminary inspection form	Waste Treatment Facility 1 (both sides) to:
Jennifer Robinson	

Jennifer Robinson Division of Water Quality P. O. Box 144870 Salt Lake City, Utah 84114-4870

Phone: (801) 536-4383 Fax: (801) 536-4301

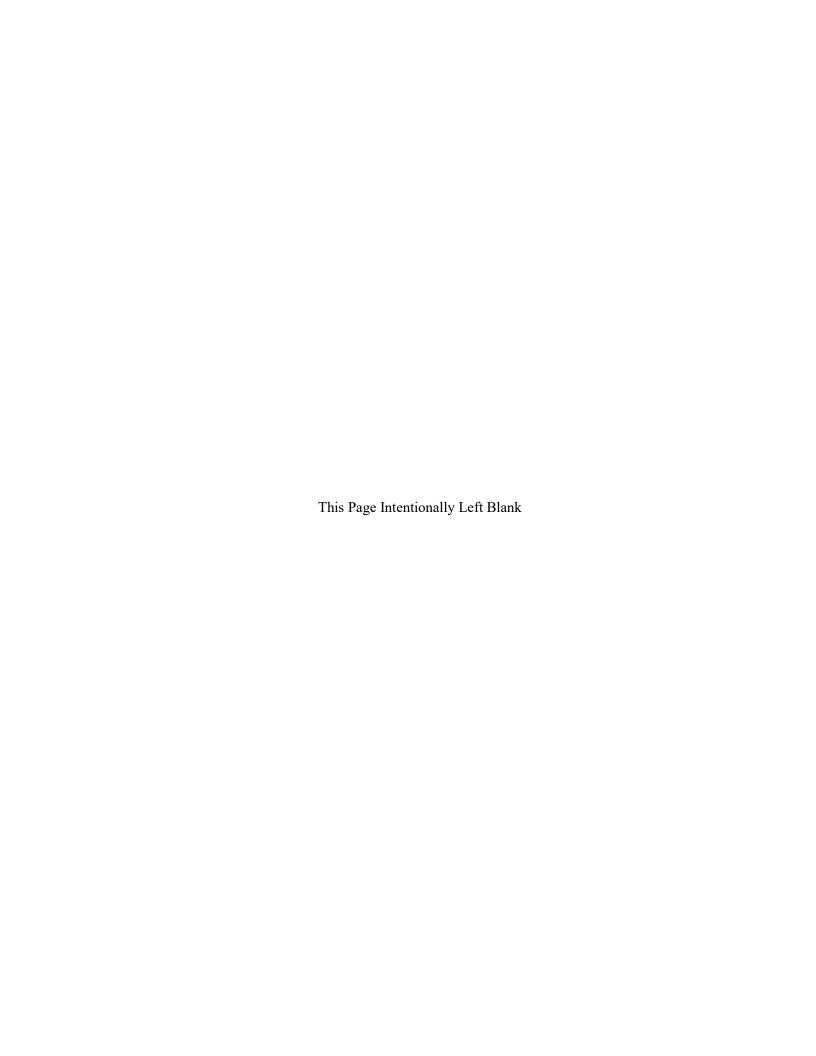
E-Mail: jenrobinson@utah.gov

	Industrial User	Jurisdiction	SIC Codes	Categorical Standard Number	Total Average Process Flow (gpd)	Total Average Facility Flow (gpd)	Facility Description
1							
2							
3							
4							
5							
6							
7							
8							
9							
10							
11							



ATTACHMENT 2

Effluent Monitoring Data



Effluent Monitoring Data.

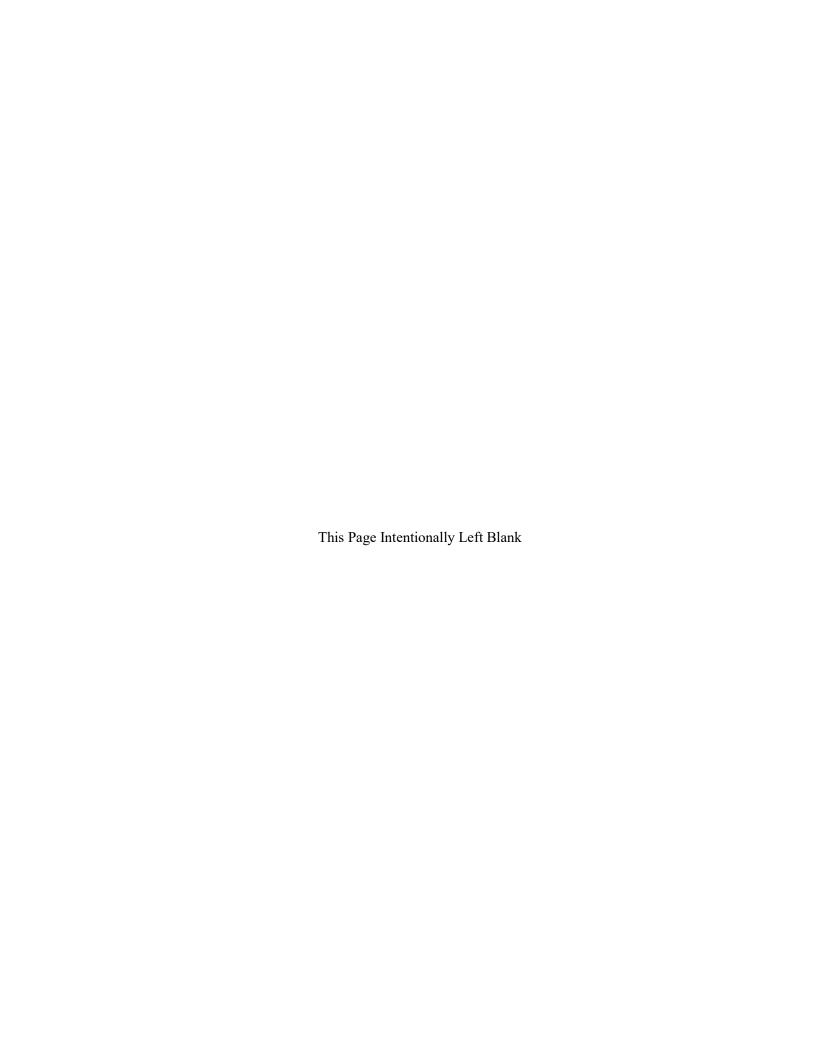
	Flow		рН	0 & G	E.	coli	В	OD5	-	TSS
Month	Max	Min	Max	Max	Acute	Chronic	Acute	Chronic	Acute	Chronic
3/31/2013	.71	7.3	7.7	<5	<1	<1	<2	<2	<4	<4
4/30/2013	.72	7.67	8.6	<5	1	1	2	2	4.1	4
5/31/2013	.73	7.3	8.2	<5	1.5	1.1	2	2	4	4
6/30/2013	.68	8	8.3	<5	3	1.8	2	2	4	4
7/31/2013	.75	7	8.3	<5	2.5	1.2	2	2	4	4
8/31/2013	.73	8.1	8.5	<5	8	2.7	2	2	4	4
9/30/2013	.7	8	8.2	<5	36	12.8	2	2	4	4
10/31/2013	.73	7.8	8.2	<5	26.5	9	3.2	2.4	4	4
11/30/2013	.89	7.8	8.2	<5	2	1.3	2	2	6.3	4.6
12/31/2013	.96	7.6	8.3	5	1	1	2	2	4	4
1/31/2014	.61	7.8	8.2	<5	1	1	2	2	4	4
2/28/2014	.6	7.8	8.1	<5	1.5	1.1	2	2	4	4
3/31/2014	.63	7.6	8.1	<5	1	1	2	2	4	4
4/30/2014	.58	7.8	8.2	<5	1.4	1.1	2	2	4	4
5/31/2014	.68	7.8	8.3	<5	3.1	1.2	2	2	4.5	4.1
6/30/2014	.65	7.6	8.1	<5	2.5	1.2	5.3	3.1	4	4
7/31/2014	.68	7.8	8	<5	130	19.2	6.7	4.4	4	4
8/31/2014	.67	7.9	8.1	<5	10	4.8	4.4	3.1	4	4
9/30/2014	.65	7.99	8.1	<5	2.5	1.3	4.7	2.8	4	4
10/31/2014	.73	7.78	8.1	<5	1.5	1.2	3.6	3	4	4
11/30/2014	1.07	7.9	8.5	<5	7	2.1	3.6	2.5	4	4
12/31/2014	.97	8	8.62	<5	4.4	1.6	3.2	2.5	4	4
1/31/2015	.89	8.2	8.7	<5	1	1	2	2	4	1
2/28/2015	.55	7.9	8.5	<5	1	1	2	2	4	4
3/31/2015	.63	8.19	8.8	<5	1.1	1	2	2	4	4
4/30/2015	.65	8.08	8.6	<5	1	1	3.2	2.3	4	4
5/31/2015	.54	8.09	8.68	5	8.3	2.6	2	2	4	4
6/30/2015	.54	7.79	8.42	5	6	3	2.6	2.2	5.8	4.5
7/31/2015	.7	8.11	8.4	5	8.7	1.9	2	2	4	4
8/31/2015	.67	8.14	8.42	<5	12.2	2.2	<2	<2	<4	<4
9/30/2015	.63	8.21	8.54	<5	<1	<1	<2	<2	<4	<4
10/31/2015	.67	8.28	8.47	<5	1.4	1.1	<2	<2	<4	<4
11/30/2015	.56	8.35	8.45	<5	<1	<1	<2	<2	<4	<4
12/31/2015	.66	8.18	8.58	<5	3	1.7	<2	<2	<4	<4
1/31/2016	.59	8.17	8.57	<5	2.2	1.2	2.1	<2	<4	<4
2/29/2016	.65	8.1	8.43	<5	3.9	2.4	<2	<2	<4	<4

WET Results

WEIKCS		
Month	WET Test	Pass / Fail
Mar-13	48Hr Acute Ceriodaphnia	Fail
Mar-13	96Hr Acute Pimephales Promelas	Pass
Jun-13	48Hr Acute Ceriodaphnia	Pass
Jun-13	96Hr Acute Pimephales Promelas	Fail
Sep-13	48Hr Acute Ceriodaphnia	Pass
Sep-13	96Hr Acute Pimephales Promelas	Fail
Dec-13	48Hr Acute Ceriodaphnia	Pass
Dec-13	96Hr Acute Pimephales Promelas	Pass
Mar-14	48Hr Acute Ceriodaphnia	Pass
Mar-14	96Hr Acute Pimephales Promelas	Pass
Jun-14	48Hr Acute Ceriodaphnia	Pass
Jun-14	96Hr Acute Pimephales Promelas	Pass
Sep-14	48Hr Acute Ceriodaphnia	Pass
Sep-14	96Hr Acute Pimephales Promelas	Pass
Dec-14	48Hr Acute Ceriodaphnia	Pass
Dec-14	96Hr Acute Pimephales Promelas	Pass
Mar-15	48Hr Acute Ceriodaphnia	Pass
Mar-15	96Hr Acute Pimephales Promelas	Pass
Jun-15	48Hr Acute Ceriodaphnia	Pass
Jun-15	96Hr Acute Pimephales Promelas	Pass
Sep-15	48Hr Acute Ceriodaphnia	Pass
Sep-15	96Hr Acute Pimephales Promelas	Pass
Dec-15	48Hr Acute Ceriodaphnia	Pass
Dec-15	96Hr Acute Pimephales Promelas	Pass


ATTACHMENT 3

Wasteload Analysis



ATTACHMENT 4

Reasonable Potential Analysis



REASONABLE POTENTIAL ANALYSIS

Water Quality has worked to improve our reasonable potential analysis (RP) for the inclusion of limits for parameters in the permit by using an EPA provided model. As a result of the model, more parameters may be included in the renewal permit. A Copy of the Reasonable Potential Analysis Guidance (RP Guide) is available at water Quality. There are four outcomes for the RP Analysis⁴. They are;

Outcome A: A new effluent limitation will be placed in the permit.

Outcome B: No new effluent limitation. Routine monitoring requirements will be placed or

increased from what they are in the permit,

Outcome C: No new effluent limitation. Routine monitoring requirements maintained as they are

in the permit,

Outcome D: No limitation or routine monitoring requirements are in the permit.

Initial screening for metals values that were submitted through the discharge monitoring reports showed that Arsenic, Copper and Nickel exceeded the most stringent end of pipe chronic water quality standards at least once, which automatically requires an effluent limit to be included. In addition, the initial RP screening for Cadmium, Lead, Mercury and Selenium indicates increase monitoring is required. The past 4 years of quarterly data for Cadmium, Lead, Mercury and Selenium included mostly non-detect values, with a minimum reporting limit (MRL) near or above the most restrictive water quality standards. Based on the lack of sufficiently accurate metals concentrations in Norbest WWTPs effluent, monthly monitoring of all metals, utilizing appropriate methods, is required with this permit renewal.

The Metals Initial Screening Table is included in this attachment.

_

⁴ See Reasonable Potential Analysis Guidance for definitions of terms

Metals Monitoring and RP screening

	Arsenic, total [as As]	Cadmium, total [as Cd]	Copper, total [as Cu]	Lead, total [as Pb]	Mercury, total [as Hg]	Molybdenum, total [as Mo]	Nickel, total [as Ni]	Selenium, total [as Se]	Zinc, total [as Zn]
	DAILY MX (mg/L)	DAILY MX (mg/L)	DAILY MX (mg/L)	DAILY MX (mg/L)	DAILY MX (mg/L)	DAILY MX (mg/L)	DAILY MX (mg/L)	DAILY MX (mg/L)	DAILY MX (mg/L)
3/31/2012	<.05	<.02	<.05	<.05	<.0002	<.02	<.05	<.05	<.05
9/30/2012	3.34	<.5	2.25	<1	<.0002	1.16	2.63	<2	<.05
3/31/2013	0.0045	<.0005	0.0031	<.001	<.0001	0.00068	0.0054	0.011	<.05
3/31/2014	0.0013	<.0005	0.0016	<.001	<.0002	0.00067	0.0022	<.002	<.05
9/30/2014	0.0039	<.0005	0.0097	<.001	<.0002	0.0012	0.031	<.002	<.05
3/31/2015	0.003	<.005	0.004	<.001	<.0001	0.0016	0.0011	<.002	<.005
9/30/2015	0.003	<.0005	0.004	<.001	<.0001	0.0016	0.0011	<.002	<.05
3/31/2016	0.0026	<.0002	0.0027	<.0005	<.0002	0.0009	0.0022	0.0011	0.02

WLA (acute)	0.1588	0.0087	0.0521	0.1586	0.00031	1.5777	0.0257	0.4007
WLA (chronic)	0.2998	0.001	0.0381	0.0212	0.00002	0.214	0.007	0.4893
Lower	0.1588	0.001	0.0381	0.0212	0.00002	0.214	0.007	0.4007

Lower

Exceeds WQ
based Effluent
Limit

MRL above WQ
based Effluent
Limit

Exceeds Chronic
WQ based Effluent
Limit

DWQ-2016-015719

Utah Division of Water Quality Statement of Basis ADDENDUM

Wasteload Analysis and Antidegradation Level I Review - PRELIMINARY

Date:

November 30, 2016

Prepared by:

Dave Wham

Standards and Technical Services

Facility:

Moroni WWTP

UPDES No. UT0020222

Receiving water:

San Pitch River (2B, 3C, 3D, 4)

This addendum summarizes the wasteload analysis that was performed to determine water quality based effluent limits (WQBEL) for this discharge. Wasteload analyses are performed to determine point source effluent limitations necessary to maintain designated beneficial uses by evaluating projected effects of discharge concentrations on in-stream water quality. The wasteload analysis also takes into account downstream designated uses (UAC R317-2-8). Projected concentrations are compared to numeric water quality standards to determine acceptability. The numeric criteria in this wasteload analysis may be modified by narrative criteria and other conditions determined by staff of the Division of Water Quality.

Discharge

Outfall 001: Moroni WWTP effluent. The treatment plant processes domestic wastewater for the City of Moroni and wastewater from the Moroni Feed Company turkey processing plant.

The maximum daily flow is 1.1 MGD as estimated by the permittee.

Receiving Water

The receiving water for Outfall 001 is the San Pitch River.

Per UAC R317-2-13.6, the designated beneficial uses of the San Pitch River and tributaries, from confluence with Sevier River to Highway U-132 crossing (with exceptions) is 2B, 3C, 3D and 4.

- Class 2B Protected for infrequent primary contact recreation. Also protected for secondary contact recreation where there is a low likelihood of ingestion of water or a low degree of bodily contact with the water. Examples include, but are not limited to, wading, hunting, and fishing.
- Class 3C Protected for nongame fish and other aquatic life, including the necessary aquatic organisms in their food chain.

Utah Division of Water Quality Wasteload Analysis Moroni Feed Company UPDES No. UT0020222

- Class 3D Protected for waterfowl, shore birds and other water-oriented wildlife not included in Classes 3A, 3B, or 3C, including the necessary aquatic organisms in their food chain.
- Class 4 Protected for agricultural uses including irrigation of crops and stock watering.

Typically, the critical flow for the wasteload analysis is considered the lowest stream flow for seven consecutive days with a ten year return frequency (7Q10). Due to a lack of flow records for the San Pitch River, the 20th percentile of flow measurements was calculated on an annual basis for the irrigation season (April - September) and non-irrigation (October - March). The source of flow data was DWQ monitoring site 4946955, San Pitch R above Moroni WWTP 200 meters above 100 E, 1996-2013.

Table 1.Critical Low Flow

Season	Critical Low Flow (cfs)
Irrigation Season	1.0
Non-irrigation Season	17.7

San Pitch River water quality was characterized based on samples collected from DWQ monitoring site 4946955 (2013-2014). Applicable Water Quality Standards are presented in the WLA Addendum.

TMDL

According to the Utah's 2016 303(d) Water Quality Assessment, the assessment unit for this section of the San Pitch River (UT16030004-005) was listed as impaired for E. coli (class 2B use), total ammonia (class 3C and 3D uses) and total dissolved solids (class 4 use).

A TMDL was completed for total dissolved solids (TDS) on the Middle San Pitch River (HUC #16030004) on November 18th 2003 (UDWQ 2003). The TMDL identified a critical season of March 1 - September 30 where the loading capacity was exceeded and load limitations apply. The TMDL identified a load limit of 1,177 tons during the critical season (March 1 - September 30), or 2,009 tons per year which is equivalent to the WWTP's design capacity of 1.1 MGD multiplied by the 1,200 mg/l water quality standard. Therefore, during the critical season, effluent limits for TDS will equal 1,200 mg/l.

Mixing Zone

The maximum allowable mixing zone is 15 minutes of travel time for acute conditions, not to exceed 50% of stream width, and 2,500 feet for chronic conditions, per UAC R317-2-5. Water quality standards must be met at the end of the mixing zone. The effluent was consider to be totally mixed as the ratio of river flow (7Q10) to discharge flow was .6 (<=2). Acute limits were calculated using 50% of the seasonal critical low flow.

Utah Division of Water Quality Wasteload Analysis Moroni Feed Company UPDES No. UT0020222

Parameters of Concern

The potential parameters of concern identified for the discharge/receiving water were TDS, E. coli, total residual chlorine and ammonia as determined in consultation with the UPDES Permit Writer.

WET Limits

The percent of effluent in the receiving water in a fully mixed condition, and acute and chronic dilution in a not fully mixed condition are calculated in the WLA in order to generate WET limits. The LC_{50} (lethal concentration, 50%) percent effluent for acute toxicity and the IC_{25} (inhibition concentration, 25%) percent effluent for chronic toxicity, as determined by the WET test, needs to be below the WET limits, as determined by the WLA. The WET limit for LC_{50} is typically 100% effluent and does not need to be determined by the WLA.

IC25 WET limits for Outfalls 001 should be based on 63% effluent.

Wasteload Allocation Methods

Effluent limits were determined for conservative constituents using a simple mass balance mixing analysis (UDWQ 2012). The mass balance analysis is summarized in the Wasteload Addendum.

The water quality standard for chronic ammonia toxicity is dependent on temperature and pH, and the water quality standard for acute ammonia toxicity is dependent on pH. The AMMTOX Model developed by University of Colorado and adapted by Utah DWQ and EPA Region VIII was used to determine ammonia effluent limits (Lewis et al. 2002). The analysis is summarized in the Wasteload Addendum.

Models and supporting documentation are available for review upon request.

Antidegradation Level I Review

The objective of the Level I ADR is to ensure the protection of existing uses, defined as the beneficial uses attained in the receiving water on or after November 28, 1975. No evidence is known that the existing uses deviate from the designated beneficial uses for the receiving water. Therefore, the beneficial uses will be protected if the discharge remains below the WQBELs presented in this wasteload.

A Level II Antidegradation Review (ADR) is not required for this facility. The proposed permit is a simple renewal of an existing UPDES permit. No increase in flow or concentration of pollutants over those authorized in the the existing permit is being requested.

Utah Division of Water Quality Wasteload Analysis Moroni Feed Company UPDES No. UT0020222

Documents:

WLA Document: Moroni_WLADoc_11-30-16.docx

Wasteload Analysis and Addendum: Moroni_WLA_11-30-16.xlsm

Supporting Data: Moroni 8-3-16_ Data.xlsm

References:

Utah Division of Water Quality. 2012. *Utah Wasteload Analysis Procedures Version 1.0*. Utah Division of Water Quality. 2003. San Pitch River Watershed Water Quality Management Plan.

WASTELOAD ANALYSIS [WLA] Addendum: Statement of Basis **SUMMARY** Discharging Facility: Moroni WWTP UPDES No: UT-0020222 Current Flow: 1.10 MGD Design Flow Design Flow 1.10 MGD **Receiving Water:** San Pitch River Stream Classification: 2B, 3C, 3D, 4 Stream Flows [cfs]: 1.0 Summer (July-Sept) 20th Percentile 17.7 Fall (Oct-Dec) 20th Percentile 17.7 Winter (Jan-Mar) 20th Percentile 1.0 Spring (Apr-June) 20th Percentile 0.0 Average Stream TDS Values: 641.0 Summer (July-Sept) Average 416.0 Fall (Oct-Dec) Average 416.0 Winter (Jan-Mar) Average 641.0 Spring (Apr-June) Average **Effluent Limits:** WQ Standard: Flow, MGD: 1.10 MGD Design Flow 25.0 Summer BOD, mg/l: 5.0 Indicator Dissolved Oxygen, mg/l 5.5 Summer 5.0 30 Day Average TNH3, Chronic, mg/l: 5.3 Summer Varies Function of pH and Temperature TDS, mg/l: 1200.0 Summer 1200.0 **Modeling Parameters:** Acute River Width: 50.0% Chronic River Width: 100.0% Level 1 Antidegradation Level Completed: Level II Review not required. Date: 11/30/2016 Permit Writer: Toil M. M. WLA by: WQM Sec. Approval:

TMDL Sec. Approval:

WASTELOAD ANALYSIS [WLA] Addendum: Statement of Basis

30-Nov-16 4:00 PM

Facilities:

Moroni WWTP
San Pitch River

UPDES No: UT-0020222

THIS IS A DRAFT DOCUMENT

I. Introduction

Discharging to:

Wasteload analyses are performed to determine point source effluent limitations necessary to maintain designated beneficial uses by evaluating projected effects of discharge concentrations on in-stream water quality. The wasteload analysis also takes into account downstream designated uses [R317-2-8, UAC]. Projected concentrations are compared to numeric water quality standards to determine acceptability. The anti-degradation policy and procedures are also considered. The primary in-stream parameters of concern may include metals (as a function of hardness), total dissolved solids (TDS), total residual chlorine (TRC), un-ionized ammonia (as a function of pH and temperature, measured and evaluated interms of total ammonia), and dissolved oxygen.

Mathematical water quality modeling is employed to determine stream quality response to point source discharges. Models aid in the effort of anticipating stream quality at future effluent flows at critical environmental conditions (e.g., low stream flow, high temperature, high pH, etc).

The numeric criteria in this wasteload analysis may always be modified by narrative criteria and other conditions determined by staff of the Division of Water Quality.

II. Receiving Water and Stream Classification

San Pitch River:

2B, 3C, 3D, 4

Antidegradation Review:

Level I review completed. Level II review not required.

III. Numeric Stream Standards for Protection of Aquatic Wildlife

Total Ammonia (TNH3)

Varies as a function of Temperature and pH Rebound. See Water Quality Standards

Chronic Total Residual Chlorine (TRC)

0.011 mg/l (4 Day Average) 0.019 mg/l (1 Hour Average)

Chronic Dissolved Oxygen (DO)

5.00 mg/l (30 Day Average) N/A mg/l (7Day Average) 3.00 mg/l (1 Day Average

Maximum Total Dissolved Solids

1200.0 mg/l

Acute and Chronic Heavy Metals (Dissolved)

	4 Day Average (Ch	ronic) Standard	1 Hour	Average (Acı	ute) Standard
Parameter	Concentration	n Load			Load*
Aluminum	87.00 ug/l**	0.800	lbs/day 750.00) ug/l	6.892 lbs/day
Arsenic	_		lbs/day 340.00	Ų	3.125 lbs/day
Cadmium	0.62 ug/l		lbs/day 6.73	-	0.062 lbs/day
Chromium III	217.36 ug/l	1.998	lbs/day 4547.61	-	41.792 lbs/day
ChromiumVI	11.00 ug/l	0.101	lbs/day 16.00	-	0.147 lbs/day
Copper	24.49 ug/l	0,225	lbs/day 40.58	_	0.373 lbs/day
iron			1000.00	_	9.190 lbs/day
Lead	13.40 ug/l	0,123	lbs/day . 343.90	_	3.160 lbs/day
Mercury	0.0120 ug/l	0.000	lbs/day 2.40	_	0.022 lbs/day
Nickel	135.64 ug/l	1,247	lbs/day 1219.99	_	11.212 lbs/day
Selenium	4.60 ug/l	0.042	lbs/day 20.00	_	0.184 lbs/day
Silver	N/A ug/l	N/A	lbs/day 26.41	_	0.243 lbs/day
Zinc	312.02 ug/l	2.867	lbs/day 312.02	_	2.867 lbs/day
* Allov	ved below discharge		-	J	- ,

^{**}Chronic Aluminum standard applies only to waters with a pH < 7.0 and a Hardness < 50 mg/l as CaCO3

Metals Standards Based upon a Hardness of 309.44 mg/l as CaCO3

Organics [Pesticides]

		4 Day Averag	ge (Chr	ronic) Standard		1 Hour Average (Acute) Standard			
Ì	Parameter	Concen	tration	Loa	ıd*	Concentration	1	Load*	
	Aldrin					1.500	ug/l	0.014 lbs/day	
	Chlordane	0.004	ug/l	0.063	lbs/day	1.200	ug/l	0.011 lbs/day	
	DDT, DDE	0.001	ug/l	0.015	lbs/day	0.550	ug/l	0.005 lbs/day	
	Dieldrin	0.002	ug/l	0.028	lbs/day	1.250	ug/l	0.011 lbs/day	
	Endosulfan	0.056	ug/l	0.815	lbs/day	0.110	ug/l	0.001 lbs/day	
	Endrin	0.002	ug/l	0.033	lbs/day	0.090	ug/l	0.001 lbs/day	
	Guthion					0.010	ug/l	0.000 lbs/day	
	Heptachlor	0.004	ug/l	0.055	lbs/day	0.260	ug/l	0.002 lbs/day	
	Lindane	0.080	ug/l	1.165	lbs/day	1.000	ug/l	0.009 lbs/day	
	Methoxychlor					0.030	ug/l	0.000 lbs/day	
	Mirex					0.010	ug/l	0.000 lbs/day	
	Parathion					0.040	ug/l	0.000 lbs/day	
	PCB's	0.014	ug/l	0.204	lbs/day	2.000	ug/l	0.018 lbs/day	
	Pentachlorophenol	13.00	ug/l	189.308	lbs/day	20.000	ug/l	0.184 lbs/day	
	Toxephene	0.0002	ug/l	0.003	lbs/day	0.7300	ug/l	0.007 lbs/day	

IV. Numeric Stream Stan	dards for Protection of A	griculture				
4	Day Average (Chronic) S	tandard	1 Hour Average (Acute) Standard			
	Concentration	Load*	Concentration	Load*		
Arsenic			100.0 ug/l	lbs/day		
Boron			750.0 ug/l	lbs/day		
Cadmium			10.0 ug/l	0.05 lbs/day		
Chromium			100.0 ug/l	lbs/day		
Copper			200.0 ug/l	lbs/day		
Lead			100.0 ug/l	lbs/day		
Selenium			50.0 ug/l	lbs/day		

1200.0 mg/l

5.51 tons/day

V. Numeric Stream Standards for Protection of Human Health (Class 1C Waters)

TDS, Summer

4	Day Average (Chronic)	1 Hour Average (Acute) Standard			
Metals	Concentration	Load*	Concentration	Load*	
Arsenic			ug/l	lbs/day	
Barium			ug/l	lbs/day	
Cadmium			ug/l	lbs/day	
Chromium			ug/l	lbs/day	
Lead			ug/l	lbs/day	
Mercury			ug/l	lbs/day	
Selenium			ug/l	lbs/day	
Silver			ug/l	lbs/day	
Fluoride (3)			ug/l	lbs/day	
to			ug/l	lbs/day	
Nitrates as N			ug/l	lbs/day	
Chlorophenoxy Herbicio	les				
2,4-D			ug/l	lbs/day	
2,4,5-TP			ug/l	lbs/day	
Endrin			ug/l	lbs/day	
ocyclohexane (Lindane)	*		ug/l	lbs/day	
Methoxychlor			ug/l	lbs/day	
Toxaphene			ug/l	lbs/day	

VI. Numeric Stream Standards the Protection of Human Health from Water & Fish Consumption [Toxics]

Maximum Conc., ug/l - Acute Standards

			110 0141144140						
Class 1C	S 1C Class 3A, 3B								
[2 Liters/Day for 70 Kg P	erson over 70 Yr.]	ver 70 Yr.] [6.5 g for 70 Kg Person over 70 Yr.]							
ug/l	lbs/day	2700.0	ug/l	39.32 lbs/day					
ug/l	lbs/day	780.0	ug/l	11.36 lbs/day					
ug/l	lbs/day	0.7	ug/l	0.01 lbs/day					
ug/l	lbs/day	71.0	ug/l	1.03 lbs/day					
ug/l	lbs/day	0.0	ug/l	0.00 lbs/day					
ug/l	lbs/day	4.4	ug/l	0.06 lbs/day					
ug/l	lbs/day	21000.0	ug/l	305.81 lbs/day					
				- n					
ug/l	lbs/day	0.0	ug/l	0.00 lbs/day					
ug/l	lbs/day	99.0	ug/l	1.44 lbs/day					
	Class 1C [2 Liters/Day for 70 Kg Pug/lug/lug/lug/lug/lug/lug/lug/lug/lug/l	Class 1C [2 Liters/Day for 70 Kg Person over 70 Yr.] ug/l ug/l lbs/day ug/l lbs/day	Class 1C [2 Liters/Day for 70 Kg Person over 70 Yr.] ug/l ug/l lbs/day 2700.0 ug/l lbs/day 780.0 ug/l lbs/day 71.0 ug/l lbs/day 0.7 ug/l lbs/day 0.0 ug/l lbs/day 0.0	[2 Liters/Day for 70 Kg Person over 70 Yr.] ug/l ug/l ug/l lbs/day 780.0 ug/l lbs/day 780.0 ug/l ug/l lbs/day 71.0 ug/l ug/l ug/l lbs/day 0.7 ug/l lbs/day 71.0 ug/l ug/l lbs/day ug/l ug/l lbs/day ug/l lbs/day ug/l ug/l lbs/day ug/l lbs/day 0.0 ug/l ug/l ug/l lbs/day 0.0 ug/l					

1 1 1 Trichlorocthono						
1,1,1-Trichloroethane Hexachloroethane	ua/l	lba/day	0.0	/		0.42 lb=/d=:
1,1-Dichloroethane	ug/l	lbs/day	8.9	ug/l		0.13 lbs/day
1,1,2-Trichloroethane	uall	lbo/dov	42.0			0.04 lba/day
1,1,2,2-Tichioroethan	ug/l	lbs/day	42.0	1,00		0.61 lbs/day
Chloroethane	ug/l	lbs/day	11.0	ug/l		0.16 lbs/day
	//	lb a /day	0.0	ug/l		0.00 lbs/day
Bis(2-chloroethyl) ether	ug/l	lbs/day	1.4	ug/l		0.02 lbs/day
2-Chloroethyl vinyl ether	ug/l	lbs/day	0.0	ug/l		0.00 lbs/day
2-Chloronaphthalene	ug/l	lbs/day	4300.0	100		62.62 lbs/day
2,4,6-Trichlorophenol	ug/l	lbs/day	6.5	ug/l		0.09 lbs/day
p-Chloro-m-cresol		lb = /al =	0.0	ug/l		0.00 lbs/day
Chlorophonol	ug/l	lbs/day	470.0	ug/l		6.84 lbs/day
2-Chlorophenol	ug/l	lbs/day	400.0	ug/l		5.82 lbs/day
1,2-Dichlorobenzene	ug/l	lbs/day	17000.0	ug/l		247.56 lbs/day
1,3-Dichlorobenzene	ug/l	lbs/day	2600.0			37.86 lbs/day
1,4-Dichlorobenzene	ug/l	ibs/day	2600.0	-		37.86 lbs/day
3,3'-Dichlorobenzidine	ug/l	lbs/day	0.1	ug/l		0.00 lbs/day
1,1-Dichloroethylene	ug/l	lbs/day	3.2	ug/l		0.05 lbs/day
1,2-trans-Dichloroethyle	ug/l	lbs/day	0.0	ug/l		0.00 lbs/day
2,4-Dichlorophenol	ug/l	lbs/day	790.0	ug/l		11.50 lbs/day
1,2-Dichloropropane	ug/l	lbs/day	39.0	-		0.57 lbs/day
1,3-Dichloropropylene	ug/l	lbs/day	1700.0	_		24.76 lbs/day
2,4-Dimethylphenol	ug/l	lbs/day	2300.0			33.49 lbs/day
2,4-Dinitrotoluene	ug/l	lbs/day	9,1	ug/l		0.13 lbs/day
2,6-Dinitrotoluene	ug/l	lbs/day	0.0	ug/l		0.00 lbs/day
1,2-Diphenylhydrazine	ug/l	lbs/day	0.5	ug/l		0.01 lbs/day
Ethylbenzene	ug/l	lbs/day	29000.0	ug/l		422.30 lbs/day
Fluoranthene	ug/l	lbs/day	370.0	ug/l	10	5.39 lbs/day
4-Chlorophenyl phenyl ether						
4-Bromophenyl phenyl ether	ua/I	lle e /el e	470000 0			0.475 57 11 - /-1
Bis(2-chloroisopropyl) e	ug/l	lbs/day	170000.0	ug/l		2475.57 lbs/day
Bis(2-chloroethoxy) met	ug/l	lbs/day	0.0	ug/l		0.00 lbs/day
Methylene chloride (HM	ug/l	lbs/day	1600.0	•		23.30 lbs/day
Methyl bromide (HM)	ug/l	lbs/day	0.0	ug/l		0.00 lbs/day
Methyl bromide (HM) Bromoform (HM)	ug/l	lbs/day		ug/l		0.00 lbs/day
. ,	ug/l	lbs/day	360.0			5.24 lbs/day
Dichlorobromomethane Chlorodibromomethane	ug/l	lbs/day	22.0	ug/l		0.32 lbs/day
Hexachlorobutadiene(c)	ug/l	lbs/day	34.0	ug/l		0.50 lbs/day
Hexachlorocyclopentadi	ug/l	lbs/day	50.0	ug/l		0.73 lbs/day
Isophorone	ug/l	lbs/day	17000.0	ug/l		247.56 lbs/day
Naphthalene	ug/l	lbs/day	600.0	ug/l		8.74 lbs/day
Nitrobenzene	ua/l	lbo/dov	1000.0			07.07.15.44
2-Nitrophenol	ug/l	lbs/day	1900.0			27.67 lbs/day
4-Nitrophenol	ug/l	lbs/day	0.0	ug/l		0.00 lbs/day
•	ug/l	lbs/day	0.0	ug/l		0.00 lbs/day
2,4-Dinitrophenol	ug/l	lbs/day	14000.0	ug/l		203.87 lbs/day
4,6-Dinitro-o-cresol	ug/l	lbs/day	765.0	ug/l		11.14 lbs/day
N-Nitrosodimethylamine	ug/l	lbs/day	8.1	ug/l		0.12 lbs/day
N-Nitrosodi p propylami	ug/l	lbs/day	16.0	ug/l		0.23 lbs/day
N-Nitrosodi-n-propylami	ug/l	lbs/day		ug/l		0.02 lbs/day
Pentachlorophenol	ug/l	lbs/day	8.2	ug/l		0.12 lbs/day

Dhanal		11 1-1 -	4.05.00 #	0.705 04 % 44
Phenol	ug/l	lbs/day	4.6E+06 ug/l	6.70E+04 lbs/day
Bis(2-ethylhexyl)phthala	ug/l	lbs/day	5.9 ug/l	0.09 lbs/day
Butyl benzyl phthalate	ug/l	lbs/day	5200.0 ug/l	75.72 lbs/day
Di-n-butyl phthalate	ug/l	lbs/day	12000.0 ug/l	174.75 lbs/day
Di-n-octyl phthlate	/I	lla a /al a	400000 0	4747.40 11.41
Diethyl phthalate	ug/l	lbs/day	120000.0 ug/l	1747.46 lbs/day
Dimethyl phthlate	ug/l	lbs/day	2.9E+06 ug/l	4.22E+04 lbs/day
Benzo(a)anthracene (P/	ug/l	lbs/day	0.0 ug/l	0.00 lbs/day
Benzo(a)pyrene (PAH)	ug/l	lbs/day	0.0 ug/l	0.00 lbs/day
Benzo(b)fluoranthene (F	ug/l	lbs/day	0.0 ug/l	0.00 lbs/day
Benzo(k)fluoranthene (F	ug/l	lbs/day	0.0 ug/l	0.00 lbs/day
Chrysene (PAH)	ug/l	lbs/day	0.0 ug/l	0.00 lbs/day
Acenaphthylene (PAH)	W-			
Anthracene (PAH)	ug/l	lbs/day	0.0 ug/l	0.00 lbs/day
Dibenzo(a,h)anthracene	ug/l	lbs/day	0.0 ug/l	0.00 lbs/day
Indeno(1,2,3-cd)pyrene	ug/l	lbs/day	0.0 ug/l	0.00 lbs/day
Pyrene (PAH)	ug/l	lbs/day	11000.0 ug/l	160.18 lbs/day
Tetrachloroethylene	ug/l	lbs/day	8.9 ug/l	0.13 lbs/day
Toluene	ug/l	lbs/day	200000 ug/l	2912.43 lbs/day
Trichloroethylene	ug/l	lbs/day	81.0 ug/l	1.18 lbs/day
Vinyl chloride	ug/l	lbs/day	525.0 ug/l	7.65 lbs/day
				lbs/day
Pesticides				lbs/day
Aldrin	ug/l	lbs/day	0.0 ug/l	0.00 lbs/day
Dieldrin	ug/l	lbs/day	0.0 ug/l	0.00 lbs/day
Chlordane	ug/l	lbs/day	0.0 ug/l	0.00 lbs/day
4,4'-DDT	ug/l	lbs/day	= 0.0 ug/l	0.00 lbs/day
4,4'-DDE	ug/l	lbs/day	0.0 ug/l	0.00 lbs/day
4,4'-DDD	ug/l	lbs/day	0.0 ug/l	0.00 lbs/day
alpha-Endosulfan	ug/l	lbs/day	2.0 ug/l	0.03 lbs/day
beta-Endosulfan	ug/l	lbs/day	2.0 ug/l	0.03 lbs/day
Endosulfan sulfate	ug/l	lbs/day	2.0 ug/l	0.03 lbs/day
Endrin	ug/l	lbs/day	0.8 ug/l	0.01 lbs/day
Endrin aldehyde	ug/l	lbs/day	0.8 ug/l	0.01 lbs/day
Heptachlor	ug/l	lbs/day	0.0 ug/l	0.00 lbs/day
Heptachlor epoxide				
DOD!				
PCB's	- 97			
PCB 1242 (Arochlor 124	ug/l	lbs/day	0.0 ug/l	0.00 lbs/day
PCB-1254 (Arochlor 12t	ug/l	lbs/day	0.0 ug/l	0.00 lbs/day
PCB-1221 (Arochlor 122	ug/l	lbs/day	0.0 ug/l	0.00 lbs/day
PCB-1232 (Arochlor 123	ug/i	lbs/day	0.0 ug/l	0.00 lbs/day
PCB-1248 (Arochlor 124	ug/l	lbs/day	0.0 ug/l	0.00 lbs/day
PCB-1260 (Arochlor 126	ug/l	lbs/day	0.0 ug/l	0.00 lbs/day
PCB-1016 (Arochlor 10'	ug/l	lbs/day	0.0 ug/l _.	0.00 lbs/day
Pesticide				
	/I	. 49	0.0	0.00 !! . / !
Toxaphene	g ug/l		0.0 ug/l	0.00 lbs/day
Dioxin				
Dioxin (2,3,7,8-TCDD)	ug/l	lbs/day		
2,0,7,0-1000)	ugn	ibsruay		

Metals					
Antimony	u	g/l	lbs/day		
Arsenic	u,	g/l	lbs/day	4300.00 ug/l	62.62 lbs/day
Asbestos	u	g/l	lbs/day	-	j
Beryllium			_		
Cadmium					
Chromium (III)					
Chromium (VI)					
Copper					
Cyanide	-u ₂	g/l	lbs/day	2.2E+05 ug/l	3203.68 lbs/day
Lead	u	g/l	lbs/day	· ·	,
Mercury			·	0.15 ug/l	0.00 lbs/day
Nickel				4600.00 ug/l	66.99 lbs/day
Selenium	u	g/l	lbs/day	· ·	,
Silver	u	g/l	lbs/day		
Thallium			11	6.30 ug/l	0.09 lbs/day
Zinc				J	,

There are additional standards that apply to this receiving water, but were not considered in this modeling/waste load allocation analysis.

VII. Mathematical Modeling of Stream Quality

Model configuration was accomplished utilizing standard modeling procedures. Data points were plotted and coefficients adjusted as required to match observed data as closely as possible.

The modeling approach used in this analysis included one or a combination of the following models.

- (1) The Utah River Model, Utah Division of Water Quality, 1992. Based upon STREAMDO IV (Region VIII) and Supplemental Ammonia Toxicity Models; EPA Region VIII, Sept. 1990 and QUAL2E (EPA, Athens, GA).
- (2) Utah Ammonia/Chlorine Model, Utah Division of Water Quality, 1992.
- (3) AMMTOX Model, University of Colorado, Center of Limnology, and EPA Region 8
- (4) Principles of Surface Water Quality Modeling and Control. Robert V. Thomann, et.al. Harper Collins Publisher, Inc. 1987, pp. 644.

Coefficients used in the model were based, in part, upon the following references:

(1) Rates, Constants, and Kinetics Formulations in Surface Water Quality Modeling. Environmental Research Laboratory, Office of Research and Development, U.S. Environmental Protection Agency, Athens Georgia. EPA/600/3-85/040 June 1985.

(2) Principles of Surface Water Quality Modeling and Control. Robert V. Thomann, et.al. Harper Collins Publisher, Inc. 1987, pp. 644.

VIII. Modeling Information

The required information for the model may include the following information for both the upstream conditions at low flow and the effluent conditions:

Flow, Q, (cfs or MGD)

D.O. ma/l

Temperature, Deg. C.

Total Residual Chlorine (TRC), mg/l

рΗ

Total NH3-N, mg/l

BOD5, mg/l

Total Dissolved Solids (TDS), mg/l

Metals, ug/l

Critical Low

Toxic Organics of Concern, ug/l

Other Conditions

In addition to the upstream and effluent conditions, the models require a variety of physical and biological coefficients and other technical information. In the process of actually establishing the permit limits for an effluent, values are used based upon the available data, model calibration, literature values, site visits and best professional judgement.

Model Inputs

The following is upstream and discharge information that was utilized as inputs for the analysis. Dry washes are considered to have an upstream flow equal to the flow of the discharge.

Current Upstream Information Stream

	Flow	Temp.	pН	T-NH3	BOD5	DO	TRC	TDS
	cfs	Deg. C		mg/l as N	mg/l	mg/l	mg/l	mg/l
Summer (Irrig. Season)	1.0	14.9	7.8	0.03	26.00	7.07	0.00	641.0
Fall	17.7	2.5	7.8	0.06	49.00		0.00	416.0
Winter	17.7	2.5	7.8	0.06	49.00		0.00	416.0
Spring	1.0	14.9	7.8	0.03	26.00		0.00	641.0
Dissolved	Al	As	Cd	CrIII	CrVI	Copper	Fe	Pb
Metals	ug/l	ug/l	ug/l	ug/l	ug/l	ug/l	ug/l	ug/l
All Seasons	5.00	3.12	0.05	1.00	1.00	1.29	0.0	0.21

Projected Discharge Information

Season	Flow, MGD	Temp.	TDS mg/l	TDS tons/day
Summer	1.10000	19.9	607.00	2.78375
Fall	1.10000	14.4		
Winter	1.10000	14.4		
Spring	1.10000	19.9		

All model numerical inputs, intermediate calculations, outputs and graphs are available for discussion, inspection and copy at the Division of Water Quality.

IX. Effluent Limitations

Current State water quality standards are required to be met under a variety of conditions including in-stream flows targeted to the 7-day, 10-year low flow (R317-2-9).

Other conditions used in the modeling effort coincide with the environmental conditions expected at low stream flows.

Effluent Limitation for Flow based upon Water Quality Standards

In-stream criteria of downstream segments will be met with an effluent flow maximum value as follows:

Season	Daily Average	
Summer	1.100 MGD	1.702 cfs
Fall	1.100 MGD	1.702 cfs
Winter	1.100 MGD	1.702 cfs
Spring	1.100 MGD	1.702 cfs

Flow Requirement or Loading Requirement

The calculations in this wasteload analysis utilize the maximum effluent discharge flow of 1.1 MGD. If the discharger is allowed to have a flow greater than 1.1 MGD during 7Q10 conditions, and effluent limit concentrations as indicated, then water quality standards will be violated. In order to prevent this from occuring, the permit writers must include the discharge flow limititation as indicated above; or, include loading effluent limits in the permit.

Effluent Limitation for Whole Effluent Toxicity (WET) based upon WET Policy

Effluent Toxicity will not occur in downstream segements if the values below are met.

WET Requirements	LC50 >	EOP Effluent	[Acute]
	IC25 >	63.0% Effluent	[Chronic]

Effluent Limitation for Biological Oxygen Demand (BOD) based upon Water Quality Standards or Regulations

In-stream criteria of downstream segments for Dissolved Oxygen will be met with an effluent BOD limitation as follows:

Season	Concentration		
	×		
Summer	25.0 mg/l as BOD5	229.3 lbs/day	
Fall	25.0 mg/l as BOD5	229.3 lbs/day	
Winter	25.0 mg/l as BOD5	229.3 lbs/day	
Spring	25.0 mg/l as BOD5	229.3 lbs/day	

Effluent Limitation for Dissolved Oxygen (DO) based upon Water Quality Standards

In-stream criteria of downstream segments for Dissolved Oxygen will be met with an effluent D.O. limitation as follows:

Season	Concentration			
Summer	5.50			
Fall	5.50			
Winter	5.50			
Spring	5.50			

Effluent Limitation for Total Ammonia based upon Water Quality Standards

In-stream criteria of downstream segments for Total Ammonia will be met with an effluent limitation (expressed as Total Ammonia as N) as follows:

Seas	on					
19	Concenti	Concentration				
Summer	4 Day Avg Chronic	5.3	mg/l as N	48.8	lbs/day	
	1 Hour Avg Acute	26.0	mg/l as N	238.5	lbs/day	
Fall	4 Day Avg Chronic	38.5	mg/l as N	353.1	lbs/day	
	1 Hour Avg Acute	75.2	mg/l as N	690.0	lbs/day	
Winter	4 Day Avg Chronic	38.5	mg/l as N	353.1	lbs/day	
	1 Hour Avg Acute	75.2	mg/l as N	690.0	lbs/day	
Spring	4 Day Avg Chronic	5.3	mg/l as N	48.8	lbs/day	
	1 Hour Avg Acute	26.0	mg/l as N	238.5	lbs/day	

Acute limit calculated with an Acute Zone of Initial Dilution (ZID) to be equal to 100.%.

Effluent Limitation for Total Residual Chlorine based upon Water Quality Standards

In-stream criteria of downstream segments for Total Residual Chlorine will be met with an effluent limitation as follows:

Season		Concentra	ation	Load	Load		
Summer	4 Day Avg Chronic	0.017	mg/l	0.15	lbs/day		
	1 Hour Avg Acute	0.030	mg/l	0.27	lbs/day		
Fall	4 Day Avg Chronic	0.115	mg/l	1.06	lbs/day		
	1 Hour Avg Acute	0.206	mg/l	1.89	lbs/day		
Winter	4 Day Avg Chronic	0.115	mg/l	1.06	lbs/day		
	1 Hour Avg Acute	0.206	mg/l	1.89	lbs/day		
Spring	4 Day Avg Chronic	0.017	mg/l	0.15	lbs/day		
	1 Hour Avg Acute	0.030	mg/l	0.27	lbs/day		

Effluent Limitations for Total Dissolved Solids based upon Water Quality Standards

Season		Concentration		Load	Load	
Summer Fall Winter Spring	Maximum, Acute Maximum, Acute Maximum, Acute 4 Day Avg Chronic	1200.0 1660.7 1660.7 1200.0	mg/l mg/l mg/l mg/l	5.50 7.62 7.62 5.50	tons/day tons/day tons/day tons/day	
Colorado Salinity Forum Limits		Determine	d by Perr	mitting Section		

Effluent Limitations for Total Recoverable Metals based upon Water Quality Standards

In-stream criteria of downstream segments for Dissolved Metals will be met with an effluent limitation as follows (based upon a hardness of 309.44 mg/l):

4 Day Average			1 Hour			
	Concen	tration	Load	Concentration		Load
Aluminum*	N/A		N/A	968.9	ug/l	8.9 lbs/day
Arsenic*	299.82	ug/l	1.8 lbs/day	439.0	ug/l	4.0 lbs/day
Cadmium	0.96	ug/l	0.0 lbs/day	8.7	ug/l	0.1 lbs/day
Chromium III	344.50	ug/l	2.0 lbs/day	5,883.5	ug/l	54.1 lbs/day
Chromium VI*	16.88	ug/l	0.1 lbs/day	20.4	ug/l	0.2 lbs/day
Copper	38.13	ug/l	0.2 lbs/day	52.1	ug/l	0.5 lbs/day
Iron*	N/A		N/A	1,293.8	ug/l	11.9 lbs/day
Lead	21.16	ug/l	0.1 lbs/day	444.9	ug/l	4.1 lbs/day
Mercury*	0.02	ug/l	0.0 lbs/day	3.1	ug/l	0.0 lbs/day
Nickel	213.88	ug/l	1.3 lbs/day	1,577.7	ug/l	14.5 lbs/day
Selenium*	7.01	ug/l	0.0 lbs/day	25.7	ug/l	0.2 lbs/day
Silver	N/A	ug/l	N/A lbs/day	34.1	ug/l	0.3 lbs/day

Zinc	489.32 ug/l	2.9 lbs/day	400.7	ug/l	3.7 lbs/day
Cyanide*	8.26 ug/l	0.0 lbs/day	28.5	ug/l	0.3 lbs/day

^{*}Limits for these metals are based on the dissolved standard.

Effluent Limitations for Heat/Temperature based upon Water Quality Standards

Summer	18.1 Deg. C.	64.6 Deg. F
Fall	25.3 Deg. C.	77.6 Deg. F
Winter	25.3 Deg. C.	77.6 Deg. F
Spring	18.1 Deg. C.	64.6 Deg. F

Effluent Limitations for Organics [Pesticides] Based upon Water Quality Standards

In-stream criteria of downstream segments for Organics [Pesticides] will be met with an effluent limit as follows:

	4 Day Average		1 Hour A		
	Concentration	Load	Concentration		Load
Aldrin			1.5E+00	ug/l	2.13E-02 lbs/day
Chlordane	4.30E-03 ug/l	3.94E-02 lbs/day	1.2E+00	ug/l	1.71E-02 lbs/day
DDT, DDE	1.00E-03 ug/l	9.17E-03 lbs/day	5.5E-01	ug/l	7.82E-03 lbs/day
Dieldrin	1.90E-03 ug/l	1.74E-02 lbs/day	1.3E+00	ug/l	1.78E-02 lbs/day
Endosulfan	5.60E-02 ug/l	5.14E-01 lbs/day	1.1E-01	ug/l	1.56E-03 lbs/day
Endrin	2.30E-03 ug/l	2.11E-02 lbs/day	9.0E-02	ug/l	1.28E-03 lbs/day
Guthion	0.00E+00 ug/l	0.00E+00 lbs/day	1.0E-02	ug/l	1.42E-04 lbs/day
Heptachlor	3.80E-03 ug/l	3.49E-02 lbs/day	2.6E-01	ug/l	3.70E-03 lbs/day
Lindane	8.00E-02 ug/l	7.34E-01 lbs/day	1.0E+00	ug/l	1.42E-02 lbs/day
Methoxychlor	0.00E+00 ug/l	0.00E+00 lbs/day	3.0E-02	ug/l	4.27E-04 lbs/day
Mirex	0.00E+00 ug/l	0.00E+00 lbs/day	1.0E-02	ug/l	1.42E-04 lbs/day
Parathion	0.00E+00 ug/l	0.00E+00 lbs/day	4.0E-02	ug/l	5.69E-04 lbs/day
PCB's	1.40E-02 ug/l	1.28E-01 lbs/day	2.0E+00	ug/l	2.84E-02 lbs/day
Pentachlorophenol	1.30E+01 ug/l	1.19E+02 lbs/day	2.0E+01	ug/l	2.84E-01 lbs/day
Toxephene	2.00E-04 ug/l	1.83E-03 lbs/day	7.3E-01	ug/l	1.04E-02 lbs/day

Effluent Targets for Pollution Indicators Based upon Water Quality Standards

In-stream criteria of downstream segments for Pollution Indicators will be met with an effluent limit as follows:

	1 Hour Average	
	Concentration	Loading
Gross Beta (pCi/I)	50.0 pCi/L	
BOD (mg/l)	5.0 mg/l	45.9 lbs/day
Nitrates as N	4.0 mg/l	36.8 lbs/day
Total Phosphorus as P	0.05 mg/l	0.5 lbs/day
Total Suspended Solids	90.0 mg/l	827.1 lbs/day

Note: Pollution indicator targets are for information purposes only.

Effluent Limitations for Protection of Human Health [Toxics Rule] Based upon Water Quality Standards (Most stringent of 1C or 3A & 3B as appropriate.)

In-stream criteria of downstream segments for Protection of Human Health [Toxics] will be met with an effluent limit as follows:

Mucht little as lollows.	BB 0i	Namaan4na41an	
	Maximum Concentration		
	Concentration	Load	
Toxic Organics			
Acenaphthene	4.29E+03 ug/l	3.93E+01 lbs/day	
Acrolein	1.24E+03 ug/l	1.14E+01 lbs/day	
Acrylonitrile	1.05E+00 ug/l	9.61E-03 lbs/day	
Benzene	1.13E+02 ug/l	1.03E+00 lbs/day	
Benzidine	ug/l	lbs/day	
Carbon tetrachloride	6.99E+00 ug/l	6.41E-02 lbs/day	
Chlorobenzene	3.33E+04 ug/l	3.06E+02 lbs/day	
1,2,4-Trichlorobenzene			
Hexachlorobenzene	1.22E-03 ug/l	1.12E-05 lbs/day	
1,2-Dichloroethane	1.57E+02 ug/l	1.44E+00 lbs/day	
1,1,1-Trichloroethane			
Hexachloroethane	1.41E+01 ug/i	1.30E-01 lbs/day	
1,1-Dichloroethane			
1,1,2-Trichloroethane	6.67E+01 ug/l	6.12E-01 lbs/day	
1,1,2,2-Tetrachloroethane	1.75E+01 ug/l	1.60E-01 lbs/day	
Chloroethane			
Bis(2-chloroethyl) ether	2.22E+00 ug/l	2.04E-02 lbs/day	
2-Chloroethyl vinyl ether			
2-Chloronaphthalene	6.83E+03 ug/l	6.26E+01 lbs/day	
2,4,6-Trichlorophenol	1.03E+01 ug/l	9.47E-02 lbs/day	
p-Chloro-m-cresol			
Chloroform (HM)	7.46E+02 ug/l	6.84E+00 lbs/day	
2-Chlorophenol	6.35E+02 ug/l	5.82E+00 lbs/day	
1,2-Dichlorobenzene	2,70E+04 ug/l	2.48E+02 lbs/day	
1,3-Dichlorobenzene	4.13E+03 ug/l	3.79E+01 lbs/day	

1,4-Dichlorobenzene	4.13E+03 ug/l	3.79E+01 lbs/day
3,3'-Dichlorobenzidine	1.22E-01 ug/l	1.12E-03 lbs/day
1,1-Dichloroethylene	5.08E+00 ug/l	4.66E-02 lbs/day
1,2-trans-Dichloroethylene1		
2,4-Dichlorophenol	1.25E+03 ug/l	1.15E+01 lbs/day
1,2-Dichloropropane	6.19E+01 ug/l	5.68E-01 lbs/day
1,3-Dichloropropylene	2.70E+03 ug/l	2.48E+01 lbs/day
2,4-Dimethylphenol	3.65E+03 ug/l	3.35E+01 lbs/day
2,4-Dinitrotoluene	1.44E+01 ug/l	1.33E-01 lbs/day
2,6-Dinitrotoluene		
1,2-Diphenylhydrazine	8.57E-01 ug/l	7.86E-03 lbs/day
Ethylbenzene	4.60E+04 ug/l	4.22E+02 lbs/day
Fluoranthene	5.87E+02 ug/l	5.39E+00 lbs/day
4-Chlorophenyl phenyl ether		
4-Bromophenyl phenyl ether		
Bis(2-chloroisopropyl) ether	2.70E+05 ug/l	2.48E+03 lbs/day
Bis(2-chloroethoxy) methane		
Methylene chloride (HM)	2.54E+03 ug/l	2.33E+01 lbs/day
Methyl chloride (HM)		
Methyl bromide (HM)		
Bromoform (HM)	5.72E+02 ug/l	5.24E+00 lbs/day
Dichlorobromomethane(HM)	3.49E+01 ug/l	3.20E-01 lbs/day
Chlorodibromomethane (HM)	5.40E+01 ug/l	4.95E-01 lbs/day
Hexachlorocyclopentadiene	2.70E+04 ug/l	2.48E+02 lbs/day
Isophorone	9.53E+02 ug/l	8.74E+00 lbs/day
Naphthalene	0.00= 00 "	#
Nitrobenzene	3.02E+03 ug/l	2.77E+01 lbs/day
2-Nitrophenol		
4-Nitrophenol	0.005.04 //	0.045.00 /
2,4-Dinitrophenol	2.22E+04 ug/l	2.04E+02 lbs/day
4,6-Dinitro-o-cresol	1.21E+03 ug/l	1.11E+01 lbs/day
N-Nitrosodimethylamine	1.29E+01 ug/l	1.18E-01 lbs/day
N-Nitrosodiphenylamine	2.54E+01 ug/l	2.33E-01 lbs/day
N-Nitrosodi-n-propylamine	2.22E+00 ug/l	2.04E-02 lbs/day
Pentachlorophenol	1.30E+01 ug/l	1.19E-01 lbs/day
Phenol Rig(2) othylboyyd) phtholata	7.30E+06 ug/l	6.70E+04 lbs/day
Bis(2-ethylhexyl)phthalate	9.37E+00 ug/l 8.26E+03 ug/l	8.59E-02 lbs/day
Butyl benzyl phthalate Di-n-butyl phthalate	<u> </u>	7.57E+01 lbs/day
Di-n-octyl phthalate	1.91E+04 ug/l	1.75E+02 lbs/day
Diethyl phthalate	1.91E+05 ug/l	1.75E+02 lba/day
Dimethyl phthlate	4.60E+06 ug/l	1.75E+03 lbs/day
Benzo(a)anthracene (PAH)	•	4.22E+04 lbs/day
Benzo(a)pyrene (PAH)	4.92E-02 ug/l 4.92E-02 ug/l	4.51E-04 lbs/day
Benzo(b)fluoranthene (PAH)	4.92E-02 ug/l 4.92E-02 ug/l	4.51E-04 lbs/day
Benzo(k)fluoranthene (PAH)	4.92E-02 ug/l	4.51E-04 lbs/day
Chrysene (PAH)	4.92E-02 ug/l	4.51E-04 lbs/day
Acenaphthylene (PAH)	4.82L-02 ug/1	4.51E-04 lbs/day
Anthracene (PAH)		
Dibenzo(a,h)anthracene (PAH)	4.92E-02 ug/l	4.51E-04 lbs/day
Indeno(1,2,3-cd)pyrene (PAH)	4.92E-02 ug/l	4.51E-04 lbs/day
	02 09/1	on iborday

Pyrene (PAH)	1 75E±04 ug/l	1.60E+02.lbs/day
Tetrachloroethylene	1.75E+04 ug/l 1.41E+01 ug/l	1.60E+02 lbs/day 1.30E-01 lbs/day
Toluene	3.18E+05 ug/l	2.91E+03 lbs/day
Trichloroethylene	1.29E+02 ug/l	1.18E+00 lbs/day
Vinyl chloride	8.34E+02 ug/l	7.65E+00 lbs/day
viriyi cirionde	0.34L 102 ug/l	7.00L+00 lbs/day
Pesticides		
Aldrin	2.22E-04 ug/l	2.04E-06 lbs/day
Dieldrin	2.22E-04 ug/l	2.04E-06 lbs/day
Chlordane	9.37E-04 ug/l	8.59E-06 lbs/day
4,4'-DDT	9.37E-04 ug/l	8.59E-06 lbs/day
4,4'-DDE	9.37E-04 ug/l	8.59E-06 lbs/day
4,4'-DDD	1.33E-03 ug/l	1.22E-05 lbs/day
alpha-Endosulfan	3.18E+00 ug/l	2.91E-02 lbs/day
beta-Endosulfan	3.18E+00 ug/l	2.91E-02 lbs/day
Endosulfan sulfate	3.18E+00 ug/l	2.91E-02 lbs/day
Endrin	1.29E+00 ug/l	1.18E-02 lbs/day
Endrin aldehyde	1.29E+00 ug/l	1.18E-02 lbs/day
Heptachlor	3.33E-04 ug/l	3.06E-06 lbs/day
Heptachlor epoxide		,
PCB's		
PCB 1242 (Arochlor 1242)	7.14E-05 ug/l	6.55E-07 lbs/day
PCB-1254 (Arochlor 1254)	7.14E-05 ug/l	6.55E-07 lbs/day
PCB-1221 (Arochlor 1221)	7.14E-05 ug/l	6.55E-07 lbs/day
PCB-1232 (Arochlor 1232)	7.14E-05 ug/l	6.55E-07 lbs/day
PCB-1248 (Arochlor 1248)	7.14E-05 ug/l	6.55E-07 lbs/day
PCB-1260 (Arochlor 1260)	7.14E-05 ug/l	6.55E-07 lbs/day
PCB-1016 (Arochlor 1016)	7.14E-05 ug/l	6.55E-07 lbs/day
Pesticide		
Toxaphene	1.19E-03 ug/l	1.09E-05 lbs/day
Toxaphene	1.19L-03 ug/i	1.09E-05 lb5/day
Metals		
Antimony	ug/l	lbs/day
Arsenic	ug/l	lbs/day
Asbestos	ug/l	lbs/day
Beryllium		
Cadmium		
Chromium (III)		
Chromium (VI)		
Copper	ug/l	lbs/day
Cyanide	ug/l	lbs/day
Lead	J	
Mercury	ug/l	lbs/day
Nickel	ug/l	lbs/day
Selenium	U	
Silver		
Thallium	ug/l	lbs/day
Zinc	-	•

Dioxin

Dioxin (2,3,7,8-TCDD)

2.22E-08 ug/l

2.04E-10 lbs/day

Metals Effluent Limitations for Protection of All Beneficial Uses Based upon Water Quality Standards and Toxics Rule

		Class 3	Acute Toxics				Class 3
2	Class 4 Acute	Acute Aquatic	Drinking Water	Acute Toxics	1C Acute Health	Acute Most	Chronic Aquatic
	Agricultural ug/l	Wildlife ug/l	Source ug/l	Wildlife ug/l	Criteria ug/l	Stringent ug/l	Wildlife ug/l
Aluminum	~g	968.9	ug,.	wg/.	ugn	968.9	N/A
Antimony				6826.9		6826.9	
Arsenic	158.8	439.0			0.0	158.8	299.8
Barium						0.0	
Beryllium						0.0	
Cadmium	15.8	8.7			0.0	8.7	1.0
Chromium (III)		5883.5			0.0	5883.5	344.5
Chromium (VI)	158.2	20.4			0.0	20.41	16.88
Copper	316.8	52.1				52.1	38.1
Cyanide		28.5	349282.5			28.5	8.3
Iron	9,	1293.8				1293.8	
Lead	158.6	444.9			0.0	158.6	21.2
Mercury		3.11		0.24	0.0	0.24	0.019
Nickel		1577.7		7303.2		1577.7	213.9
Selenium	79.1	25.7			0.0	25.7	7.0
Silver		34.1	0.		0.0	34.1	
Thallium				10.0		10.0	
Zinc		400.7				400.7	489.3
Boron	1190.6					1190.6	

Summary Effluent Limitations for Metals [Wasteload Allocation, TMDL]

[If Acute is more stringent than Chronic, then the Chronic takes on the Acute value.]

	WLA Acute	WLA Chronic	
	ug/l	ug/l	
Aluminum	968.9	N/A	
Antimony	6826.88		
Arsenic	158.8	299.8	Acute Controls
Asbestos	0.00E+00		
Barium			
Beryllium			
Cadmium	8.7	1.0	
Chromium (III)	5883.5	345	
Chromium (VI)	20.4	16.9	
Copper	52.1	38.1	

Cyanide	28.5	8.3	
Iron	1293.8		
Lead	158.6	21.2	
Mercury	0.238	0.019	
Nickel	1577.7	214	
Selenium	25.7	7.0	
Silver	34.1	N/A	
Thallium	10.0		
Zinc	400.7	489.3	Acute Controls
Boron	1190.64		'

Other Effluent Limitations are based upon R317-1.

E. coli

126.0 organisms per 100 ml

X. Antidegradation Considerations

The Utah Antidegradation Policy allows for degradation of existing quality where it is determined that such lowering of water quality is necessary to accommodate important economic or social development in the area in which the waters are protected [R317-2-3]. It has been determined that certain chemical parameters introduced by this discharge will cause an increase of the concentration of said parameters in the receiving waters. Under no conditions will the increase in concentration be allowed to interfere with existing instream water uses.

The antidegradation rules and procedures allow for modification of effluent limits less than those based strictly upon mass balance equations utilizing 100% of the assimilative capacity of the receiving water. Additional factors include considerations for "Blue-ribbon" fisheries, special recreational areas, threatened and endangered species, and drinking water sources.

An Antidegradation Level I Review was conducted on this discharge and its effect on the receiving water. Based upon that review, it has been determined that an Antidegradation Level II Review is not required. Basic renewal, no increase in effluent flow or concentration.

XI. Colorado River Salinity Forum Considerations

Discharges in the Colorado River Basin are required to have their discharge at a TDS loading of less than 1.00 tons/day unless certain exemptions apply. Refer to the Forum's Guidelines for additional information allowing for an exceedence of this value.

XII. Summary Comments

The mathematical modeling and best professional judgement indicate that violations of receiving water beneficial uses with their associated water quality standards, including important downstream segments, will not occur for the evaluated parameters of concern as discussed above if the effluent limitations indicated above are met.

XIII. Notice of UPDES Requirement

This Addendum to the Statement of Basis does not authorize any entity or party to discharge to the waters of the State of Utah. That authority is granted through a UPDES permit issued by the Utah Division of Water Quality. The numbers presented here may be changed as a function of other factors. Dischargers are strongly urged to contact the Permits Section for further information. Permit writers may utilize other information to adjust these limits and/or to determine other limits based upon best available technology and other considerations provided that the values in this wasteload analysis [TMDL] are not compromised. See special provisions in Utah Water Quality Standards for adjustments in the Total Dissolved Solids values based upon background concentration.

XIV. TMDL Requirements

Moroni WWTP discharges to a segment of the San Pitch River that is 303(d) listed for total dissolved solids (TDS). A TDS TMDL was completed for the San Pitch River on November 18, 2003. The TMDL allocates a load limit of 1,177 tons TDS during the critical season (March 1 - September 30), or 2,009 tons per year which is equivalent to the WWTP's design capacity of 1.1 million gallons per day multiplied by the 1,200 mg/L water quality standard.

Antidegredation Review

An antidegradation review (ADR) was conducted to determine whether the proposed activity complies with the applicable antidegradation requirements for receiving waters that may be affected. The Level I ADR evaluated the criteria of R317-2-3.5(b) and determined that the proposed discharge will not require a Level II Antidegradation Review. The Proposed permit is a simple renewal. No increase in effluent flow or concentration.